# **PKCS #11: Cryptographic Token Interface Standard**

An RSA Laboratories Technical Note Version 2.01 December 22, 1997

RSA Laboratories 100 Marine Parkway, Suite 500 Redwood City, CA 94065 USA (650) 595-7703 fax: (650) 595-4126

email: rsa-labs at rsa.com

Copyright © 1994-8 RSA Laboratories, a division of RSA Data Security, Inc., a Security Dynamics company. License to copy this document is granted provided that it is identified as "RSA Data Security, Inc. Public-Key Cryptography Standards (PKCS)" in all material mentioning or referencing this document. RSA, RC2, RC4, RC5, MD2, and MD5 are registered trademarks of RSA Data Security, Inc. The RSA public-key cryptosystem is protected by U.S. Patent #4,405,829. RSA Data Security, Inc., has patent pending on the RC5 cipher. CAST, CAST3, CAST5, and CAST128 are registered trademarks of Entrust Technologies. OS/2 and CDMF (Commercial Data Masking Facility) are registered trademarks of International Business Machines Corporation. LYNKS is a registered trademark of SPYRUS Corporation. IDEA is a registered trademark of Ascom Systec. Windows, Windows 3.1, Windows 95, Windows NT, and Developer Studio are registered trademarks of Microsoft Corporation. UNIX is a registered trademark of UNIX System Laboratories. FORTEZZA is a registered trademark of the National Security Agency.

#### Foreword

As cryptography begins to see wide application and acceptance, one thing is increasingly clear: if it is going to be as effective as the underlying technology allows it to be, there must be interoperable standards. Even though vendors may agree on the basic cryptographic techniques, compatibility between implementations is by no means guaranteed. Interoperability requires strict adherence to agreed-upon standards.

Towards that goal, RSA Laboratories has developed, in cooperation with representatives of industry, academia and government, a family of standards called Public-Key Cryptography Standards, or PKCS for short.

PKCS is offered by RSA Laboratories to developers of computer systems employing public-key and related technology. It is RSA Laboratories' intention to improve and refine the standards in conjunction with computer system developers, with the goal of producing standards that most if not all developers adopt.

The role of RSA Laboratories in the standards-making process is four-fold:

- 1. Publish carefully written documents describing the standards.
- 2. Solicit opinions and advice from developers and users on useful or necessary changes and extensions.
- 3. Publish revised standards when appropriate.
- 4. Provide implementation guides and/or reference implementations.

During the process of PKCS development, RSA Laboratories retains final authority on each document, though input from reviewers is clearly influential. However, RSA Laboratories' goal is to accelerate the development of formal standards, not to compete with such work. Thus, when a PKCS document is accepted as a base document for a formal standard, RSA Laboratories relinquishes its "ownership" of the document, giving way to the open standards development process. RSA Laboratories may continue to develop related documents, of course, under the terms described above.

The PKCS family currently includes the following documents:

- PKCS #1: RSA Encryption Standard. Version 1.5, November 1993.
- PKCS #3: Diffie-Hellman Key-Agreement Standard. Version 1.4, November 1993.
- PKCS #5: Password-Based Encryption Standard. Version 1.5, November 1993.
- PKCS #6: Extended-Certificate Syntax Standard. Version 1.5, November 1993.
- PKCS #7: Cryptographic Message Syntax Standard. Version 1.5, November 1993.
- PKCS #8: Private-Key Information Syntax Standard. Version 1.2, November 1993.

PKCS #9: Selected Attribute Types. Version 1.1, November 1993.

PKCS #10: Certification Request Syntax Standard. Version 1.0, November 1993.

PKCS #11: Cryptographic Token Interface Standard. Version 1.0, April 1995.

PKCS #12: Personal Information Exchange Syntax Standard. Version 1.0 is under construction.

PKCS documents and information are available online from RSADSI's web server. To get them, go to RSADSI's homepage (http://www.rsa.com); then go to RSA Laboratories; then go to the PKCS page. There is an electronic mailing list, "pkcs-tng", at rsa.com, for discussion of issues relevant to the "next generation" of the PKCS standards. To subscribe to this list, send e-mail to majordomo at rsa.com with the line "subscribe pkcs-tng" in the message body. To unsubscribe, send e-mail to majordomo at rsa.com with the line "unsubscribe pkcs-tng" in the message body.

There is also an electronic mailing list, "cryptoki", at rsa.com, specifically for discussion and development of PKCS #11. To subscribe to this list, send e-mail to majordomo at rsa.com with the line "subscribe cryptoki" in the message body. To unsubscribe, send e-mail to majordomo at rsa.com with the line "unsubscribe cryptoki" in the message body.

Comments on the PKCS documents, requests to register extensions to the standards, and suggestions for additional standards are welcomed. Address correspondence to:

PKCS Editor RSA Laboratories 100 Marine Parkway, Suite 500 Redwood City, CA 94065 (650)595-7703 fax: (650)595-4126 email: pkcs-editor at rsa.com.

It would be difficult to enumerate all the people and organizations who helped to produce Version 2.01 of PKCS #11. RSA Laboratories is grateful to each and every one of them. Especial thanks go to Bruno Couillard of Chrysalis-ITS and John Centafont of NSA for the many hours they spent writing up parts of this document.

For Version 1.0, PKCS #11's document editor was Aram Pérez of International Computer Services, under contract to RSA Laboratories; the project coordinator was Burt Kaliski of RSA Laboratories. For Version 2.01, Ray Sidney served as document editor and project coordinator.

# **Table of Contents**

1.	SCOPE	1
2.	REFERENCES	2
3.	DEFINITIONS	5
4.	SYMBOLS AND ABBREVIATIONS	8
5.	GENERAL OVERVIEW	
5.1.	Design goals	
5.1.	GENERAL MODEL	
5.2. 5.3.	LOGICAL VIEW OF A TOKEN	
5.3. 5.4.	USERS	
5.4.	APPLICATIONS AND THEIR USE OF CRYPTOKI	
	5.1. Applications and processes	
	5.2. Applications and threads	
5.6.	SESSIONS	
	6.1. Read-only session states	
	6.2. Read/write session states	
	6.3. Permitted object accesses by sessions	
	6.4. Session events	
	6.5. Session handles and object handles	
	6.6. Capabilities of sessions	
	6.7. Example of use of sessions	
5.7.	Function overview	
6.	SECURITY CONSIDERATIONS	
7.	PLATFORM- AND COMPILER-DEPENDENT DIRECTIVES FOR C OR	C++28
7.1.	Structure packing	
7.2.	Pointer-related macros	
	CK_PTR	
	CK_DEFINE_FUNCTION	
	CK_DECLARE_FUNCTION	
	CK DECLARE FUNCTION POINTER	
	CK_CALLBACK_FUNCTION	
	NULL PTR	
7.3.	SAMPLE PLATFORM- AND COMPILER-DEPENDENT CODE	
	3.1. Win32	
	3.2. Win16	
	3.3. Generic UNIX	
	GENERAL DATA TYPES	
8.1.	GENERAL INFORMATION	
	CK_VERSION; CK_VERSION_PTR	
	CK INFO: CK INFO PTR	32

	CK_NOTIFICATION	33
8.2.	SLOT AND TOKEN TYPES	33
	CK SLOT ID; CK SLOT ID PTR	34
	CK_SLOT_INFO; CK_SLOT_INFO_PTR	
	CK_TOKEN_INFO; CK_TOKEN_INFO_PTR	
8.3.	SESSION TYPES	
	CK_SESSION_HANDLE; CK_SESSION_HANDLE_PTR	
	CK_USER_TYPE	
	CK STATE	
	CK_SESSION_INFO; CK_SESSION_INFO_PTR	
8.4.	OBJECT TYPES	
···	CK_OBJECT_HANDLE; CK_OBJECT_HANDLE_PTR	
	CK_OBJECT_CLASS; CK_OBJECT_CLASS_PTR	
	CK_KEY_TYPE	
	CK_KET_TIFE	
	CK_CERTIFICATE_TYPECK ATTRIBUTE TYPE	
	<del>-</del>	
	CK_ATTRIBUTE; CK_ATTRIBUTE_PTR	
0.5	CK_DATE	
8.5.	DATA TYPES FOR MECHANISMS	
	CK_MECHANISM_TYPE; CK_MECHANISM_TYPE_PTR	
••	CK_MECHANISM; CK_MECHANISM_PTR	
••	CK_MECHANISM_INFO; CK_MECHANISM_INFO_PTR	
8.6.	FUNCTION TYPES	
••	CK_RV	
••	CK_NOTIFY	
••	CK_C_XXX	
••	CK_FUNCTION_LIST; CK_FUNCTION_LIST_PTR; CK_FUNCTION_LIST_PTR_PTR	
8.7.	LOCKING-RELATED TYPES	
	CV CDEATER WITH	
	CK_CREATEMUTEX	53
	CK_CREATEMUTEX CK_DESTROYMUTEX	
		53
 	CK_DESTROYMUTEX	53 53
  	CK_DESTROYMUTEXCK_LOCKMUTEX and CK_UNLOCKMUTEXCK_C_INITIALIZE_ARGS; CK_C_INITIALIZE_ARGS_PTR	53 53 54
  9. OB	CK_DESTROYMUTEX CK_LOCKMUTEX and CK_UNLOCKMUTEX CK_C_INITIALIZE_ARGS; CK_C_INITIALIZE_ARGS_PTR JECTS	53 53 54
9.1.	CK_DESTROYMUTEX  CK_LOCKMUTEX and CK_UNLOCKMUTEX  CK_C_INITIALIZE_ARGS; CK_C_INITIALIZE_ARGS_PTR  JECTS  CREATING, MODIFYING, AND COPYING OBJECTS	53 53 54 <b>56</b> 57
9.1. 9.1.1.	CK_DESTROYMUTEX  CK_LOCKMUTEX and CK_UNLOCKMUTEX  CK_C_INITIALIZE_ARGS; CK_C_INITIALIZE_ARGS_PTR  JECTS  CREATING, MODIFYING, AND COPYING OBJECTS  Creating objects	53 53 54 <b>56</b> 57
9.1. 9.1.1. 9.1.2.	CK_DESTROYMUTEX  CK_LOCKMUTEX and CK_UNLOCKMUTEX  CK_C_INITIALIZE_ARGS; CK_C_INITIALIZE_ARGS_PTR  JECTS  CREATING, MODIFYING, AND COPYING OBJECTS  Creating objects  Modifying objects	53 54 56 57 57
9.1. 9.1.1. 9.1.2. 9.1.3.	CK_DESTROYMUTEX  CK_LOCKMUTEX and CK_UNLOCKMUTEX  CK_C_INITIALIZE_ARGS; CK_C_INITIALIZE_ARGS_PTR  JECTS  CREATING, MODIFYING, AND COPYING OBJECTS  Creating objects  Modifying objects  Copying objects	53 54 <b>56</b> 57 57 59
9.1. 9.1.1. 9.1.2. 9.1.3. 9.2.	CK_DESTROYMUTEX  CK_LOCKMUTEX and CK_UNLOCKMUTEX  CK_C_INITIALIZE_ARGS; CK_C_INITIALIZE_ARGS_PTR  JECTS  CREATING, MODIFYING, AND COPYING OBJECTS  Creating objects  Modifying objects  Copying objects  COMMON ATTRIBUTES.	53 54 <b>56</b> 57 57 59 59
9.1. 9.1.1. 9.1.2. 9.1.3.	CK_DESTROYMUTEX  CK_LOCKMUTEX and CK_UNLOCKMUTEX  CK_C_INITIALIZE_ARGS; CK_C_INITIALIZE_ARGS_PTR  JECTS  CREATING, MODIFYING, AND COPYING OBJECTS  Creating objects  Modifying objects  Copying objects  COMMON ATTRIBUTES  DATA OBJECTS	53 54 56 57 59 59 59
9.1. 9.1.1. 9.1.2. 9.1.3. 9.2. 9.3. 9.4.	CK_DESTROYMUTEX  CK_LOCKMUTEX and CK_UNLOCKMUTEX  CK_C_INITIALIZE_ARGS; CK_C_INITIALIZE_ARGS_PTR  JECTS  CREATING, MODIFYING, AND COPYING OBJECTS  Creating objects  Modifying objects  Common attributes  Data objects  Certificate objects  Certificate objects	53 54 56 57 59 59 59
9.1. 9.1.1. 9.1.2. 9.1.3. 9.2. 9.3. 9.4. 9.4.1.	CK_DESTROYMUTEX  CK_LOCKMUTEX and CK_UNLOCKMUTEX  CK_C_INITIALIZE_ARGS; CK_C_INITIALIZE_ARGS_PTR  JECTS  CREATING, MODIFYING, AND COPYING OBJECTS  Creating objects  Modifying objects  Copying objects  COMMON ATTRIBUTES  DATA OBJECTS  CERTIFICATE OBJECTS  X.509 certificate objects	53 54 56 57 59 59 59 60
9.1. 9.1.1. 9.1.2. 9.1.3. 9.2. 9.3. 9.4. 9.4.1. 9.5.	CK_DESTROYMUTEX  CK_LOCKMUTEX and CK_UNLOCKMUTEX  CK_C_INITIALIZE_ARGS; CK_C_INITIALIZE_ARGS_PTR  JECTS  CREATING, MODIFYING, AND COPYING OBJECTS  Creating objects  Modifying objects  Copying objects  COMMON ATTRIBUTES  DATA OBJECTS  CERTIFICATE OBJECTS  X.509 certificate objects  KEY OBJECTS	53 54 56 57 59 59 60 61 63
9.1. 9.1.1. 9.1.2. 9.1.3. 9.2. 9.3. 9.4. 9.4.1. 9.5. 9.6.	CK_DESTROYMUTEX  CK_LOCKMUTEX and CK_UNLOCKMUTEX  CK_C_INITIALIZE_ARGS; CK_C_INITIALIZE_ARGS_PTR  JECTS  CREATING, MODIFYING, AND COPYING OBJECTS  Creating objects  Modifying objects  Copying objects  Common attributes  Data objects  Certificate objects  X.509 certificate objects  Key objects  Public key objects	53 54 56 57 59 59 60 61 63 63
9.1. 9.1.1. 9.1.2. 9.1.3. 9.2. 9.3. 9.4. 9.4.1. 9.5. 9.6. 9.6.1.	CK_DESTROYMUTEX  CK_LOCKMUTEX and CK_UNLOCKMUTEX  CK_C_INITIALIZE_ARGS; CK_C_INITIALIZE_ARGS_PTR  JECTS  CREATING, MODIFYING, AND COPYING OBJECTS  Creating objects  Modifying objects  Copying objects  COMMON ATTRIBUTES  DATA OBJECTS  CERTIFICATE OBJECTS  X.509 certificate objects  KEY OBJECTS  PUBLIC KEY OBJECTS  RSA public key objects	53 54 56 57 59 59 60 61 63 65
9.1. 9.1.1. 9.1.2. 9.1.3. 9.2. 9.3. 9.4. 9.4.1. 9.5. 9.6.1. 9.6.2.	CK_DESTROYMUTEX  CK_LOCKMUTEX and CK_UNLOCKMUTEX  CK_C_INITIALIZE_ARGS; CK_C_INITIALIZE_ARGS_PTR  JECTS  CREATING, MODIFYING, AND COPYING OBJECTS  Creating objects  Modifying objects  Copying objects  Common attributes  Data objects  Certificate objects  X.509 certificate objects  Key objects  RSA public key objects  DSA public key objects  DSA public key objects	53 54 56 57 59 59 61 63 65 65
9.1. 9.1.1. 9.1.2. 9.1.3. 9.2. 9.3. 9.4. 9.4.1. 9.5. 9.6.1. 9.6.2. 9.6.3.	CK_DESTROYMUTEX  CK_LOCKMUTEX and CK_UNLOCKMUTEX  CK_C_INITIALIZE_ARGS; CK_C_INITIALIZE_ARGS_PTR  JECTS  CREATING, MODIFYING, AND COPYING OBJECTS  Creating objects  Modifying objects  Copying objects  Copying objects  COMMON ATTRIBUTES  DATA OBJECTS  X.509 certificate objects  KEY OBJECTS  PUBLIC KEY OBJECTS  RSA public key objects  DSA public key objects  ECDSA public key objects  ECDSA public key objects	53 54 56 57 59 59 60 61 65 65 66
9.1. 9.1.1. 9.1.2. 9.1.3. 9.2. 9.3. 9.4. 9.4.1. 9.5. 9.6.1. 9.6.2. 9.6.3. 9.6.4.	CK_DESTROYMUTEX  CK_LOCKMUTEX and CK_UNLOCKMUTEX  CK_C_INITIALIZE_ARGS; CK_C_INITIALIZE_ARGS_PTR  JECTS  CREATING, MODIFYING, AND COPYING OBJECTS  Creating objects  Modifying objects  Copying objects  COMMON ATTRIBUTES  DATA OBJECTS  CERTIFICATE OBJECTS  X.509 certificate objects  KEY OBJECTS  PUBLIC KEY OBJECTS  RSA public key objects  DSA public key objects  ECDSA public key objects  ECDSA public key objects  ECDSA public key objects  Diffie-Hellman public key objects	53 54 56 57 59 59 60 61 63 65 66 66
9.1. 9.1.1. 9.1.2. 9.1.3. 9.2. 9.3. 9.4. 9.4.1. 9.5. 9.6.1. 9.6.2. 9.6.3. 9.6.4. 9.6.5.	CK_DESTROYMUTEX  CK_LOCKMUTEX and CK_UNLOCKMUTEX  CK_C_INITIALIZE_ARGS; CK_C_INITIALIZE_ARGS_PTR  JECTS  CREATING, MODIFYING, AND COPYING OBJECTS  Creating objects  Modifying objects  Copying objects  Copying objects  COMMON ATTRIBUTES  DATA OBJECTS  CERTIFICATE OBJECTS  X.509 certificate objects  KEY OBJECTS  RSA public key objects  DSA public key objects  DSA public key objects  ECDSA public key objects  Diffie-Hellman public key objects  KEA public key objects  KEA public key objects	53 53 54 56 57 59 59 61 61 65 65 66 66 66 66 68
9.1. 9.1.1. 9.1.2. 9.1.3. 9.2. 9.3. 9.4. 9.4.1. 9.5. 9.6.1. 9.6.2. 9.6.3. 9.6.4.	CK_DESTROYMUTEX  CK_LOCKMUTEX and CK_UNLOCKMUTEX  CK_C_INITIALIZE_ARGS; CK_C_INITIALIZE_ARGS_PTR  JECTS  CREATING, MODIFYING, AND COPYING OBJECTS  Creating objects  Modifying objects  Copying objects  COMMON ATTRIBUTES  DATA OBJECTS  CERTIFICATE OBJECTS  X.509 certificate objects  KEY OBJECTS  PUBLIC KEY OBJECTS  RSA public key objects  DSA public key objects  ECDSA public key objects  ECDSA public key objects  ECDSA public key objects  Diffie-Hellman public key objects	53 54 56 57 59 59 61 63 65 66 67 68 68 68

9.7.2.	DSA private key objects	71
9.7.3.	ECDSA private key objects	72
9.7.4.	Diffie-Hellman private key objects	73
9.7.5.	KEA private key objects	74
9.8.	SECRET KEY OBJECTS	75
9.8.1.	Generic secret key objects	75
9.8.2.	RC2 secret key objects	76
9.8.3.	RC4 secret key objects	77
9.8.4.	RC5 secret key objects	77
9.8.5.	DES secret key objects	78
9.8.6.	DES2 secret key objects	78
9.8.7.	DES3 secret key objects	79
9.8.8.	CAST secret key objects	80
9.8.9.	CAST3 secret key objects	
9.8.10.	CAST128 (CAST5) secret key objects	81
9.8.11.	IDEA secret key objects	81
9.8.12.	CDMF secret key objects	82
9.8.13.	SKIPJACK secret key objects	82
9.8.14.	BATON secret key objects	
9.8.15.	JUNIPER secret key objects	84
10. FU	JNCTIONS	86
10.1.	FUNCTION RETURN VALUES	
10.1.1.	Universal Cryptoki function return values	
10.1.2.	Cryptoki function return values for functions that use a session handle	
10.1.3.	Cryptoki function return values for functions that use a token	
10.1.4.	Special return value for application-supplied callbacks	
10.1.5.	Special return values for mutex-handling functions	
10.1.6.	All other Cryptoki function return values	
10.1.7.	More on relative priorities of Cryptoki errors	
10.1.8.	Error code gotchas	
10.2.	CONVENTIONS FOR FUNCTIONS RETURNING OUTPUT IN A VARIABLE-LENGTH BUFFER	
10.3.	DISCLAIMER CONCERNING SAMPLE CODE	
10.4.	GENERAL-PURPOSE FUNCTIONS	
	C_Initialize	
••	C_Finalize	
	C_GetInfo	
	C_GetFunctionList	
10.5.	SLOT AND TOKEN MANAGEMENT FUNCTIONS	
••	C_GetSlotList	100
••	C_GetSlotInfo	102
	C_GetTokenInfo	102
••	C_WaitForSlotEvent	103
••	C_GetMechanismList	104
••	C_GetMechanismInfo	105
	, C_InitToken	
	C InitPIN	
	C_SetPIN	
10.6.	Session management functions	
	C_OpenSession	
	C CloseSession	

••	C_CloseAllSessions	111
	C_GetSessionInfo	111
••	C_GetOperationState	112
••	C_SetOperationState	113
	C_Login	
	_	
10.7.	OBJECT MANAGEMENT FUNCTIONS	
	C_CreateObject	
	C_CopyObject	
••	C_DestroyObject	
••	C_GetObjectSize	
	C_GetAttributeValue	
	C_SetAttributeValue	
	 C_FindObjectsInit	
••	C_FindObjectsFinal	
10.8.	ENCRYPTION FUNCTIONS	
	C_EncryptInit	
••	C_Encrypt	
••	C_EncryptUpdate	
	C_EncryptFinal	
10.9.	DECRYPTION FUNCTIONS	
••	C_DecryptInit	
	C_Decrypt	
	C_DecryptUpdate	
	C_DecryptFinal	
10.10.	Message digesting functions	
	C_DigestInit	
	C_Digest	
	C_DigestUpdate	
	C_DigestKey	
	C_DigestFinal	
10.11.	SIGNING AND MACING FUNCTIONS	
	C_SignInit	
	C_Sign	
	C_SignUpdate	
	C_SignFinal	
	C_SignRecoverInit	
	C_SignRecover	
10.12.	FUNCTIONS FOR VERIFYING SIGNATURES AND MACS	
	C_VerifyInit	
	C_Verify	
	C_VerifyUpdate	
	C_VerifyFinal	
	C_VerifyRecoverInit	
••	C_VerifyRecover	
10.13.	Dual-function cryptographic functions	
	C_DigestEncryptUpdate	
	C_DecryptDigestUpdate	
	C_DetryptDigestapaate C_SionEncruntUndate	

••	C_DecryptVerifyUpdate	154
10.14.	KEY MANAGEMENT FUNCTIONS	
	C_GenerateKey	
••	C_GenerateKeyPair	
	C_WrapKey	
	C_UnwrapKey	
	C_DeriveKey	
10.15.	RANDOM NUMBER GENERATION FUNCTIONS	
	C_SeedRandom	
••	C_GenerateRandom	
10.16.	PARALLEL FUNCTION MANAGEMENT FUNCTIONS.	
	C GetFunctionStatus	
••	C_CancelFunction	
10.17.	CALLBACK FUNCTIONS	
10.17		
10.17		
44 3	•	
11. N	MECHANISMS	167
11.1.	RSA MECHANISMS	171
11.1.1	PKCS #1 RSA key pair generation	171
11.1.2		
11.1.3	3. ISO/IEC 9796 RSA	173
11.1.4		
11.1.5	8	
11.2.	DSA MECHANISMS	
11.2.1	$\mathcal{F}_{1} = 0$	
11.2.2	O Company of the Comp	
11.2.3		
11.2.4	1	
11.3.	ABOUT ECDSA	
11.4.	ECDSA MECHANISMS	
11.4.1 11.4.2	31 8	
11.4.2	O Company of the Comp	
11.4.5	DIFFIE-HELLMAN MECHANISMS	
11.5.1		
11.5.2	31 8	
11.6.	KEA MECHANISM PARAMETERS	
	CK KEA DERIVE PARAMS; CK KEA DERIVE PARAMS PTR	
11.7.	KEA MECHANISMS	
11.7.1		
11.7.2		
11.8.	GENERIC SECRET KEY MECHANISMS	
11.8.1		
11.9.	Wrapping/unwrapping private keys (RSA, Diffie-Hellman, and DSA)	
11.10.	ABOUT RC2	
11.11.	RC2 MECHANISM PARAMETERS	184
	CK_RC2_PARAMS; CK_RC2_PARAMS_PTR	184
	CK_RC2_CBC_PARAMS; CK_RC2_CBC_PARAMS_PTR	
	CK_RC2_MAC_GENERAL_PARAMS; CK_RC2_MAC_GENERAL_PARAMS_PTR	
11 12	RC2 MECHANICMS	185

11.12.1.	RC2 key generation	185
11.12.2.	RC2-ECB	186
11.12.3.	RC2-CBC	187
11.12.4.	RC2-CBC with PKCS padding	187
11.12.5.	General-length RC2-MAC	
11.12.6.	RC2-MAC	
11.13.	RC4 MECHANISMS	189
11.13.1.	RC4 key generation	
11.13.2.	RC4	
11.14.	ABOUT RC5	
11.15.	RC5 MECHANISM PARAMETERS	
С	K_RC5_PARAMS; CK_RC5_PARAMS_PTR	
	 K_RC5_CBC_PARAMS;	
	K_RC5_MAC_GENERAL_PARAMS;	
11.16.	RC5 MECHANISMSRC5 MECHANISMS	
11.16.1.	RC5 key generation	
11.16.1.	RC5-ECB	
11.16.2.	RC5-CBC	
11.16.3.	RC5-CBC with PKCS padding	
11.16.4. 11.16.5.	General-length RC5-MAC	
11.16.5. 11.16.6.	RC5-MAC	
11.10.0.		
	GENERAL BLOCK CIPHER MECHANISM PARAMETERS	
	K_MAC_GENERAL_PARAMS; CK_MAC_GENERAL_PARAMS_PTR	
11.18.	GENERAL BLOCK CIPHER MECHANISMS	
11.18.1.	General block cipher key generation	
11.18.2.	General block cipher ECB	
11.18.3.	General block cipher CBC	
11.18.4.	General block cipher CBC with PKCS padding	
11.18.5.	General-length general block cipher MAC	
11.18.6.	General block cipher MAC	
11.19.	DOUBLE-LENGTH DES MECHANISMS	
11.19.1.	Double-length DES key generation	
11.20.	SKIPJACK MECHANISM PARAMETERS	199
C.	K_SKIPJACK_PRIVATE_WRAP_PARAMS;	
	PJACK_PRIVATE_WRAP_PARAMS_PTR	
" C	K_SKIPJACK_RELAYX_PARAMS; CK_SKIPJACK_RELAYX_PARAMS_PTR	200
11.21.	SKIPJACK MECHANISMS	201
11.21.1.	SKIPJACK key generation	201
11.21.2.	SKIPJACK-ECB64	202
11.21.3.	SKIPJACK-CBC64	202
11.21.4.	SKIPJACK-OFB64	202
11.21.5.	SKIPJACK-CFB64	203
11.21.6.	SKIPJACK-CFB32	203
11.21.7.	SKIPJACK-CFB16	203
11.21.8.	SKIPJACK-CFB8	204
11.21.9.	SKIPJACK-WRAP	
11.21.10.		
11.21.11.		
11.22.	BATON MECHANISMS	
11.22.1.	BATON key generation	
11.22.2.	BATON-ECB128	
11.22.3.	BATON-ECB96	

11.22.4.	BATON-CBC128	206
11.22.5.	BATON-COUNTER	
11.22.6.	BATON-SHUFFLE	
11.22.7.	BATON WRAP	
11.23.	JUNIPER MECHANISMS	
11.23.1.	JUNIPER key generation	
11.23.1.	JUNIPER-ECB128	
11.23.2.	JUNIPER-CBC128	
11.23.4.	JUNIPER-COUNTER	
11.23.4.	JUNIPER-SHUFFLE	
11.23.6.	JUNIPER WRAP	
11.23.0.	MD2 MECHANISMS	
11.24.	MD2MD2	
11.24.2.	General-length MD2-HMAC	
11.24.3.	MD2-HMAC	
11.24.4.	MD2 key derivation	
11.25.	MD5 MECHANISMS	
11.25.1.	MD5	
11.25.2.	General-length MD5-HMAC	
11.25.3.	MD5-HMAC	
11.25.4.	MD5 key derivation	
11.26.	SHA-1 MECHANISMS	
11.26.1.	SHA-1	
11.26.2.	General-length SHA-1-HMAC	
11.26.3.	SHA-1-HMAC	
11.26.4.	SHA-1 key derivation	
11.27.	FASTHASH MECHANISMS	214
11.27.1.	FASTHASH	214
11.28.	PASSWORD-BASED ENCRYPTION/AUTHENTICATION MECHANISM PARAMETERS	
	Password-based encryption/authentication mechanism parameters  "K_PBE_PARAMS; CK_PBE_PARAMS_PTR	215
	CK_PBE_PARAMS; CK_PBE_PARAMS_PTR  PKCS #5 AND PKCS #5-STYLE PASSWORD-BASED ENCRYPTION MECHANISMS	215 215 215
C	CK_PBE_PARAMS; CK_PBE_PARAMS_PTR  PKCS #5 AND PKCS #5-STYLE PASSWORD-BASED ENCRYPTION MECHANISMS	215 215 215
C	CK_PBE_PARAMS; CK_PBE_PARAMS_PTRPKCS #5 AND PKCS #5-STYLE PASSWORD-BASED ENCRYPTION MECHANISMS  MD2-PBE for DES-CBC	215 215 215
C 11.29. 11.29.1.	CK_PBE_PARAMS; CK_PBE_PARAMS_PTR PKCS #5 AND PKCS #5-STYLE PASSWORD-BASED ENCRYPTION MECHANISMS MD2-PBE for DES-CBC MD5-PBE for DES-CBC	215 215 216 216
C 11.29. 11.29.1. 11.29.2.	CK_PBE_PARAMS; CK_PBE_PARAMS_PTRPKCS #5 AND PKCS #5-STYLE PASSWORD-BASED ENCRYPTION MECHANISMS  MD2-PBE for DES-CBC	215215216216216
C 11.29. 11.29.1. 11.29.2. 11.29.3.	CK_PBE_PARAMS; CK_PBE_PARAMS_PTR  PKCS #5 AND PKCS #5-STYLE PASSWORD-BASED ENCRYPTION MECHANISMS  MD2-PBE for DES-CBC  MD5-PBE for CAST-CBC  MD5-PBE for CAST3-CBC	215 215 216 216 216 216
C 11.29. 11.29.1. 11.29.2. 11.29.3. 11.29.4.	PKCS #5 AND PKCS #5-STYLE PASSWORD-BASED ENCRYPTION MECHANISMS  MD2-PBE for DES-CBC  MD5-PBE for CAST-CBC  MD5-PBE for CAST3-CBC  MD5-PBE for CAST128-CBC (CAST5-CBC)	
C 11.29. 11.29.1. 11.29.2. 11.29.3. 11.29.4. 11.29.5.	PKCS #5 AND PKCS #5-STYLE PASSWORD-BASED ENCRYPTION MECHANISMS  MD2-PBE for DES-CBC	215 215 216 216 216 216 217
C 11.29. 11.29.1. 11.29.2. 11.29.3. 11.29.4. 11.29.5. 11.29.6.	PKCS #5 AND PKCS #5-STYLE PASSWORD-BASED ENCRYPTION MECHANISMS  MD2-PBE for DES-CBC	
C 11.29. 11.29.1. 11.29.2. 11.29.3. 11.29.4. 11.29.5. 11.29.6. 11.30.	PKCS #5 AND PKCS #5-STYLE PASSWORD-BASED ENCRYPTION MECHANISMS  MD2-PBE for DES-CBC	
C 11.29. 11.29.1. 11.29.2. 11.29.3. 11.29.4. 11.29.5. 11.29.6. 11.30. 11.30.1. 11.30.2.	PKCS #5 AND PKCS #5-STYLE PASSWORD-BASED ENCRYPTION MECHANISMS  MD2-PBE for DES-CBC	
C 11.29. 11.29.1. 11.29.2. 11.29.3. 11.29.4. 11.29.5. 11.30.6. 11.30.1. 11.30.2. 11.30.3.	PKCS #5 AND PKCS #5-STYLE PASSWORD-BASED ENCRYPTION MECHANISMS  MD2-PBE for DES-CBC	
C 11.29. 11.29.1. 11.29.2. 11.29.3. 11.29.4. 11.29.5. 11.30.6. 11.30.1. 11.30.2. 11.30.3. 11.30.4.	PKCS #5 AND PKCS #5-STYLE PASSWORD-BASED ENCRYPTION MECHANISMS  MD2-PBE for DES-CBC  MD5-PBE for CAST-CBC  MD5-PBE for CAST3-CBC  MD5-PBE for CAST128-CBC (CAST5-CBC)  SHA-1-PBE for CAST128-CBC (CAST5-CBC)  PKCS #12 PASSWORD-BASED ENCRYPTION / AUTHENTICATION MECHANISMS  SHA-1-PBE for 128-bit RC4  SHA-1-PBE for 3-key triple-DES-CBC  SHA-1-PBE for 2-key triple-DES-CBC	
C 11.29. 11.29.1. 11.29.2. 11.29.3. 11.29.4. 11.29.5. 11.30.6. 11.30.1. 11.30.2. 11.30.3. 11.30.4. 11.30.5.	PKCS #5 AND PKCS #5-STYLE PASSWORD-BASED ENCRYPTION MECHANISMS  MD2-PBE for DES-CBC  MD5-PBE for CAST-CBC  MD5-PBE for CAST3-CBC  MD5-PBE for CAST128-CBC (CAST5-CBC)  SHA-1-PBE for CAST128-CBC (CAST5-CBC)  PKCS #12 PASSWORD-BASED ENCRYPTION / AUTHENTICATION MECHANISMS  SHA-1-PBE for 128-bit RC4  SHA-1-PBE for 3-key triple-DES-CBC  SHA-1-PBE for 2-key triple-DES-CBC  SHA-1-PBE for 128-bit RC2-CBC	
C 11.29. 11.29.1. 11.29.2. 11.29.3. 11.29.4. 11.29.5. 11.30.6. 11.30.1. 11.30.1. 11.30.2. 11.30.3. 11.30.4. 11.30.5. 11.30.6.	PKCS #5 AND PKCS #5-STYLE PASSWORD-BASED ENCRYPTION MECHANISMS  MD2-PBE for DES-CBC	
C 11.29. 11.29.1. 11.29.2. 11.29.3. 11.29.4. 11.29.5. 11.30.6. 11.30.1. 11.30.2. 11.30.3. 11.30.4. 11.30.5. 11.30.6. 11.30.7.	PKCS #5 AND PKCS #5-STYLE PASSWORD-BASED ENCRYPTION MECHANISMS  MD2-PBE for DES-CBC  MD5-PBE for CAST-CBC  MD5-PBE for CAST3-CBC  MD5-PBE for CAST128-CBC (CAST5-CBC)  SHA-1-PBE for CAST128-CBC (CAST5-CBC)  PKCS #12 PASSWORD-BASED ENCRYPTION / AUTHENTICATION MECHANISMS  SHA-1-PBE for 128-bit RC4  SHA-1-PBE for 3-key triple-DES-CBC  SHA-1-PBE for 2-key triple-DES-CBC  SHA-1-PBE for 128-bit RC2-CBC  SHA-1-PBE for 40-bit RC2-CBC  SHA-1-PBE for 40-bit RC2-CBC  SHA-1-PBE for SHA-1-HMAC	
C 11.29. 11.29.1. 11.29.2. 11.29.3. 11.29.4. 11.29.5. 11.30. 11.30.1. 11.30.2. 11.30.3. 11.30.4. 11.30.5. 11.30.6. 11.30.7.	PKCS #5 AND PKCS #5-STYLE PASSWORD-BASED ENCRYPTION MECHANISMS  MD2-PBE for DES-CBC	
C 11.29. 11.29.1. 11.29.2. 11.29.3. 11.29.4. 11.29.5. 11.30.6. 11.30.1. 11.30.2. 11.30.3. 11.30.4. 11.30.5. 11.30.6. 11.30.7.	PKCS #5 AND PKCS #5-STYLE PASSWORD-BASED ENCRYPTION MECHANISMS  MD2-PBE for DES-CBC  MD5-PBE for CAST-CBC  MD5-PBE for CAST3-CBC  MD5-PBE for CAST128-CBC (CAST5-CBC)  SHA-1-PBE for CAST128-CBC (CAST5-CBC)  PKCS #12 PASSWORD-BASED ENCRYPTION/AUTHENTICATION MECHANISMS  SHA-1-PBE for 128-bit RC4  SHA-1-PBE for 40-bit RC4  SHA-1-PBE for 3-key triple-DES-CBC  SHA-1-PBE for 128-bit RC2-CBC  SHA-1-PBE for 128-bit RC2-CBC  SHA-1-PBE for 40-bit RC2-CBC  SHA-1-PBE for 40-bit RC2-CBC  SHA-1-PBA for SHA-1-HMAC  SET MECHANISM PARAMETERS  EK_KEY_WRAP_SET_OAEP_PARAMS; CK_KEY_WRAP_SET_OAEP_PARA	
C 11.29. 11.29.1. 11.29.2. 11.29.3. 11.29.4. 11.29.5. 11.30.6. 11.30.1. 11.30.2. 11.30.3. 11.30.4. 11.30.5. 11.30.6. 11.30.7. 11.31. C	PKCS #5 AND PKCS #5-STYLE PASSWORD-BASED ENCRYPTION MECHANISMS  MD2-PBE for DES-CBC	
C 11.29. 11.29.1. 11.29.2. 11.29.3. 11.29.4. 11.29.5. 11.30.6. 11.30.1. 11.30.2. 11.30.3. 11.30.4. 11.30.5. 11.30.6. 11.30.7. 11.31. C	PKCS #5 AND PKCS #5-STYLE PASSWORD-BASED ENCRYPTION MECHANISMS  MD2-PBE for DES-CBC	
C 11.29. 11.29.1. 11.29.2. 11.29.3. 11.29.4. 11.29.5. 11.30.6. 11.30.1. 11.30.2. 11.30.3. 11.30.4. 11.30.5. 11.30.6. 11.30.7. 11.31. C	PKCS #5 AND PKCS #5-STYLE PASSWORD-BASED ENCRYPTION MECHANISMS  MD2-PBE for DES-CBC	

	_SSL3_RANDOM_DATA	222
CK	SSL3_MASTER_KEY_DERIVE_PARAMS;	
CK_SSL3_	MASTER_KEY_DERIVE_PARAMS_PTR	223
	SSL3_KEY_MAT_OUT; CK_SSL3_KEY_MAT_OUT_PTR	
	SSL3_KEY_MAT_PARAMS; CK_SSL3_KEY_MAT_PARAMS_PTR	
	SL MECHANISMS	
11.35.1.	Pre_master key generation	225
11.35.2.	Master key derivation	225
11.35.3.	Key and MAC derivation	226
11.35.4.	MD5 MACing in SSL 3.0	227
11.35.5.	SHA-1 MACing in SSL 3.0	
	ARAMETERS FOR MISCELLANEOUS SIMPLE KEY DERIVATION MECHANISMS	228
	KEY_DERIVATION_STRING_DATA;	
	DERIVATION_STRING_DATA_PTR	
	_EXTRACT_PARAMS; CK_EXTRACT_PARAMS_PTR	
11.37. N	ISCELLANEOUS SIMPLE KEY DERIVATION MECHANISMS	
11.37.1.	Concatenation of a base key and another key	
11.37.2.	Concatenation of a base key and data	
11.37.3.	Concatenation of data and a base key	
11.37.4.	XORing of a key and data	
11.37.5.	Extraction of one key from another key	233
12. CRYI	TOKI TIPS AND REMINDERS	235
12.1. C	PERATIONS, SESSIONS, AND THREADS	235
	BJECTS, ATTRIBUTES, AND TEMPLATES	
	Director in the case of the contract of the co	<b>_</b> & <b>&amp;</b>
		235
12.3. S	GNING WITH RECOVERY	
12.3. S		
12.3. S	GNING WITH RECOVERYA: TOKEN PROFILES	237
12.3. S	GNING WITH RECOVERY	237
12.3. S APPENDIX APPENDIX	GNING WITH RECOVERY  A: TOKEN PROFILES  B: COMPARISON OF CRYPTOKI AND OTHER APIS	237
12.3. S APPENDIX APPENDIX List of Fi	GNING WITH RECOVERY  A: TOKEN PROFILES  B: COMPARISON OF CRYPTOKI AND OTHER APIS  gures	237 239
12.3. S APPENDIX APPENDIX List of Fi Figure 1, Ge	GNING WITH RECOVERY  A: TOKEN PROFILES  B: COMPARISON OF CRYPTOKI AND OTHER APIS  gures  NERAL CRYPTOKI MODEL	23723912
12.3. S APPENDIX APPENDIX List of Fi Figure 1, Ge Figure 2, Ob	GNING WITH RECOVERY	23723912
12.3. S APPENDIX APPENDIX List of Fi Figure 1, Ge Figure 2, Oe Figure 3, Re	GNING WITH RECOVERY	2372391213
12.3. S APPENDIX APPENDIX List of Fi Figure 1, Ge Figure 2, Oe Figure 3, Re Figure 4, Re	GNING WITH RECOVERY	237239121317
APPENDIX  APPENDIX  List of Fi  FIGURE 1, GE  FIGURE 2, OE  FIGURE 3, RE  FIGURE 4, RE  FIGURE 5, OE	GNING WITH RECOVERY	23723912131718
APPENDIX  APPENDIX  List of Fi  Figure 1, Ge  Figure 2, Oe  Figure 3, Re  Figure 4, Re  Figure 5, Oe  Figure 6, Ke	GNING WITH RECOVERY	23723912131718
APPENDIX  APPENDIX  List of Fi  Figure 1, Ge  Figure 2, Oe  Figure 3, Re  Figure 4, Re  Figure 5, Oe  Figure 6, Ke  List of T	GNING WITH RECOVERY	23723912171856
APPENDIX  APPENDIX  APPENDIX  List of Fi  Figure 1, Ge  Figure 2, Oe  Figure 3, Re  Figure 4, Re  Figure 5, Oe  Figure 6, Ke  List of T  TABLE 1, SYM	GNING WITH RECOVERY	237239121317185663
APPENDIX  APPENDIX  APPENDIX  List of Fi  Figure 1, Ge  Figure 2, Oe  Figure 3, Re  Figure 4, Re  Figure 5, Oe  Figure 6, Ke  List of T  TABLE 1, SYM  TABLE 2, PRE	GNING WITH RECOVERY	2372391213185663
APPENDIX  APPENDIX  APPENDIX  List of Fi  Figure 1, Ge  Figure 2, Oe  Figure 3, Re  Figure 4, Re  Figure 5, Oe  Figure 6, Ke  List of T  TABLE 1, SYM  TABLE 2, PRE  TABLE 3, CH	GNING WITH RECOVERY	237239121317185663
APPENDIX  APPENDIX  APPENDIX  List of Fi  Figure 1, Ge  Figure 2, Oe  Figure 3, Re  Figure 4, Re  Figure 5, Oe  Figure 6, Ke  List of T  Table 1, Sym  Table 2, Pre  Table 3, Ch  Table 4, Re  Table 4,	GNING WITH RECOVERY	237239121317185663
APPENDIX  APPENDIX  APPENDIX  List of Fi  Figure 1, Ge Figure 2, Oe Figure 3, Re Figure 5, Oe Figure 6, Ke  List of T  Table 1, Sym Table 2, Pre Table 3, Ch Table 4, Re Table 5, Re Table 5, Re	GNING WITH RECOVERY	23723912171856638
APPENDIX  APPENDIX  APPENDIX  List of Fi  Figure 1, Ge Figure 2, Oe Figure 3, Re Figure 5, Oe Figure 6, Ke  List of T  Table 1, Syn Table 2, Pre Table 3, Ch Table 4, Re Table 5, Re Table 6, Acc Table 6, Acc	GNING WITH RECOVERY	2372391213185688
APPENDIX  APPENDIX  APPENDIX  List of Fi  Figure 1, Ge Figure 2, Oe Figure 3, Re Figure 5, Oe Figure 6, Ke  List of T  Table 1, Sym Table 2, Pre Table 3, Ch Table 4, Re Table 5, Re Table 6, Acc Table 7, Ses Table 7, Ses	GNING WITH RECOVERY  A: TOKEN PROFILES  B: COMPARISON OF CRYPTOKI AND OTHER APIS	237239
APPENDIX  APPENDIX  APPENDIX  List of Fi  Figure 1, Ge  Figure 2, Oe  Figure 3, Re  Figure 4, Re  Figure 5, Oe  Figure 6, Ke  List of T  Table 1, Syn  Table 2, Pre  Table 3, Ch  Table 4, Re  Table 4, Re  Table 6, Acc  Table 7, Ses  Table 8, Sun	GNING WITH RECOVERY	237239
APPENDIX  APPENDIX  APPENDIX  List of Fi  Figure 1, Ge Figure 2, Oe Figure 3, Re Figure 5, Oe Figure 6, Ke  List of T  Table 1, Sym Table 2, Pre Table 3, Ch Table 4, Re Table 5, Re Table 6, Acc Table 7, Ses Table 8, Sum Table 9, Slo	GNING WITH RECOVERY	237239
APPENDIX  APPENDIX  APPENDIX  List of Fi  Figure 1, Ge Figure 2, Oe Figure 3, Re Figure 5, Oe Figure 6, Ke  List of Table 1, Syn Table 2, Pre Table 3, Ch Table 4, Rea Table 5, Rea Table 6, Acc Table 6, Acc Table 7, Ses Table 8, Sun Table 9, Slo Table 10, To	GNING WITH RECOVERY	237239

TABLE 13, C_INITIALIZE PARAMETER FLAGS  TABLE 14, COMMON OBJECT ATTRIBUTES  TABLE 15, DATA OBJECT ATTRIBUTES  TABLE 16, COMMON CERTIFICATE OBJECT ATTRIBUTES  TABLE 17, X.509 CERTIFICATE OBJECT ATTRIBUTES  TABLE 18, COMMON FOOTNOTES FOR KEY ATTRIBUTE TABLES.	60
TABLE 15, DATA OBJECT ATTRIBUTES  TABLE 16, COMMON CERTIFICATE OBJECT ATTRIBUTES  TABLE 17, X.509 CERTIFICATE OBJECT ATTRIBUTES	
TABLE 16, COMMON CERTIFICATE OBJECT ATTRIBUTES	60
TABLE 17, X.509 CERTIFICATE OBJECT ATTRIBUTES	UU
	61
	62
TABLE 10, COMMON FOOTNOTES FOR KEY ATTRIBUTE TABLES	
TABLE 19, COMMON KEY ATTRIBUTES.	
TABLE 20, COMMON PUBLIC KEY ATTRIBUTES	
TABLE 21, RSA PUBLIC KEY OBJECT ATTRIBUTES	
TABLE 22, DSA PUBLIC KEY OBJECT ATTRIBUTES	
TABLE 23, ECDSA PUBLIC KEY OBJECT ATTRIBUTES	
TABLE 24, DIFFIE-HELLMAN PUBLIC KEY OBJECT ATTRIBUTES	
TABLE 25, KEA PUBLIC KEY OBJECT ATTRIBUTES	
TABLE 26, COMMON PRIVATE KEY ATTRIBUTES	
TABLE 27, RSA PRIVATE KEY OBJECT ATTRIBUTES	
TABLE 28, DSA PRIVATE KEY OBJECT ATTRIBUTES	
TABLE 29, ECDSA PRIVATE KEY OBJECT ATTRIBUTES	
TABLE 30, DIFFIE-HELLMAN PRIVATE KEY OBJECT ATTRIBUTES	
TABLE 31, KEA PRIVATE KEY OBJECT ATTRIBUTES	
TABLE 32, COMMON SECRET KEY ATTRIBUTES	
TABLE 33, GENERIC SECRET KEY OBJECT ATTRIBUTES	
TABLE 34, RC2 SECRET KEY OBJECT ATTRIBUTES	
TABLE 35, RC4 SECRET KEY OBJECT	
TABLE 36, RC4 SECRET KEY OBJECT	
TABLE 37, DES SECRET KEY OBJECT	
TABLE 38, DES2 SECRET KEY OBJECT ATTRIBUTES	
TABLE 39, DES3 SECRET KEY OBJECT ATTRIBUTES	
TABLE 40, CAST SECRET KEY OBJECT ATTRIBUTES	
TABLE 41, CAST3 SECRET KEY OBJECT ATTRIBUTES	
TABLE 42, CAST128 (CAST5) SECRET KEY OBJECT ATTRIBUTES	
TABLE 43, IDEA SECRET KEY OBJECT	
TABLE 44, CDMF SECRET KEY OBJECT.	
TABLE 45, SKIPJACK SECRET KEY OBJECT	
TABLE 46, BATON SECRET KEY OBJECT.	
TABLE 47, JUNIPER SECRET KEY OBJECT	
Table 48, Mechanisms vs. Functions	
TABLE 49, PKCS #1 RSA: KEY AND DATA LENGTH	
TABLE 50, ISO/IEC 9796 RSA: KEY AND DATA LENGTH	
TABLE 51, X.509 (RAW) RSA: KEY AND DATA LENGTH	
TABLE 52, PKCS #1 RSA SIGNATURES WITH MD2, MD5, or SHA-1: KEY AND DATA LENGTH	
TABLE 53, DSA: KEY AND DATA LENGTH.	
TABLE 54, DSA WITH SHA-1: KEY AND DATA LENGTH	
TABLE 55, FORTEZZA TIMESTAMP: KEY AND DATA LENGTH	
TABLE 56, ECDSA: KEY AND DATA LENGTH	
TABLE 57, ECDSA WITH SHA-1: KEY AND DATA LENGTH	
TABLE 58, RC2-ECB: KEY AND DATA LENGTH	
TABLE 59, RC2-CBC: KEY AND DATA LENGTH	
TABLE 60, RC2-CBC WITH PKCS PADDING: KEY AND DATA LENGTH	
TABLE 61, GENERAL-LENGTH RC2-MAC: KEY AND DATA LENGTH	. 189 . 189

Table 63, RC4: Key And Data Length	190
TABLE 64, RC5-ECB: KEY AND DATA LENGTH	
TABLE 65, RC5-CBC: KEY AND DATA LENGTH	
TABLE 66, RC5-CBC WITH PKCS PADDING: KEY AND DATA LENGTH	194
TABLE 67, GENERAL-LENGTH RC2-MAC: KEY AND DATA LENGTH	194
TABLE 68, RC5-MAC: KEY AND DATA LENGTH	195
TABLE 69, GENERAL BLOCK CIPHER ECB: KEY AND DATA LENGTH	196
TABLE 70, GENERAL BLOCK CIPHER CBC: KEY AND DATA LENGTH	
TABLE 71, GENERAL BLOCK CIPHER CBC WITH PKCS PADDING: KEY AND DATA LENGTH	198
TABLE 72, GENERAL-LENGTH GENERAL BLOCK CIPHER MAC: KEY AND DATA LENGTH	198
TABLE 73, GENERAL BLOCK CIPHER MAC: KEY AND DATA LENGTH	199
TABLE 74, SKIPJACK-ECB64: DATA AND LENGTH	
TABLE 75, SKIPJACK-CBC64: DATA AND LENGTH	202
TABLE 76, SKIPJACK-OFB64: DATA AND LENGTH	203
TABLE 77, SKIPJACK-CFB64: DATA AND LENGTH	
TABLE 78, SKIPJACK-CFB32: DATA AND LENGTH	
TABLE 79, SKIPJACK-CFB16: DATA AND LENGTH	204
TABLE 80, SKIPJACK-CFB8: DATA AND LENGTH	
TABLE 81, BATON-ECB128: DATA AND LENGTH	
TABLE 82, BATON-ECB96: DATA AND LENGTH	
TABLE 83, BATON-CBC128: DATA AND LENGTH	
TABLE 84, BATON-COUNTER: DATA AND LENGTH	
TABLE 85, BATON-SHUFFLE: DATA AND LENGTH	
TABLE 86, JUNIPER-ECB128: DATA AND LENGTH	
TABLE 87, JUNIPER-CBC128: DATA AND LENGTH	
TABLE 88, JUNIPER-COUNTER: DATA AND LENGTH	
TABLE 89, JUNIPER-SHUFFLE: DATA AND LENGTH	
Table 90, MD2: Data Length	
TABLE 91, GENERAL-LENGTH MD2-HMAC: KEY AND DATA LENGTH	
Table 92, MD5: Data Length	
TABLE 93, GENERAL-LENGTH MD5-HMAC: KEY AND DATA LENGTH	
TABLE 94, SHA-1: DATA LENGTH	
TABLE 95, GENERAL-LENGTH SHA-1-HMAC: KEY AND DATA LENGTH	
TABLE 96, FASTHASH: DATA LENGTH	
TABLE 97, MD5 MACING IN SSL 3.0: KEY AND DATA LENGTH	
TABLE 98, SHA-1 MACING IN SSL 3.0: KEY AND DATA LENGTH	228

# 1. Scope

This standard specifies an application programming interface (API), called "Cryptoki," to devices which hold cryptographic information and perform cryptographic functions. Cryptoki, pronounced "crypto-key" and short for "cryptographic token interface," follows a simple object-based approach, addressing the goals of technology independence (any kind of device) and resource sharing (multiple applications accessing multiple devices), presenting to applications a common, logical view of the device called a "cryptographic token".

This document specifies the data types and functions available to an application requiring cryptographic services using the ANSI C programming language. These data types and functions will typically be provided via C header files by the supplier of a Cryptoki library. Generic ANSI C header files for Cryptoki are available from RSADSI's webserver. To get them, go to RSADSI's homepage (http://www.rsa.com); then go to RSA Laboratories; then go to the PKCS page. This document and up-to-date errata for Cryptoki will also be available from the same place.

Additional documents may provide a generic, language-independent Cryptoki interface and/or bindings between Cryptoki and other programming languages.

Cryptoki isolates an application from the details of the cryptographic device. The application does not have to change to interface to a different type of device or to run in a different environment; thus, the application is portable. How Cryptoki provides this isolation is beyond the scope of this document, although some conventions for the support of multiple types of device will be addressed here and possibly in a separate document.

A number of cryptographic mechanisms (algorithms) are supported in this version. In addition, new mechanisms can be added later without changing the general interface. It is possible that additional mechanisms will be published from time to time in separate documents; it is also possible for token vendors to define their own mechanisms (although, for the sake of interoperability, registration through the PKCS process is preferable).

Cryptoki Version 2.01 is intended for cryptographic devices associated with a single user, so some features that might be included in a general-purpose interface are omitted. For example, Cryptoki Version 2.01 does not have a means of distinguishing multiple users. The focus is on a single user's keys and perhaps a small number of public-key certificates related to them. Moreover, the emphasis is on cryptography. While the device may perform useful non-cryptographic functions, such functions are left to other interfaces.

# 2. References

ANSI C	ANSI/ISO. ANSI/ISO 9899: American National Standard for Programming Languages C. 1990.
ANSI X9.9	ANSI. American National Standard X9.9: Financial Institution Message Authentication Code. 1982.
ANSI X9.17	ANSI. American National Standard X9.17: Financial Institution Key Management (Wholesale). 1985.
ANSI X9.31	Accredited Standards Committee X9. Public Key Cryptography Using Reversible Algorithms for the Financial Services Industry: Part 1: The RSA Signature Algorithm. Working draft, March 7, 1993.
ANSI X9.42	Accredited Standards Committee X9. Public Key Cryptography for the Financial Services Industry: Management of Symmetric Algorithm Keys Using Diffie-Hellman. Working draft, September 21, 1994.
ANSI X9.62	Accredited Standards Committee X9. Public Key Cryptography for the Financial Services Industry: the Elliptic Curve Digital Signature Algorithm (ECDSA)©. Working draft, November 17, 1997.
CDPD	Ameritech Mobile Communications et al. Cellular Digital Packet Data System Specifications: Part 406: Airlink Security. 1993.
FIPS PUB 46-2	National Institute of Standards and Technology (formerly National Bureau of Standards). FIPS PUB 46-2: Data Encryption Standard. December 30, 1993.
FIPS PUB 74	National Institute of Standards and Technology (formerly National Bureau of Standards). FIPS PUB 74: Guidelines for Implementing and Using the NBS Data Encryption Standard. April 1, 1981.
FIPS PUB 81	National Institute of Standards and Technology (formerly National Bureau of Standards). FIPS PUB 81: DES Modes of Operation. December 1980.
FIPS PUB 113	National Institute of Standards and Technology (formerly National Bureau of Standards). FIPS PUB 113: Computer Data Authentication. May 30, 1985.
FIPS PUB 180-1	National Institute of Standards and Technology. FIPS PUB 180-1: Secure Hash Standard. April 17, 1995.
FIPS PUB 186	National Institute of Standards and Technology. FIPS PUB 186: Digital Signature Standard. May 19, 1994.
FORTEZZA CIPG	NSA, Workstation Security Products. FORTEZZA Cryptologic Interface Programmers Guide, Revision 1.52. November 1995.

GCS-API	X/Open Company Ltd. <i>Generic Cryptographic Service API (GCS-API), Base - Draft</i> 2. February 14, 1995.
ISO 7816-1	ISO. International Standard 7816-1: Identification Cards uith Contacts Part 1: Physical Characteristics. 1987.
ISO 7816-4	ISO. Identification Cards Integrated Circuit(s) with Contacts Part 4: Interindustry Commands for Interchange. Committee draft, 1993.
ISO/IEC 9796	ISO/IEC. International Standard 9796: Digital Signature Scheme Giving Message Recovery. July 1991.
PCMCIA	Personal Computer Memory Card International Association. <i>PC Card Standard</i> . Release 2.1, July 1993.
PKCS #1	RSA Laboratories. RSA Encryption Standard. Version 1.5, November 1993.
PKCS #3	RSA Laboratories. <i>Diffie-Hellman Key-Agreement Standard</i> . Version 1.4, November 1993.
PKCS #5	RSA Laboratories. <i>Password-Based Encryption Standard</i> . Version 1.5, November 1993.
PKCS #7	RSA Laboratories. <i>Cryptographic Message Syntax Standard</i> . Version 1.5, November 1993.
PKCS #8	RSA Laboratories. <i>Private-Key Information Syntax Standard</i> . Version 1.2, November 1993.
PKCS #12 draft	RSA Laboratories. <i>Personal Information Exchange Syntax Standard</i> . Version 1.0 draft, April 1997.
RFC 1319	B. Kaliski. <i>RFC 1319: The MD2 Message-Digest Algorithm</i> . RSA Laboratories, April 1992.
RFC 1321	R. Rivest. <i>RFC 1321: The MD5 Message-Digest Algorithm</i> . MIT Laboratory for Computer Science and RSA Data Security, Inc., April 1992.
RFC 1421	J. Linn. RFC 1421: Privacy Enhancement for Internet Electronic Mail: Part I: Message Encryption and Authentication Procedures. IAB IRTF PSRG, IETF PEM WG, February 1993.
RFC 1423	D. Balenson. <i>RFC 1423: Privacy Enhancement for Internet Electronic Mail: Part III: Algorithms, Modes, and Identifiers</i> . TIS and IAB IRTF PSRG, IETF PEM WG, February 1993.
RFC 1508	J. Linn. <i>RFC 1508: Generic Security Services Application Programming Interface.</i> Geer Zolot Associates, September 1993.
RFC 1509	J. Wray. <i>RFC 1509: Generic Security Services API: C-bindings</i> . Digital Equipment Corporation, September 1993.

Page 4	PKCS #11: CRYPTOGRAPHIC TOKEN INTERFACE STANDARD v2.01
X.500	ITU-T (formerly CCITT). Recommendation X.500: The Directory Overview of Concepts and Services. 1988.
X.509	ITU-T (formerly CCITT). Recommendation X.509: The Directory Authentication Framework. 1993. (Proposed extensions to X.509 are given in ISO/IEC 9594-8 PDAM 1: Information Technology Open Systems Interconnection The Directory: Authentication Framework Amendment 1: Certificate Extensions. 1994.)
X.680	ITU-T (formerly CCITT). Recommendation X.680: Information Technology-Abstract Syntax Notation One (ASN.1): Specification of Basic Notation. July 1994.
X.690	ITU-T (formerly CCITT). Recommendation X.690: Information Technology ASN.1 Encoding Rules: Specification of Basic Encoding Rules (BER), Canonical Encoding Rules (CER), and Distinguished Encoding Rules (DER). July 1994.

Chapdwd Page 5

## 3. Definitions

For the purposes of this standard, the following definitions apply:

**API** Application programming interface.

**Application** Any computer program that calls the Cryptoki interface.

**ASN.1** Abstract Syntax Notation One, as defined in X.680.

**Attribute** A characteristic of an object.

**BATON** MISSI's BATON block cipher.

**BER** Basic Encoding Rules, as defined in X.690.

**CAST** Entrust Technologies' proprietary symmetric block cipher.

**CAST3** Entrust Technologies' proprietary symmetric block cipher.

CAST5 Another name for Entrust Technologies' symmetric block

cipher CAST128. CAST128 is the preferred name.

**CAST128** Entrust Technologies' symmetric block cipher.

**CBC** Cipher-Block Chaining mode, as defined in FIPS PUB 81.

**CDMF** Commercial Data Masking Facility, a block encipherment

method specified by International Business Machines

Corporation and based on DES.

**Certificate** A signed message binding a subject name and a public key.

**Cryptographic Device** A device storing cryptographic information and possibly

performing cryptographic functions. May be implemented as a smart card, smart disk, PCMCIA card, or with some

other technology, including software-only.

**Cryptoki** The Cryptographic Token Interface defined in this

standard.

**Cryptoki library** A library that implements the functions specified in this

standard.

**DER** Distinguished Encoding Rules, as defined in X.690.

**DES** Data Encryption Standard, as defined in FIPS PUB 46-2.

**DSA** Digital Signature Algorithm, as defined in FIPS PUB 186.

**ECB** Electronic Codebook mode, as defined in FIPS PUB 81.

**ECDSA** Elliptic Curve DSA, as in ANSI X9.62.

**FASTHASH** MISSI's FASTHASH message-digesting algorithm.

**IDEA** Ascom Systec's symmetric block cipher.

**JUNIPER** MISSI's JUNIPER block cipher.

**KEA** MISSI's Key Exchange Algorithm.

LYNKS A smart card manufactured by SPYRUS.

MAC Message Authentication Code, as defined in ANSI X9.9.

MD2 RSA Data Security, Inc.'s MD2 message-digest algorithm, as defined in RFC 1319.

MD5 RSA Data Security, Inc.'s MD5 message-digest algorithm, as defined in RFC 1321.

**Mechanism** A process for implementing a cryptographic operation.

**OAEP** Optimal Asymmetric Encryption Padding for RSA.

**Object** An item that is stored on a token. May be data, a certificate, or a key.

**PIN** Personal Identification Number.

**RSA** The RSA public-key cryptosystem.

RC2 RSA Data Security's RC2 symmetric block cipher.

RC4 RSA Data Security's proprietary RC4 symmetric stream cipher.

RC5 RSA Data Security's RC5 symmetric block cipher.

**Reader** The means by which information is exchanged with a device.

**Session** A logical connection between an application and a token.

**SET** The Secure Electronic Transaction protocol.

SHA-1 The (revised) Secure Hash Algorithm, as defined in FIPS PUB 180-1.

**Slot** A logical reader that potentially contains a token.

Chapdwd Page 7

**SKIPJACK** MISSI's SKIPJACK block cipher.

**SSL** The Secure Sockets Layer 3.0 protocol.

**Subject Name** The X.500 distinguished name of the entity to which a key

is assigned.

**SO** A Security Officer user.

**Token** The logical view of a cryptographic device defined by

Cryptoki.

**User** The person using an application that interfaces to Cryptoki.

# 4. Symbols and abbreviations

The following symbols are used in this standard:

Table 1, Symbols

Symbol	Definition
N/A	Not applicable
R/O	Read-only
R/W	Read/write

The following prefixes are used in this standard:

Table 2, Prefixes

Prefix	Description
C_	Function
CK_	Data type or general constant
CKA_	Attribute
CKC_	Certificate type
CKF_	Bit flag
CKK_	Key type
CKM_	Mechanism type
CKN_	Notification
CKO_	Object class
CKS_	Session state
CKR_	Return value
CKU_	User type
h	a handle
ul	a CK_ULONG
р	a pointer
pb	a pointer to a CK_BYTE
ph	a pointer to a handle
pul	a pointer to a CK_ULONG

Cryptoki is based on ANSI C types, and defines the following data types:

```
/* an unsigned 8-bit value */
typedef unsigned char CK_BYTE;
/* an unsigned 8-bit character */
typedef CK_BYTE CK_CHAR;
```

```
/* a BYTE-sized Boolean flag */
typedef CK_BYTE CK_BBOOL;

/* an unsigned value, at least 32 bits long */
typedef unsigned long int CK_ULONG;

/* a signed value, the same size as a CK_ULONG */
typedef long int CK_LONG;

/* at least 32 bits; each bit is a Boolean flag */
typedef CK_ULONG CK_FLAGS;
```

Cryptoki also uses pointers to some of these data types, as well as to the type void, which are implementation-dependent. These pointer types are:

```
CK_BYTE_PTR /* Pointer to a CK_BYTE */
CK_CHAR_PTR /* Pointer to a CK_CHAR */
CK_ULONG_PTR /* Pointer to a CK_ULONG */
CK_VOID_PTR /* Pointer to a void */
```

Cryptoki also defines a pointer to a CK\_VOID\_PTR, which is implementation-dependent:

```
CK_VOID_PTR_PTR /* Pointer to a CK_VOID_PTR */
```

In addition, Cryptoki defines a C-style NULL pointer, which is distinct from any valid pointer:

```
NULL_PTR /* A NULL pointer */
```

It follows that many of the data and pointer types will vary somewhat from one environment to another (e.g., a CK\_ULONG will sometimes be 32 bits, and sometimes perhaps 64 bits). However, these details should not affect an application, assuming it is compiled with Cryptoki header files consistent with the Cryptoki library to which the application is linked.

All numbers and values expressed in this document are decimal, unless they are preceded by "0x", in which case they are hexadecimal values.

The **CK\_CHAR** data type holds characters from the following table, taken from ANSI C:

Table 3, Character Set

Category	Characters
Letters	ABCDEFGHIJKLMNOPQRSTUVWXYZ
	abcdefghijklmnopqrstuvwxyz
Numbers	0123456789
Graphic characters	!"#%&'()*+,/:;<=>?[\]^_{ }~
Blank character	11

In Cryptoki, a flag is a Boolean flag that can be TRUE or FALSE. A zero value means the flag is FALSE, and a nonzero value means the flag is TRUE. Cryptoki defines these macros, if needed:

```
#ifndef FALSE
#define FALSE 0
#endif
```

```
#ifndef TRUE
#define TRUE (!FALSE)
#endif
```

Portable computing devices such as smart cards, PCMCIA cards, and smart diskettes are ideal tools for implementing public-key cryptography, as they provide a way to store the private-key component of a public-key/private-key pair securely, under the control of a single user. With such a device, a cryptographic application, rather than performing cryptographic operations itself, utilizes the device to perform the operations, with sensitive information such as private keys never being revealed. As more applications are developed for public-key cryptography, a standard programming interface for these devices becomes increasingly valuable. This standard addresses this need.

#### 5. General overview

## 5.1. Design goals

Cryptoki was intended from the beginning to be an interface between applications and all kinds of portable cryptographic devices, such as those based on smart cards, PCMCIA cards, and smart diskettes. There are already standards (de facto or official) for interfacing to these devices at some level. For instance, the mechanical characteristics and electrical connections are well-defined, as are the methods for supplying commands and receiving results. (See, for example, ISO 7816, or the PCMCIA specifications.)

What remained to be defined were particular commands for performing cryptography. It would not be enough simply to define command sets for each kind of device, as that would not solve the general problem of an *application* interface independent of the device. To do so is still a long-term goal, and would certainly contribute to interoperability. The primary goal of Cryptoki was a lower-level programming interface that abstracts the details of the devices, and presents to the application a common model of the cryptographic device, called a "cryptographic token" (or simply "token").

A secondary goal was resource-sharing. As desktop multi-tasking operating systems become more popular, a single device should be shared between more than one application. In addition, an application should be able to interface to more than one device at a given time.

It is not the goal of Cryptoki to be a generic interface to cryptographic operations or security services, although one certainly could build such operations and services with the functions that Cryptoki provides. Cryptoki is intended to complement, not compete with, such emerging and evolving interfaces as "Generic Security Services Application Programming Interface" (RFC 1508 and RFC 1509) and "Generic Cryptographic Service API" (GCS-API) from X/Open.

#### 5.2. General model

Cryptoki's general model is illustrated in the following figure. The model begins with one or more applications that need to perform certain cryptographic operations, and ends with one or more cryptographic devices, on which some or all of the operations are actually performed. A user may or may not be associated with an application.

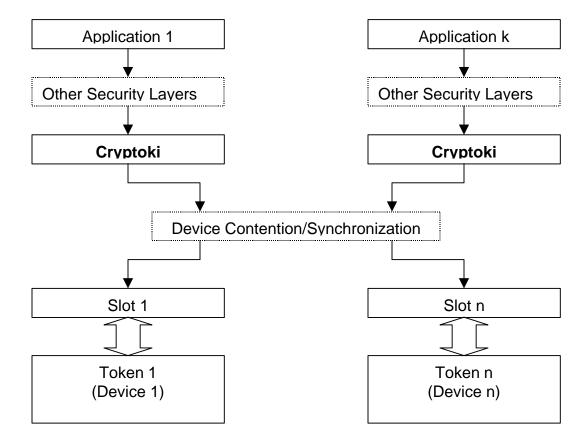


Figure 1, General Cryptoki Model

Cryptoki provides an interface to one or more cryptographic devices that are active in the system through a number of "slots". Each slot, which corresponds to a physical reader or other device interface, may contain a token. A token is typically "present in the slot" when a cryptographic device is present in the reader. Of course, since Cryptoki provides a logical view of slots and tokens, there may be other physical interpretations. It is possible that multiple slots may share the same physical reader. The point is that a system has some number of slots, and applications can connect to tokens in any or all of those slots.

A cryptographic device can perform some cryptographic operations, following a certain command set; these commands are typically passed through standard device drivers, for instance PCMCIA card services or socket services. Cryptoki makes each cryptographic device look logically like every other device, regardless of the implementation technology. Thus the application need not interface directly to the device drivers (or even know which ones are involved); Cryptoki hides these details. Indeed, the underlying "device" may be implemented entirely in software (for instance, as a process running on a server)—no special hardware is necessary.

Cryptoki is likely to be implemented as a library supporting the functions in the interface, and applications will be linked to the library. An application may be linked to Cryptoki directly; alternatively, Cryptoki can be a so-called "shared" library (or dynamic link library), in which case the application would link the library dynamically. Shared libraries are fairly straightforward to produce in operating systems such as Microsoft Windows and OS/2, and can be achieved without too much difficulty in UNIX and DOS systems.

The dynamic approach certainly has advantages as new libraries are made available, but from a security perspective, there are some drawbacks. In particular, if a library is easily replaced, then there is the possibility that an attacker can substitute a rogue library that intercepts a user's PIN. From a security perspective, therefore, direct linking is generally preferable, although codesigning techniques can prevent many of the security risks of dynamic linking. In any case, whether the linking is direct or dynamic, the programming interface between the application and a Cryptoki library remains the same.

The kinds of devices and capabilities supported will depend on the particular Cryptoki library. This standard specifies only the interface to the library, not its features. In particular, not all libraries will support all the mechanisms (algorithms) defined in this interface (since not all tokens are expected to support all the mechanisms), and libraries will likely support only a subset of all the kinds of cryptographic devices that are available. (The more kinds, the better, of course, and it is anticipated that libraries will be developed supporting multiple kinds of token, rather than just those from a single vendor.) It is expected that as applications are developed that interface to Cryptoki, standard library and token "profiles" will emerge.

## 5.3. Logical view of a token

Cryptoki's logical view of a token is a device that stores objects and can perform cryptographic functions. Cryptoki defines three classes of object: data, certificates, and keys. A data object is defined by an application. A certificate object stores a public-key certificate. A key object stores a cryptographic key. The key may be a public key, a private key, or a secret key; each of these types of keys has subtypes for use in specific mechanisms. This view is illustrated in the following figure:

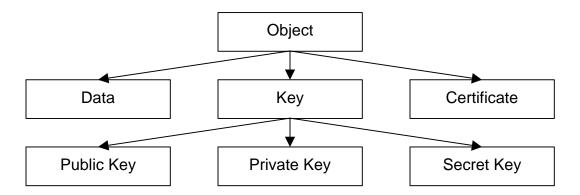


Figure 2, Object Hierarchy

Objects are also classified according to their lifetime and visibility. "Token objects" are visible to all applications connected to the token that have sufficient permission, and remain on the token even after the "sessions" (connections between an application and the token) are closed and the token is removed from its slot. "Session objects" are more temporary: whenever a session is closed by any means, all session objects created by that session are automatically destroyed. In addition, session objects are only visible to the application which created them.

Further classification defines access requirements. Applications are not required to log into the token to view "public objects"; however, to view "private objects", a user must be authenticated to the token by a PIN or some other token-dependent method (for example, a biometric device).

See Table 6 on page 19 for further clarification on access to objects.

A token can create and destroy objects, manipulate them, and search for them. It can also perform cryptographic functions with objects. A token may have an internal random number generator.

It is important to distinguish between the logical view of a token and the actual implementation, because not all cryptographic devices will have this concept of "objects," or be able to perform every kind of cryptographic function. Many devices will simply have fixed storage places for keys of a fixed algorithm, and be able to do a limited set of operations. Cryptoki's role is to translate this into the logical view, mapping attributes to fixed storage elements and so on. Not all Cryptoki libraries and tokens need to support every object type. It is expected that standard "profiles" will be developed, specifying sets of algorithms to be supported.

"Attributes" are characteristics that distinguish an instance of an object. In Cryptoki, there are general attributes, such as whether the object is private or public. There are also attributes that are specific to a particular type of object, such as a modulus or exponent for RSA keys.

#### 5.4. Users

This version of Cryptoki recognizes two token user types. One type is a Security Officer (SO). The other type is the normal user. Only the normal user is allowed access to private objects on the token, and that access is granted only after the normal user has been authenticated. Some tokens may also require that a user be authenticated before any cryptographic function can be performed on the token, whether or not it involves private objects. The role of the SO is to initialize a token and to set the normal user's PIN (or otherwise define, by some method outside the scope of this version of Cryptoki, how the normal user may be authenticated), and possibly to manipulate some public objects. The normal user cannot log in until the SO has set the normal user's PIN.

Other than the support for two types of user, Cryptoki does not address the relationship between the SO and a community of users. In particular, the SO and the normal user may be the same person or may be different, but such matters are outside the scope of this standard.

With respect to PINs that are entered through an application, Cryptoki assumes only that they are variable-length strings of characters from the set in Table 3. Any translation to the device's requirements is left to the Cryptoki library. The following issues are beyond the scope of Cryptoki:

- Any padding of PINs.
- How the PINs are generated (by the user, by the application, or by some other means).

PINs that are supplied by some means other than through an application (e.g., PINs entered via a PINpad on the token) are even more abstract. Cryptoki knows how to wait (if need be) for such a PIN to be supplied and used, and little more.

## 5.5. Applications and their use of Cryptoki

To Cryptoki, an application consists of a single address space and all the threads of control running in it. An application becomes a "Cryptoki application" by calling the Cryptoki function C\_Initialize (see Section 0) from one of its threads; after this call is made, the application can call other Cryptoki functions. When the application is done using Cryptoki, it calls the Cryptoki function C\_Finalize (see Section 0) and ceases to be a Cryptoki application.

### 5.5.1. Applications and processes

In general, on most platforms, the previous paragraph means that an application consists of a single process.

Consider a UNIX process **P** which becomes a Cryptoki application by calling **C\_Initialize**, and then uses the fork() system call to create a child process **C**. Since **P** and **C** have separate address spaces (or will when one of them performs a write operation, if the operating system follows the copy-on-write paradigm), they are not part of the same application. Therefore, if **C** needs to use Cryptoki, it needs to perform its own **C\_Initialize** call. Furthermore, if **C** needs to be logged into the token(s) that it will access via Cryptoki, it needs to log into them *even if* **P** *already logged in*, since **P** and **C** are completely separate applications.

In this particular case (when C is the child of a process which is a Cryptoki application), the behavior of Cryptoki is undefined if C tries to use it without its own C\_Initialize call. Ideally, such an attempt would return the value CKR\_CRYPTOKI\_NOT\_INITIALIZED; however, because of the way fork() works, insisting on this return value might have a bad impact on the performance of libraries. Therefore, the behavior of Cryptoki in this situation is left undefined. Applications should definitely *not* attempt to take advantage of any potential "shortcuts" which might (or might not!) be available because of this.

In the scenario specified above, C should actually call C\_Initialize whether or not it needs to use Cryptoki; if it has no need to use Cryptoki, it should then call C\_Finalize immediately thereafter. This (having the child immediately call C\_Initialize and then call C\_Finalize if the parent is using Cryptoki) is considered to be good Cryptoki programming practice, since it can prevent the existence of dangling duplicate resources that were created at the time of the fork() call; however, it is not required by Cryptoki.

# 5.5.2. Applications and threads

Some applications will access a Cryptoki library in a multi-threaded fashion. Cryptoki Version 2.01 enables applications to provide information to libraries so that they can give appropriate support for multi-threading. In particular, when an application initializes a Cryptoki library with a call to **C\_Initialize**, it can specify one of four possible multi-threading behaviors for the library:

1. The application can specify that it will not be accessing the library concurrently from multiple threads, and so the library need not worry about performing any type of locking for the sake of thread-safety.

- 2. The application can specify that it *will* be accessing the library concurrently from multiple threads, and the library must be able to use native operation system synchronization primitives to ensure proper thread-safe behavior.
- 3. The application can specify that it *will* be accessing the library concurrently from multiple threads, and the library must use a set of application-supplied synchronization primitives to ensure proper thread-safe behavior.
- 4. The application can specify that it *will* be accessing the library concurrently from multiple threads, and the library must use either the native operation system synchronization primitives or a set of application-supplied synchronization primitives to ensure proper thread-safe behavior.

The 3<sup>rd</sup> and 4<sup>th</sup> types of behavior listed above are appropriate for multi-threaded applications which are not using the native operating system thread model. The application-supplied synchronization primitives consist of four functions for handling mutex (*mut*ual *exclusion*) objects in the application's threading model. Mutex objects are simple objects which can be in either of two states at any given time: unlocked or locked. If a call is made by a thread to lock a mutex which is already locked, that thread blocks (waits) until the mutex is unlocked; then it locks it and the call returns. If more than one thread is blocking on a particular mutex, and that mutex becomes unlocked, then exactly one of those threads will get the lock on the mutex and return control to the caller (the other blocking threads will continue to block and wait for their turn).

See Section 0 for more information on Cryptoki's view of mutex objects.

In addition to providing the above thread-handling information to a Cryptoki library at initialization time, an application can also specify whether or not application threads executing library calls may use native operating system calls to spawn new threads.

#### 5.6. Sessions

Cryptoki requires that an application open one or more sessions with a token to gain access to the token's objects and functions. A session provides a logical connection between the application and the token. A session can be a read/write (R/W) session or a read-only (R/O) session. Read/write and read-only refer to the access to token objects, not to session objects. In both session types, an application can create, read, write and destroy session objects, and read token objects. However, only in a read/write session can an application create, modify, and destroy token objects.

After it opens a session, an application has access to the token's public objects. All threads of a given application have access to exactly the same sessions and the same session objects. To gain access to the token's private objects, the normal user must log in and be authenticated.

When a session is closed, any session objects which were created in that session are destroyed. This holds even for session objects which are "being used" by other sessions. That is, if a single application has multiple sessions open with a token, and it uses one of them to create a session object, then that session object is visible through any of that application's sessions. However, as soon as the session that was used to create the object is closed, that object is destroyed.

Cryptoki supports multiple sessions on multiple tokens. An application may have one or more sessions with one or more tokens. In general, a token may have multiple sessions with one or more applications. A particular token may allow an application to have only a limited number of sessions—or only a limited number of read/write sessions—however.

An open session can be in one of several states. The session state determines allowable access to objects and functions that can be performed on them. The session states are described in Section 0 and Section 0.

#### 5.6.1. Read-only session states

A read-only session can be in one of two states, as illustrated in the following figure. When the session is initially opened, it is in either the "R/O Public Session" state (if the application has no previously open sessions that are logged in) or the "R/O User Functions" state (if the application already has an open session that is logged in). Note that read-only SO sessions do not exist.

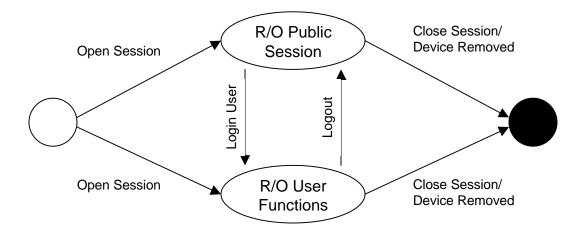


Figure 3, Read-Only Session States

The following table describes the session states:

Table 4, Read-Only Session States

State	Description
R/O Public Session	The application has opened a read-only session. The application has read-only access to public token objects and read/write access to public session objects.
R/O User Functions	The normal user has been authenticated to the token. The application has read-only access to all token objects (public or private) and read/write access to all session objects (public or private).

#### 5.6.2. Read/write session states

A read/write session can be in one of three states, as illustrated in the following figure. When the session is opened, it is in either the "R/W Public Session" state (if the application has no

previously open sessions that are logged in), the "R/W User Functions" state (if the application already has an open session that the normal user is logged into), or the "R/W SO Functions" state (if the application already has an open session that the SO is logged into).

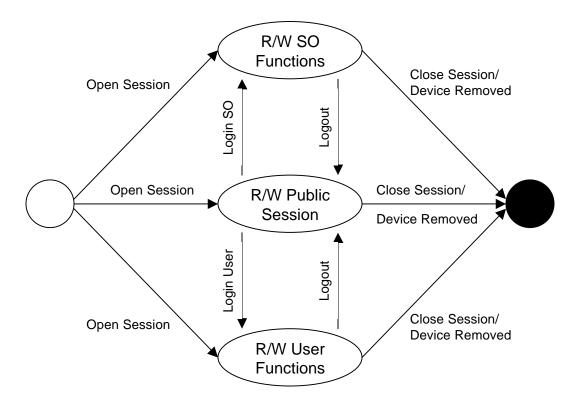


Figure 4, Read/Write Session States

The following table describes the session states:

Table 5, Read/Write Session States

State	Description
R/W Public Session	The application has opened a read/write session. The application has read/write access to all public objects.
R/W SO Functions	The Security Officer has been authenticated to the token. The application has read/write access only to public objects on the token, not to private objects. The SO can set the normal user's PIN.
R/W User Functions	The normal user has been authenticated to the token. The application has read/write access to all objects.

#### 5.6.3. Permitted object accesses by sessions

The following table summarizes the kind of access each type of session has to each type of object. A given type of session has either read-only access, read/write access, or no access whatsoever to a given type of object.

Note that creating or deleting an object requires read/write access to it, e.g., a "R/O User Functions" session cannot create or delete a token object.

	Type of session				
Type of object	R/O Public	R/W Public	R/O User	R/W User	R/W SO
Public session object	R/W	R/W	R/W	R/W	R/W
Private session object			R/W	R/W	
Public token object	R/O	R/W	R/O	R/W	R/W
Private token object			R/O	R/W	

As previously indicated, the access to a given session object which is shown in Table 6 is limited to sessions belonging to the application which owns that object (*i.e.*, which created that object).

#### 5.6.4. Session events

Session events cause the session state to change. The following table describes the events:

**Table 7, Session Events** 

Event	Occurs when
Log In SO	the SO is authenticated to the token.
Log In User	the normal user is authenticated to the token.
Log Out	the application logs out the current user (SO or normal user).
Close Session	the application closes the session or closes all sessions.
Device Removed	the device underlying the token has been removed from its slot.

When the device is removed, all sessions of all applications are automatically logged out. Furthermore, all sessions any applications have with the device are closed (this latter behavior was not present in Version 1.0 of Cryptoki)—an application cannot have a session with a token which is not present. Realistically, Cryptoki may not be constantly monitoring whether or not the token is present, and so the token's absence could conceivably not be noticed until a Cryptoki function is executed. If the token is re-inserted into the slot before that, Cryptoki might never know that it was missing.

In Cryptoki Version 2.01, all sessions that an application has with a token must have the same login/logout status (*i.e.*, for a given application and token, one of the following holds: all sessions are public sessions; all sessions are SO sessions; or all sessions are user sessions). When an application's session logs into a token, *all* of that application's sessions with that token become logged in, and when an application's session logs out of a token, *all* of that application's sessions with that token become logged out. Similarly, for example, if an application already has a R/O user session open with a token, and then opens a R/W session with that token, the R/W session is automatically logged in.

This implies that a given application may not simultaneously have SO sessions and user sessions open with a given token. It also implies that if an application has a R/W SO session with a token, then it may not open a R/O session with that token, since R/O SO sessions do not exist. For the same reason, if an application has a R/O session open, then it may not log any other session into the token as the SO.

### 5.6.5. Session handles and object handles

A session handle is a Cryptoki-assigned value that identifies a session. It is in many ways akin to a file handle, and is specified to functions to indicate which session the function should act on. All threads of an application have equal access to all session handles. That is, anything that can be accomplished with a given file handle by one thread can also be accomplished with that file handle by any other thread of the same application.

Cryptoki also has object handles, which are identifiers used to manipulate Cryptoki objects. Object handles are similar to session handles in the sense that visibility of a given object through an object handle is the same among all threads of a given application. R/O sessions, of course, only have read-only access to token objects, whereas R/W sessions have read/write access to token objects.

Valid session handles and object handles in Cryptoki always have nonzero values. For developers' convenience, Cryptoki defines the following symbolic value:

#define CK\_INVALID\_HANDLE

### 5.6.6. Capabilities of sessions

Very roughly speaking, there are three broad types of operations an open session can be used to perform: administrative operations (such as logging in); object management operations (such as creating or destroying an object on the token); and cryptographic operations (such as computing a message digest). Cryptographic operations sometimes require more than one function call to the Cryptoki API to complete. In general, a single session can perform only one operation at a time; for this reason, it may be desirable for a single application to open multiple sessions with a single token. For efficiency's sake, however, a single session on some tokens can perform the following pairs of operation types simultaneously: message digesting and encryption; decryption and message digesting; signature or MACing and encryption; and decryption and verifying signatures or MACs. Details on performing simultaneous cryptographic operations in one session are provided in Section 0.

A consequence of the fact that a single session can, in general, perform only one operation at a time is that an application should never make multiple simultaneous function calls to Cryptoki which use a common session. If multiple threads of an application attempt to use a common session concurrently in this fashion, Cryptoki does not define what happens. This means that if multiple threads of an application all need to use Cryptoki to access a particular token, it might be appropriate for each thread to have its own session with the token, unless the application can ensure by some other means (e.g., by some locking mechanism) that no sessions are ever used by multiple threads simultaneously. This is true regardless of whether or not the Cryptoki library was initialized in a fashion which permits safe multi-threaded access to it. Even if it is safe to access the library from multiple threads simultaneously, it is still not necessarily safe to use a particular session from multiple threads simultaneously.

### 5.6.7. Example of use of sessions

We give here a detailed and lengthy example of how multiple applications can make use of sessions in a Cryptoki library. Despite the somewhat painful level of detail, we highly recommend reading through this example carefully to understand session handles and object handles.

We caution that our example is decidedly *not* meant to indicate how multiple applications *should* use Cryptoki simultaneously; rather, it is meant to clarify what uses of Cryptoki's sessions and objects and handles are permissible. In other words, instead of demonstrating good technique here, we demonstrate "pushing the envelope".

For our example, we suppose that two applications, **A** and **B**, are using a Cryptoki library to access a single token **T**. Each application has two threads running: **A** has threads **A1** and **A2**, and **B** has threads **B1** and **B2**. We assume in what follows that there are no instances where multiple threads of a single application simultaneously use the same session, and that the events of our example occur in the order specified, without overlapping each other in time.

- 1. **A1** and **B1** each initialize the Cryptoki library by calling **C\_Initialize** (the specifics of Cryptoki functions will be explained in Section 0). Note that exactly one call to **C\_Initialize** should be made for each application (as opposed to one call for every thread, for example).
- 2. **A1** opens a R/W session and receives the session handle 7 for the session. Since this is the first session to be opened for **A**, it is a public session.
- 3. **A2** opens a R/O session and receives the session handle 4. Since all of **A**'s existing sessions are public sessions, session 4 is also a public session.
- 4. **A1** attempts to log the SO into session 7. The attempt fails, because if session 7 becomes an SO session, then session 4 does, as well, and R/O SO sessions do not exist. **A1** receives an error code indicating that the existence of a R/O session has blocked this attempt to log in (CKR\_SESSION\_READ\_ONLY\_EXISTS).
- 5. **A2** logs the normal user into session 7. This turns session 7 into a R/W user session, and turns session 4 into a R/O user session. Note that because **A1** and **A2** belong to the same application, they have equal access to all sessions, and therefore, **A2** is able to perform this action.
- 6. **A2** opens a R/W session and receives the session handle 9. Since all of **A**'s existing sessions are user sessions, session 9 is also a user session.
- 7. **A1** closes session 9.
- 8. **B1** attempts to log out session 4. The attempt fails, because **A** and **B** have no access rights to each other's sessions or objects. **B1** receives an error message which indicates that there is no such session handle (CKR\_SESSION\_HANDLE\_INVALID).
- 9. **B2** attempts to close session 4. The attempt fails in precisely the same way as **B1**'s attempt to log out session 4 failed (*i.e.*, **B2** receives a CKR\_SESSION\_HANDLE\_INVALID error code).

- 10. **B1** opens a R/W session and receives the session handle 7. Note that, as far as **B** is concerned, this is the first occurrence of session handle 7. **A**'s session 7 and **B**'s session 7 are completely different sessions.
- 11. **B1** logs the SO into [**B**'s] session 7. This turns **B**'s session 7 into a R/W SO session, and has no effect on either of **A**'s sessions.
- 12. **B2** attempts to open a R/O session. The attempt fails, since **B** already has an SO session open, and R/O SO sessions do not exist. **B1** receives an error message indicating that the existence of an SO session has blocked this attempt to open a R/O session (CKR\_SESSION\_READ\_WRITE\_SO\_EXISTS).
- 13. A1 uses [A's] session 7 to create a session object O1 of some sort and receives the object handle 7. Note that a Cryptoki implementation may or may not support separate spaces of handles for sessions and objects.
- 14. **B1** uses [**B**'s] session 7 to create a token object **O2** of some sort and receives the object handle 7. As with session handles, different applications have no access rights to each other's object handles, and so **B**'s object handle 7 is entirely different from **A**'s object handle 7. Of course, since **B1** is an SO session, it cannot create private objects, and so **O2** must be a public object (if **B1** attempted to create a private object, the attempt would fail with error code CKR\_USER\_NOT\_LOGGED\_IN or CKR\_TEMPLATE\_INCONSISTENT).
- 15. **B2** uses [**B**'s] session 7 to perform some operation to modify the object associated with [**B**'s] object handle 7. This modifies **O2**.
- 16. **A1** uses [**A**'s] session 4 to perform an object search operation to get a handle for **O2**. The search returns object handle 1. Note that **A**'s object handle 1 and **B**'s object handle 7 now point to the same object.
- 17. **A1** attempts to use [A's] session 4 to modify the object associated with [A's] object handle 1. The attempt fails, because A's session 4 is a R/O session, and is therefore incapable of modifying **O2**, which is a token object. **A1** receives an error message indicating that the session is a R/O session (CKR\_SESSION\_READ\_ONLY).
- 18. **A1** uses [**A**'s] session 7 to modify the object associated with [**A**'s] object handle 1. This time, since **A**'s session 7 is a R/W session, the attempt succeeds in modifying **O2**.
- 19. **B1** uses [**B**'s] session 7 to perform an object search operation to find **O1**. Since **O1** is a session object belonging to **A**, however, the search does not succeed.
- 20. **A2** uses [A's] session 4 to perform some operation to modify the object associated with [A's] object handle 7. This operation modifies **O1**.
- 21. **A2** uses [A's] session 7 to destroy the object associated with [A's] object handle 1. This destroys **O2**.
- 22. **B1** attempts to perform some operation with the object associated with [**B**'s] object handle 7. The attempt fails, since there is no longer any such object. **B1** receives an error message indicating that its object handle is invalid (CKR\_OBJECT\_HANDLE\_INVALID).

23. **A1** logs out [**A**'s] session 4. This turns **A**'s session 4 into a R/O public session, and turns **A**'s session 7 into a R/W public session.

- 24. **A1** closes [**A**'s] session 7. This destroys the session object **O1**, which was created by **A**'s session 7.
- 25. **A2** attempt to use [A's] session 4 to perform some operation with the object associated with [A's] object handle 7. The attempt fails, since there is no longer any such object. It returns a CKR\_OBJECT\_HANDLE\_INVALID.
- 26. **A2** executes a call to **C\_CloseAllSessions**. This closes [**A**'s] session 4. At this point, if **A** were to open a new session, the session would not be logged in (*i.e.*, it would be a public session).
- 27. **B2** closes [**B**'s] session 7. At this point, if **B** were to open a new session, the session would not be logged in.
- 28. **A** and **B** each call **C\_Finalize** to indicate that they are done with the Cryptoki library.

### 5.7. Function overview

The Cryptoki API consists of a number of functions, spanning slot and token management and object management, as well as cryptographic functions. These functions are presented in the following table:

Table 8, Summary of Cryptoki Functions

Category	Function	Description
General	C_Initialize	initializes Cryptoki
purpose functions	C_Finalize	clean up miscellaneous Cryptoki-associated resources
	C_GetInfo	obtains general information about Cryptoki
	C_GetFunctionList	obtains entry points of Cryptoki library functions
Slot and token	C_GetSlotList	obtains a list of slots in the system
management	C_GetSlotInfo	obtains information about a particular slot
functions	C_GetTokenInfo	obtains information about a particular token
	C_WaitForSlotEvent	waits for a slot event (token insertion, removal, etc.) to occur
	C_GetMechanismList	obtains a list of mechanisms supported by a token
	C_GetMechanismInfo	obtains information about a particular mechanism
	C_InitToken	initializes a token
	C_InitPIN	initializes the normal user's PIN
	C_SetPIN	modifies the PIN of the current user
Session management	C_OpenSession	opens a connection between an application and a particular token or sets up an application

Category	Function	Description	
functions		callback for token insertion	
	C_CloseSession	closes a session	
	C_CloseAllSessions	closes all sessions with a token	
	C_GetSessionInfo	obtains information about the session	
	C_GetOperationState	obtains the cryptographic operations state of a session	
	C_SetOperationState	sets the cryptographic operations state of a session	
	C_Login	logs into a token	
	C_Logout	logs out from a token	
Object	C_CreateObject	creates an object	
management	C_CopyObject	creates a copy of an object	
functions	C_DestroyObject	destroys an object	
	C_GetObjectSize	obtains the size of an object in bytes	
	C_GetAttributeValue	obtains an attribute value of an object	
	C_SetAttributeValue	modifies an attribute value of an object	
	C_FindObjectsInit	initializes an object search operation	
	C_FindObjects	continues an object search operation	
	C_FindObjectsFinal	finishes an object search operation	
Encryption	C_EncryptInit	initializes an encryption operation	
functions	C_Encrypt	encrypts single-part data	
	C_EncryptUpdate	continues a multiple-part encryption operation	
	C_EncryptFinal	finishes a multiple-part encryption operation	
Decryption	C_DecryptInit	initializes a decryption operation	
functions	C_Decrypt	decrypts single-part encrypted data	
	C_DecryptUpdate	continues a multiple-part decryption operation	
	C_DecryptFinal	finishes a multiple-part decryption operation	
Message	C_DigestInit	initializes a message-digesting operation	
digesting	C_Digest	digests single-part data	
functions	C_DigestUpdate	continues a multiple-part digesting operation	
	C_DigestKey	digests a key	
	C_DigestFinal	finishes a multiple-part digesting operation	

Category	Function	Description
Signing	C_SignInit	initializes a signature operation
and MACing	C_Sign	signs single-part data
functions	C_SignUpdate	continues a multiple-part signature operation
	C_SignFinal	finishes a multiple-part signature operation
	C_SignRecoverInit	initializes a signature operation, where the data can be recovered from the signature
	C_SignRecover	signs single-part data, where the data can be recovered from the signature
Functions for verifying	C_VerifyInit	initializes a verification operation
signatures	C_Verify	verifies a signature on single-part data
and MACs	C_VerifyUpdate	continues a multiple-part verification operation
	C_VerifyFinal	finishes a multiple-part verification operation
	C_VerifyRecoverInit	initializes a verification operation where the data is recovered from the signature
	C_VerifyRecover	verifies a signature on single-part data, where the data is recovered from the signature
		continues simultaneous multiple-part digesting and encryption operations
functions	C_DecryptDigestUpdat e	continues simultaneous multiple-part decryption and digesting operations
	C_SignEncryptUpdate	continues simultaneous multiple-part signature and encryption operations
	C_DecryptVerifyUpdat e	continues simultaneous multiple-part decryption and verification operations
Key	C_GenerateKey	generates a secret key
management	C_GenerateKeyPair	generates a public-key/private-key pair
functions	C_WrapKey	wraps (encrypts) a key
	C_UnwrapKey	unwraps (decrypts) a key
	C_DeriveKey	derives a key from a base key
Random number	C_SeedRandom	mixes in additional seed material to the random
generation functions	C GenerateRandom	number generator generates random data
Parallel function	C_GetFunctionStatus	legacy function which always returns
management	C_Gen unchonoratus	CKR_FUNCTION_NOT_PARALLEL
functions	C_CancelFunction	legacy function which always returns CKR_FUNCTION_NOT_PARALLEL
Callback function		application-supplied function to process notifications from Cryptoki

# 6. Security considerations

As an interface to cryptographic devices, Cryptoki provides a basis for security in a computer or communications system. Two of the particular features of the interface that facilitate such security are the following:

- 1. Access to private objects on the token, and possibly to cryptographic functions and/or certificates on the token as well, requires a PIN. Thus, possessing the cryptographic device that implements the token may not be sufficient to use it; the PIN may also be needed.
- 2. Additional protection can be given to private keys and secret keys by marking them as "sensitive" or "unextractable". Sensitive keys cannot be revealed in plaintext off the token, and unextractable keys cannot be revealed off the token even when encrypted (though they can still be used as keys).

It is expected that access to private, sensitive, or unextractable objects by means other than Cryptoki (e.g., other programming interfaces, or reverse engineering of the device) would be difficult.

If a device does not have a tamper-proof environment or protected memory in which to store private and sensitive objects, the device may encrypt the objects with a master key which is perhaps derived from the user's PIN. The particular mechanism for protecting private objects is left to the device implementation, however.

Based on these features it should be possible to design applications in such a way that the token can provide adequate security for the objects the applications manage.

Of course, cryptography is only one element of security, and the token is only one component in a system. While the token itself may be secure, one must also consider the security of the operating system by which the application interfaces to it, especially since the PIN may be passed through the operating system. This can make it easy for a rogue application on the operating system to obtain the PIN; it is also possible that other devices monitoring communication lines to the cryptographic device can obtain the PIN. Rogue applications and devices may also change the commands sent to the cryptographic device to obtain services other than what the application requested.

It is important to be sure that the system is secure against such attack. Cryptoki may well play a role here; for instance, a token may be involved in the "booting up" of the system.

We note that none of the attacks just described can compromise keys marked "sensitive," since a key that is sensitive will always remain sensitive. Similarly, a key that is unextractable cannot be modified to be extractable.

An application may also want to be sure that the token is "legitimate" in some sense (for a variety of reasons, including export restrictions and basic security). This is outside the scope of the present standard, but it can be achieved by distributing the token with a built-in, certified public/private-key pair, by which the token can prove its identity. The certificate would be signed by an authority (presumably the one indicating that the token is "legitimate") whose public key is known to the application. The application would verify the certificate and

challenge the token to prove its identity by signing a time-varying message with its built-in private key.

Once a normal user has been authenticated to the token, Cryptoki does not restrict which cryptographic operations the user may perform; the user may perform any operation supported by the token. Some tokens may not even require any type of authentication to make use of its cryptographic functions.

## 7. Platform- and compiler-dependent directives for C or C++

There is a large array of Cryptoki-related data types which are defined in the Cryptoki header files. Certain packing- and pointer-related aspects of these types are platform- and compiler-dependent; these aspects are therefore resolved on a platform-by-platform (or compiler-by-compiler) basis outside of the Cryptoki header files by means of preprocessor directives.

This means that when writing C or C++ code, certain preprocessor directives must be issued before including a Cryptoki header file. These directives are described in the remainder of Section 0.

## 7.1. Structure packing

Cryptoki structures are packed to occupy as little space as is possible. In particular, on the Win32 and Win16 platforms, Cryptoki structures should be packed with 1-byte alignment. In a UNIX environment, it may or may not be necessary (or even possible) to alter the byte-alignment of structures.

#### 7.2. Pointer-related macros

Because different platforms and compilers have different ways of dealing with different types of pointers, Cryptoki requires the following 6 macros to be set outside the scope of Cryptoki:

### ♦ CK\_PTR

CK\_PTR is the "indirection string" a given platform and compiler uses to make a pointer to an object. It is used in the following fashion:

```
typedef CK_BYTE CK_PTR CK_BYTE_PTR;
```

### ♦ CK\_DEFINE\_FUNCTION

CK\_DEFINE\_FUNCTION(returnType, name), when followed by a parentheses-enclosed list of arguments and a function definition, defines a Cryptoki API function in a Cryptoki library. returnType is the return type of the function, and name is its name. It is used in the following fashion:

```
CK_DEFINE_FUNCTION(CK_RV, C_Initialize)(
    CK_VOID_PTR pReserved
)
{
    ...
}
```

### ♦ CK\_DECLARE\_FUNCTION

CK\_DECLARE\_FUNCTION(returnType, name), when followed by a parentheses-enclosed list of arguments and a semicolon, declares a Cryptoki API function in a Cryptoki library. returnType is the return type of the function, and name is its name. It is used in the following fashion:

```
CK_DECLARE_FUNCTION(CK_RV, C_Initialize)(
    CK_VOID_PTR pReserved
);
```

## ♦ CK\_DECLARE\_FUNCTION\_POINTER

CK\_DECLARE\_FUNCTION\_POINTER(returnType, name), when followed by a parenthesesenclosed list of arguments and a semicolon, declares a variable or type which is a pointer to a Cryptoki API function in a Cryptoki library. returnType is the return type of the function, and name is its name. It can be used in either of the following fashions to define a function pointer variable, myC\_Initialize, which can point to a C\_Initialize function in a Cryptoki library (note that neither of the following code snippets actually assigns a value to myC\_Initialize):

### ♦ CK\_CALLBACK\_FUNCTION

CK\_CALLBACK\_FUNCTION(returnType, name), when followed by a parentheses-enclosed list of arguments and a semicolon, declares a variable or type which is a pointer to an application callback function that can be used by a Cryptoki API function in a Cryptoki library. returnType is the return type of the function, and name is its name. It can be used in either of the following fashions to define a function pointer variable, myCallback, which can point to an application callback which takes arguments args and returns a CK\_RV (note that neither of the following code snippets actually assigns a value to myCallback):

```
CK_CALLBACK_FUNCTION(CK_RV, myCallback)(args);
or:
    typedef CK_CALLBACK_FUNCTION(CK_RV, myCallbackType)(args);
    myCallbackType myCallback;
```

### ♦ NULL\_PTR

NULL\_PTR is the value of a NULL pointer. In any ANSI C environment—and in many others as well—NULL\_PTR should be defined simply as 0.

## 7.3. Sample platform- and compiler-dependent code

#### 7.3.1. Win32

Developers using Microsoft Developer Studio 5.0 to produce C or C++ code which implements or makes use of a Win32 Cryptoki .dll might issue the following directives before including any Cryptoki header files:

```
#pragma pack(push, cryptoki, 1)

#define CK_PTR *

#define CK_DEFINE_FUNCTION(returnType, name) \
    returnType __declspec(dllexport) name

#define CK_DECLARE_FUNCTION(returnType, name) \
    returnType __declspec(dllimport) name

#define CK_DECLARE_FUNCTION_POINTER(returnType, name) \
    returnType __declspec(dllimport) (* name)

#define CK_CALLBACK_FUNCTION(returnType, name) \
    returnType (* name)

#ifndef NULL_PTR
#define NULL_PTR 0
#endif
```

After including any Cryptoki header files, they might issue the following directives to reset the structure packing to its earlier value:

```
#pragma pack(pop, cryptoki)
```

#### 7.3.2. Win16

Developers using a pre-5.0 version of Microsoft Developer Studio to produce C or C++ code which implements or makes use of a Win16 Cryptoki .dll might issue the following directives before including any Cryptoki header files:

```
#pragma pack(1)
#define CK_PTR far *

#define CK_DEFINE_FUNCTION(returnType, name) \
    returnType __export _far _pascal name

#define CK_DECLARE_FUNCTION(returnType, name) \
    returnType __export _far _pascal name

#define CK_DECLARE_FUNCTION_POINTER(returnType, name) \
    returnType __export _far _pascal (* name)

#define CK_CALLBACK_FUNCTION(returnType, name) \
    returnType _far _pascal (* name)

#ifndef NULL_PTR
```

```
#define NULL_PTR 0
#endif
```

#### 7.3.3. Generic UNIX

Developers performing generic UNIX development might issue the following directives before including any Cryptoki header files:

```
#define CK_PTR *

#define CK_DEFINE_FUNCTION(returnType, name) \
    returnType name

#define CK_DECLARE_FUNCTION(returnType, name) \
    returnType name

#define CK_DECLARE_FUNCTION_POINTER(returnType, name) \
    returnType (* name)

#define CK_CALLBACK_FUNCTION(returnType, name) \
    returnType (* name)

#ifndef NULL_PTR
#define NULL_PTR 0
#endif
```

# 8. General data types

The general Cryptoki data types are described in the following subsections. The data types for holding parameters for various mechanisms, and the pointers to those parameters, are not described here; these types are described with the information on the mechanisms themselves, in Section 0.

A C or C++ source file in a Cryptoki application or library can define all these types (the types described here and the types that are specifically used for particular mechanism parameters) by including the top-level Cryptoki include file, pkcs11.h. pkcs11.h, in turn, includes the other Cryptoki include files, pkcs11t.h and pkcs11f.h. A source file can also include just pkcs11t.h (instead of pkcs11.h); this defines most (but not all) of the types specified here.

When including either of these header files, a source file must specify the preprocessor directives indicated in Section 0.

#### 8.1. General information

Cryptoki represents general information with the following types:

### ♦ CK\_VERSION; CK\_VERSION\_PTR

**CK\_VERSION** is a structure that describes the version of a Cryptoki interface, a Cryptoki library, or an SSL implementation, or the hardware or firmware version of a slot or token. It is defined as follows:

```
typedef struct CK_VERSION {
   CK_BYTE major;
   CK_BYTE minor;
} CK_VERSION;
```

The fields of the structure have the following meanings:

major major version number (the integer portion of the version)minor version number (the hundredths portion of the version)

For version 1.0, major = 1 and minor = 0. For version 2.1, major = 2 and minor = 10. Minor revisions of the Cryptoki standard are always upwardly compatible within the same major version number.

CK\_VERSION\_PTR is a pointer to a CK\_VERSION.

### ♦ CK\_INFO; CK\_INFO\_PTR

**CK\_INFO** provides general information about Cryptoki. It is defined as follows:

```
typedef struct CK_INFO {
   CK_VERSION cryptokiVersion;
   CK_CHAR manufacturerID[32];
   CK_FLAGS flags;
   CK_CHAR libraryDescription[32];
   CK_VERSION libraryVersion;
} CK_INFO;
```

The fields of the structure have the following meanings:

cryptoki Version Cryptoki interface version number, for compatibility with

future revisions of this interface

manufacturerID ID of the Cryptoki library manufacturer. Must be padded

with the blank character (' '). Should not be null-

terminated.

flags bit flags reserved for future versions. Must be zero for this

version

libraryDescription character-string description of the library. Must be padded

with the blank character (' '). Should not be null-

terminated.

library Version Cryptoki library version number

For libraries written to this document, the value of *cryptokiVersion* should be 2.01; the value of *libraryVersion* is the version number of the library software itself.

CK\_INFO\_PTR is a pointer to a CK\_INFO.

## ♦ CK\_NOTIFICATION

**CK\_NOTIFICATION** holds the types of notifications that Cryptoki provides to an application. It is defined as follows:

```
typedef CK_ULONG CK_NOTIFICATION;
```

For this version of Cryptoki, the following types of notifications are defined:

```
#define CKN_SURRENDER 0
```

The notifications have the following meanings:

CKN\_SURRENDER Cryptoki is surrendering the execution of a function

executing in a session so that the application may perform other operations. After performing any desired operations,

the application should indicate to Cryptoki whether to continue or cancel the function (see Section 0).

## 8.2. Slot and token types

Cryptoki represents slot and token information with the following types:

## ♦ CK\_SLOT\_ID; CK\_SLOT\_ID\_PTR

**CK\_SLOT\_ID** is a Cryptoki-assigned value that identifies a slot. It is defined as follows:

```
typedef CK_ULONG CK_SLOT_ID;
```

A list of **CK\_SLOT\_ID**s is returned by **C\_GetSlotList**. A priori, *any* value of **CK\_SLOT\_ID** can be a valid slot identifier—in particular, a system may have a slot identified by the value 0. It need not have such a slot, however.

CK\_SLOT\_ID\_PTR is a pointer to a CK\_SLOT\_ID.

### CK\_SLOT\_INFO; CK\_SLOT\_INFO\_PTR

**CK\_SLOT\_INFO** provides information about a slot. It is defined as follows:

```
typedef struct CK_SLOT_INFO {
   CK_CHAR slotDescription[64];
   CK_CHAR manufacturerID[32];
   CK_FLAGS flags;
   CK_VERSION hardwareVersion;
   CK_VERSION firmwareVersion;
} CK_SLOT_INFO;
```

The fields of the structure have the following meanings:

slotDescription	character-string description of the slot. Must be padded with the blank character (' '). Should $not$ be null-terminated.
manufacturerID	ID of the slot manufacturer. Must be padded with the blank character (' $^{\prime}$ ). Should <i>not</i> be null-terminated.
flags	bits flags that provide capabilities of the slot. The flags are defined below
hardwareVersion	version number of the slot's hardware

version number of the slot's firmware

The following table defines the *flags* field:

firmwareVersion

Table 9, Slot Information Flags

Bit Flag	Mask	Meaning
CKF_TOKEN_PRESENT	0x00000001	TRUE if a token is present in the slot ( <i>e.g.</i> , a device is in the reader)
CKF_REMOVABLE_DEVICE	0x00000002	TRUE if the reader supports removable devices
CKF_HW_SLOT	0x00000004	TRUE if the slot is a hardware slot, as opposed to a software slot implementing a "soft token"

For a given slot, the value of the CKF\_REMOVABLE\_DEVICE flag *never changes*. In addition, if this flag is not set for a given slot, then the CKF\_TOKEN\_PRESENT flag for that slot is *always* set. That is, if a slot does not support a removable device, then that slot always has a token in it.

CK\_SLOT\_INFO\_PTR is a pointer to a CK\_SLOT\_INFO.

### ♦ CK\_TOKEN\_INFO; CK\_TOKEN\_INFO\_PTR

**CK\_TOKEN\_INFO** provides information about a token. It is defined as follows:

```
typedef struct CK TOKEN INFO {
 CK_CHAR label[32];
 CK_CHAR manufacturerID[32];
 CK_CHAR model[16];
 CK_CHAR serialNumber[16];
 CK_FLAGS flags;
 CK_ULONG ulMaxSessionCount;
 CK ULONG ulSessionCount;
 CK_ULONG ulMaxRwSessionCount;
 CK_ULONG ulRwSessionCount;
 CK ULONG ulMaxPinLen;
 CK ULONG ulMinPinLen;
 CK ULONG ulTotalPublicMemory;
 CK_ULONG ulFreePublicMemory;
 CK_ULONG ulTotalPrivateMemory;
 CK_ULONG ulFreePrivateMemory;
 CK_VERSION hardwareVersion;
 CK VERSION firmwareVersion;
 CK_CHAR utcTime[16];
} CK_TOKEN_INFO;
```

The fields of the structure have the following meanings:

application-defined label, assigned during token initialization. Must be padded with the blank character (' '). Should not be null-terminated.
 manufacturerID ID of the device manufacturer. Must be padded with the blank character (' '). Should not be null-terminated.
 model of the device. Must be padded with the blank character (' '). Should not be null-terminated.

serialNumber character-string serial number of the device. Must be

padded with the blank character (' '). Should not be null-

terminated.

flags bit flags indicating capabilities and status of the device as

defined below

ulMaxSessionCount maximum number of sessions that can be opened with the

token at one time by a single application (see note below)

ulSessionCount number of sessions that this application currently has open

with the token (see note below)

ulMaxRwSessionCount maximum number of read/write sessions that can be

opened with the token at one time by a single application

(see note below)

*ulRwSessionCount* number of read/write sessions that this application

currently has open with the token (see note below)

*ulMaxPinLen* maximum length in bytes of the PIN

ulMinPinLen minimum length in bytes of the PIN

ulTotalPublicMemory the total amount of memory on the token in bytes in which

public objects may be stored (see note below)

ulFreePublicMemory the amount of free (unused) memory on the token in bytes

for public objects (see note below)

ulTotalPrivateMemory the total amount of memory on the token in bytes in which

private objects may be stored (see note below)

ulFreePrivateMemory the amount of free (unused) memory on the token in bytes

for private objects (see note below)

hardware Version version number of hardware

firmware Version version number of firmware

utcTime current time as a character-string of length 16, represented

in the format YYYYMMDDhhmmssxx (4 characters for the year; 2 characters each for the month, the day, the hour, the minute, and the second; and 2 additional reserved '0' characters). The value of this field only makes sense for tokens equipped with a clock, as indicated in the token

information flags (see Table 10)

The following table defines the *flags* field:

**Table 10, Token Information Flags** 

Bit Flag	Mask	Meaning
CKF_RNG	0x00000001	TRUE if the token has its own random number generator
CKF_WRITE_PROTECTED	0x00000002	TRUE if the token is write- protected (see below)
CKF_LOGIN_REQUIRED	0x00000004	TRUE if there are some cryptographic functions that a user must be logged in to perform
CKF_USER_PIN_INITIALIZED	0x00000008	TRUE if the normal user's PIN has been initialized
CKF_RESTORE_KEY_NOT_NEEDED	0x00000020	TRUE if a successful save of a session's cryptographic operations state <i>always</i> contains all keys needed to restore the state of the session
CKF_CLOCK_ON_TOKEN	0x00000040	TRUE if token has its own hardware clock
CKF_PROTECTED_AUTHENTICATION_PATH	0x00000100	TRUE if token has a "protected authentication path", whereby a user can log into the token without passing a PIN through the Cryptoki library
CKF_DUAL_CRYPTO_OPERATIONS	0x00000200	TRUE if a single session with the token can perform dual cryptographic operations (see Section 0)

Exactly what the CKF\_WRITE\_PROTECTED flag means is not specified in Cryptoki. An application may be unable to perform certain actions on a write-protected token; these actions can include any of the following, among others:

- Creating/modifying/deleting any object on the token.
- Creating/modifying/deleting a token object on the token.
- Changing the SO's PIN.
- Changing the normal user's PIN.

Note: The fields <code>ulMaxSessionCount</code>, <code>ulSessionCount</code>, <code>ulMaxRwSessionCount</code>, <code>ulTotalPublicMemory</code>, <code>ulFreePublicMemory</code>, <code>ulTotalPrivateMemory</code>, and <code>ulFreePrivateMemory</code> can have the special value <code>CK\_UNAVAILABLE\_INFORMATION</code>, which means that the token and/or library is unable or unwilling to provide that information. In addition, the fields <code>ulMaxSessionCount</code> and <code>ulMaxRwSessionCount</code> can have the special value <code>CK\_EFFECTIVELY\_INFINITE</code>, which means that there is no practical limit on the number of sessions (resp. <code>R/W</code> sessions) an application can have open with the token.

These values are defined as

```
#define CK_UNAVAILABLE_INFORMATION (~0UL)
#define CK_EFFECTIVELY_INFINITE 0
```

It is important to check these fields for these special values. This is particularly true for CK\_EFFECTIVELY\_INFINITE, since an application seeing this value in the *ulMaxSessionCount* or *ulMaxRwSessionCount* field would otherwise conclude that it can't open *any* sessions with the token, which is far from being the case.

The upshot of all this is that the correct way to interpret (for example) the *ulMaxSessionCount* field is something along the lines of the following:

CK\_TOKEN\_INFO\_PTR is a pointer to a CK\_TOKEN\_INFO.

## 8.3. Session types

Cryptoki represents session information with the following types:

## ◆ CK\_SESSION\_HANDLE; CK\_SESSION\_HANDLE\_PTR

**CK\_SESSION\_HANDLE** is a Cryptoki-assigned value that identifies a session. It is defined as follows:

```
typedef CK_ULONG CK_SESSION_HANDLE;
```

Valid session handles in Cryptoki always have nonzero values. For developers' convenience, Cryptoki defines the following symbolic value:

```
#define CK_INVALID_HANDLE (
```

CK\_SESSION\_HANDLE\_PTR is a pointer to a CK\_SESSION\_HANDLE.

### ♦ CK\_USER\_TYPE

**CK\_USER\_TYPE** holds the types of Cryptoki users described in Section 0. It is defined as follows:

```
typedef CK_ULONG CK_USER_TYPE;
```

For this version of Cryptoki, the following types of users are defined:

```
#define CKU_SO 0
#define CKU_USER 1
```

### **◆ CK STATE**

CK\_STATE holds the session state, as described in Sections 0 and 0. It is defined as follows:

```
typedef CK_ULONG CK_STATE;
```

For this version of Cryptoki, the following session states are defined:

```
#define CKS_RO_PUBLIC_SESSION 0
#define CKS_RO_USER_FUNCTIONS 1
#define CKS_RW_PUBLIC_SESSION 2
#define CKS_RW_USER_FUNCTIONS 3
#define CKS_RW_SO_FUNCTIONS 4
```

### ♦ CK\_SESSION\_INFO; CK\_SESSION\_INFO\_PTR

CK\_SESSION\_INFO provides information about a session. It is defined as follows:

```
typedef struct CK_SESSION_INFO {
   CK_SLOT_ID slotID;
   CK_STATE state;
   CK_FLAGS flags;
   CK_ULONG ulDeviceError;
} CK_SESSION_INFO;
```

The fields of the structure have the following meanings:

slotID ID of the slot that interfaces with the token
 state the state of the session
 flags bit flags that define the type of session; the flags are defined below
 ulDeviceError an error code defined by the cryptographic device. Used for errors not covered by Cryptoki.

The following table defines the *flags* field:

**Table 11, Session Information Flags** 

Bit Flag	Mask	Meaning
CKF_RW_SESSION	0x00000002	TRUE if the session is read/write; FALSE if
		the session is read-only
CKF_SERIAL_SESSION	0x00000004	This flag is provided for backward compatibility, and should always be set to TRUE

CK\_SESSION\_INFO\_PTR is a pointer to a CK\_SESSION\_INFO.

### 8.4. Object types

Cryptoki represents object information with the following types:

# ◆ CK\_OBJECT\_HANDLE; CK\_OBJECT\_HANDLE\_PTR

**CK\_OBJECT\_HANDLE** is a token-specific identifier for an object. It is defined as follows:

```
typedef CK_ULONG CK_OBJECT_HANDLE;
```

When an object is created or found on a token by an application, Cryptoki assigns it an object handle for that application's sessions to use to access it. A particular object on a token does not necessarily have a handle which is fixed for the lifetime of the object; however, if a particular

session can use a particular handle to access a particular object, then that session will continue to be able to use that handle to access that object as long as the session continues to exist, the object continues to exist, and the object continues to be accessible to the session.

*Valid object handles in Cryptoki always have nonzero values.* For developers' convenience, Cryptoki defines the following symbolic value:

```
#define CK_INVALID_HANDLE (
```

CK\_OBJECT\_HANDLE\_PTR is a pointer to a CK\_OBJECT\_HANDLE.

## ♦ CK\_OBJECT\_CLASS; CK\_OBJECT\_CLASS\_PTR

**CK\_OBJECT\_CLASS** is a value that identifies the classes (or types) of objects that Cryptoki recognizes. It is defined as follows:

```
typedef CK_ULONG CK_OBJECT_CLASS;
```

For this version of Cryptoki, the following classes of objects are defined:

Object classes CKO\_VENDOR\_DEFINED and above are permanently reserved for token vendors. For interoperability, vendors should register their object classes through the PKCS process.

CK\_OBJECT\_CLASS\_PTR is a pointer to a CK\_OBJECT\_CLASS.

### ♦ CK\_KEY\_TYPE

**CK\_KEY\_TYPE** is a value that identifies a key type. It is defined as follows:

```
typedef CK_ULONG CK_KEY_TYPE;
```

For this version of Cryptoki, the following key types are defined:

#define	CKK RSA	0x00000000
	CKK DSA	0x00000001
	<b>—</b>	
#define	CKK_DH	$0 \times 000000002$
#define	CKK_ECDSA	0x00000003
#define	CKK_KEA	$0 \times 00000005$
#define	CKK_GENERIC_SECRET	0x0000010
#define	CKK_RC2	0x00000011
#define	CKK_RC4	0x00000012
#define	CKK_DES	$0 \times 00000013$
#define	CKK_DES2	$0 \times 00000014$
#define	CKK_DES3	0x0000015
#define	CKK CAST	0x00000016

#define	CKK_CAST3	$0 \times 00000017$
#define	CKK_CAST5	0x0000018
#define	CKK_CAST128	0x0000018
#define	CKK_RC5	0x0000019
#define	CKK_IDEA	0x000001A
#define	CKK_SKIPJACK	0x000001B
#define	CKK_BATON	0x000001C
#define	CKK_JUNIPER	0x000001D
#define	CKK_CDMF	0x000001E
#define	CKK_VENDOR_DEFINED	0x800000000

Key types CKK\_VENDOR\_DEFINED and above are permanently reserved for token vendors. For interoperability, vendors should register their key types through the PKCS process.

## ◆ CK\_CERTIFICATE\_TYPE

CK\_CERTIFICATE\_TYPE is a value that identifies a certificate type. It is defined as follows:

```
typedef CK_ULONG CK_CERTIFICATE_TYPE;
```

For this version of Cryptoki, the following certificate types are defined:

Certificate types CKC\_VENDOR\_DEFINED and above are permanently reserved for token vendors. For interoperability, vendors should register their certificate types through the PKCS process.

### ♦ CK\_ATTRIBUTE\_TYPE

CK\_ATTRIBUTE\_TYPE is a value that identifies an attribute type. It is defined as follows:

```
typedef CK_ULONG CK_ATTRIBUTE_TYPE;
```

For this version of Cryptoki, the following attribute types are defined:

CKA_CLASS	0x00000000
CKA_TOKEN	0x0000001
CKA_PRIVATE	0x00000002
CKA_LABEL	0x0000003
CKA_APPLICATION	0x0000010
CKA_VALUE	0x0000011
CKA_CERTIFICATE_TYPE	$0 \times 000000080$
CKA_ISSUER	0x00000081
CKA_SERIAL_NUMBER	0x00000082
CKA_KEY_TYPE	0x0000100
CKA_SUBJECT	0x0000101
CKA_ID	0x00000102
CKA_SENSITIVE	0x0000103
CKA_ENCRYPT	0x00000104
CKA_DECRYPT	0x00000105
CKA_WRAP	0x0000106
CKA_UNWRAP	$0 \times 00000107$
	CKA_TOKEN CKA_PRIVATE CKA_LABEL CKA_APPLICATION CKA_VALUE CKA_CERTIFICATE_TYPE CKA_ISSUER CKA_SERIAL_NUMBER CKA_KEY_TYPE CKA_SUBJECT CKA_ID CKA_SENSITIVE CKA_ENCRYPT CKA_DECRYPT CKA_WRAP

```
0x0000108
#define CKA_SIGN
#define CKA_SIGN_RECOVER
                                   0x00000109
#define CKA_VERIFY
                                   0x000010A
#define CKA_VERIFY_RECOVER
                                 0x0000010B
#define CKA_DERIVE
                                   0x0000010C
#define CKA_START_DATE
                                  0 \times 00000110
#define CKA_END_DATE
                                  0 \times 00000111
#define CKA_MODULUS
                                   0x00000120
#define CKA_MODULUS_BITS
#define CKA_PUBLIC_EXPONENT
                                   0 \times 00000121
                                   0x00000122
                                   0x00000123
#define CKA_PRIVATE_EXPONENT
#define CKA_PRIME_1
                                   0 \times 00000124
#define CKA_PRIME_2
                                   0 \times 00000125
#define CKA_EXPONENT_1
#define CKA_EXPONENT_2
                                   0 \times 00000126
                                   0 \times 00000127
#define CKA_COEFFICIENT
                                  0x00000128
#define CKA_PRIME
                                  0 \times 00000130
#define CKA_SUBPRIME
                                 0 \times 00000131
#define CKA BASE
                                 0 \times 00000132
                                0x00000160
#define CKA VALUE BITS
#define CKA_VALUE_LEN
                                 0x00000161
#define CKA_VALUE_LEN
#define CKA_EXTRACTABLE
                                 0x00000162
#define CKA_LOCAL
                                   0x00000163
#define CKA_NEVER_EXTRACTABLE 0x00000164
#define CKA_ALWAYS_SENSITIVE 0x00000165
#define CKA_MODIFIABLE
                                   0x00000170
#define CKA_ECDSA_PARAMS
                                   0x00000180
#define CKA_EC_POINT
                                   0 \times 00000181
#define CKA_VENDOR_DEFINED
                                   0x80000000
```

Section 0 defines the attributes for each object class. Attribute types **CKA\_VENDOR\_DEFINED** and above are permanently reserved for token vendors. For interoperability, vendors should register their attribute types through the PKCS process.

### ♦ CK\_ATTRIBUTE; CK\_ATTRIBUTE\_PTR

**CK\_ATTRIBUTE** is a structure that includes the type, value, and length of an attribute. It is defined as follows:

```
typedef struct CK_ATTRIBUTE {
   CK_ATTRIBUTE_TYPE type;
   CK_VOID_PTR pValue;
   CK_ULONG ulValueLen;
} CK_ATTRIBUTE;
```

The fields of the structure have the following meanings:

*type* the attribute type

*pValue* pointer to the value of the attribute

ulValueLen length in bytes of the value

If an attribute has no value, then ulValueLen = 0, and the value of pValue is irrelevant. An array of **CK\_ATTRIBUTE**s is called a "template" and is used for creating, manipulating and

searching for objects. The order of the attributes in a template *never* matters, even if the template contains vendor-specific attributes. Note that *pValue* is a "void" pointer, facilitating the passing of arbitrary values. Both the application and Cryptoki library must ensure that the pointer can be safely cast to the expected type (*i.e.*, without word-alignment errors).

CK\_ATTRIBUTE\_PTR is a pointer to a CK\_ATTRIBUTE.

#### ◆ CK DATE

**CK\_DATE** is a structure that defines a date. It is defined as follows:

```
typedef struct CK_DATE {
   CK_CHAR year[4];
   CK_CHAR month[2];
   CK_CHAR day[2];
} CK_DATE;
```

The fields of the structure have the following meanings:

```
year the year ("1900" - "9999")

month the month ("01" - "12")

day the day ("01" - "31")
```

The fields hold numeric characters from the character set in Table 3, not the literal byte values.

### 8.5. Data types for mechanisms

Cryptoki supports the following types for describing mechanisms and parameters to them:

### ◆ CK\_MECHANISM\_TYPE; CK\_MECHANISM\_TYPE\_PTR

CK\_MECHANISM\_TYPE is a value that identifies a mechanism type. It is defined as follows:

```
typedef CK_ULONG CK_MECHANISM_TYPE;
```

For Cryptoki Version 2.01, the following mechanism types are defined:

```
#define CKM_RSA_PKCS_KEY_PAIR_GEN
                                          0x0000000
#define CKM_RSA_PKCS
                                          0x0000001
#define CKM_RSA_9796
                                          0x00000002
#define CKM_RSA_X_509
                                          0x0000003
#define CKM MD2 RSA PKCS
                                          0x0000004
#define CKM_MD5_RSA_PKCS
                                          0x0000005
#define CKM_SHA1_RSA_PKCS
                                          0 \times 000000006
#define CKM_DSA_KEY_PAIR_GEN
                                          0x0000010
#define CKM_DSA
                                          0 \times 00000011
#define CKM_DSA_SHA1
                                          0 \times 00000012
#define CKM_DH_PKCS_KEY_PAIR_GEN
                                          0 \times 00000020
#define CKM_DH_PKCS_DERIVE
                                          0 \times 000000021
#define CKM_RC2_KEY_GEN
                                          0 \times 00000100
```

	CKM_RC2_ECB	$0 \times 00000101$
	CKM_RC2_CBC	$0 \times 00000102$
#define	CKM_RC2_MAC	$0 \times 00000103$
#define	CKM_RC2_MAC_GENERAL	$0 \times 00000104$
#define	CKM_RC2_CBC_PAD	0x00000105
#define	CKM_RC4_KEY_GEN	0x00000110
	CKM RC4	0x00000111
	CKM_DES_KEY_GEN	0x00000120
	CKM_DES_ECB	$0 \times 00000121$
	CKM_DES_ECB CKM_DES_CBC	$0 \times 00000121$
	CKM_DES_CBC CKM_DES_MAC	$0 \times 000000122$
**	CKM_DES_MAC_GENERAL	0x00000124
	CKM_DES_CBC_PAD	0x00000125
	CKM_DES2_KEY_GEN	$0 \times 00000130$
	CKM_DES3_KEY_GEN	0x00000131
	CKM_DES3_ECB	$0 \times 00000132$
	CKM_DES3_CBC	$0 \times 00000133$
#define	CKM_DES3_MAC	0x00000134
#define	CKM_DES3_MAC_GENERAL	0x00000135
#define	CKM_DES3_CBC_PAD	0x00000136
	CKM_CDMF_KEY_GEN	0x00000140
	CKM CDMF ECB	0x00000141
	CKM_CDMF_CBC	$0 \times 00000112$
	CKM_CDMF_MAC	$0 \times 00000112$
	CKM_CDMF_MAC GENERAL	$0 \times 00000143$ $0 \times 00000144$
		$0 \times 00000144$
	CKM_CDMF_CBC_PAD	
	CKM_MD2	0x00000200
	CKM_MD2_HMAC	$0 \times 00000201$
	CKM_MD2_HMAC_GENERAL	$0 \times 00000202$
	CKM_MD5	0x00000210
	CKM_MD5_HMAC	$0 \times 00000211$
	CKM_MD5_HMAC_GENERAL	$0 \times 00000212$
	CKM_SHA_1	$0 \times 00000220$
#define	CKM_SHA_1_HMAC	$0 \times 00000221$
	CKM_SHA_1_HMAC_GENERAL	0x00000222
#define	CKM CAST KEY GEN	0x00000300
	CKM CAST ECB	$0 \times 00000301$
	CKM_CAST_CBC	0x00000302
	CKM_CAST_MAC	0x00000302
	CKM_CAST_MAC_GENERAL	$0 \times 00000303$
	CKM CAST CBC PAD	0x00000304
	CKM_CAST_CBC_FAD  CKM_CAST3_KEY_GEN	$0 \times 00000303$
#define		
	CKM_CAST3_ECB	0x00000311
	CKM_CAST3_CBC	0x00000312
	CKM_CAST3_MAC	0x00000313
	CKM_CAST3_MAC_GENERAL	$0 \times 00000314$
	CKM_CAST3_CBC_PAD	$0 \times 00000315$
	CKM_CAST5_KEY_GEN	$0 \times 00000320$
	CKM_CAST128_KEY_GEN	$0 \times 00000320$
#define	CKM_CAST5_ECB	0x00000321
#define	CKM_CAST128_ECB	0x00000321
#define	CKM_CAST5_CBC	0x00000322
	CKM_CAST128_CBC	0x00000322
	CKM_CAST5_MAC	0x00000323
	CKM_CAST128_MAC	0x00000323
	CKM_CAST5_MAC_GENERAL	$0 \times 00000323$
	CKM_CAST128_MAC_GENERAL	0x00000321
	CKM_CAST5_CBC_PAD	0x00000324
	CKM_CAST128_CBC_PAD	$0 \times 000000325$
	CKM_CASTIZ6_CBC_PAD CKM_RC5_KEY_GEN	$0 \times 0 0 0 0 0 3 2 5$ $0 \times 0 0 0 0 0 3 3 0$
#der Tije	CKI-TCO KET GEN	0200000330

#define	CKM_RC5_ECB	$0 \times 00000331$
• • • • • • • • • • • • • • • • • • • •	CKM_RC5_CBC	$0 \times 00000332$
	CKM_RC5_MAC	$0 \times 00000333$
#define	CKM_RC5_MAC_GENERAL	$0 \times 00000334$
#define	CKM_RC5_CBC_PAD	0x00000335
#define	CKM_IDEA_KEY_GEN	$0 \times 00000340$
#define	CKM_IDEA_ECB	$0 \times 00000341$
#define	CKM_IDEA_CBC	0x00000342
#define	CKM IDEA MAC	0x00000343
#define	CKM_IDEA_MAC_GENERAL	0x00000344
#define	CKM_IDEA_CBC_PAD	0x00000345
#define	CKM_GENERIC_SECRET_KEY_GEN	0x00000350
	CKM_CONCATENATE_BASE_AND_KEY	0x00000360
	CKM_CONCATENATE_BASE_AND_DATA	0x00000362
	CKM_CONCATENATE_DATA_AND_BASE	0x00000362
	CKM_XOR_BASE_AND_DATA	0x00000363
	CKM_EXTRACT_KEY_FROM_KEY	$0 \times 00000361$
	CKM_SSL3_PRE_MASTER_KEY_GEN	$0 \times 00000303$
	CKM_SSL3_PRE_MASTER_RET_GEN CKM SSL3 MASTER KEY DERIVE	
		$0 \times 00000371$
#define		$0 \times 00000372$
#define	CKM_SSL3_MD5_MAC	$0 \times 00000380$
	CKM_SSL3_SHA1_MAC	0x00000381
	CKM_MD5_KEY_DERIVATION	0x00000390
	CKM_MD2_KEY_DERIVATION	$0 \times 00000391$
	CKM_SHA1_KEY_DERIVATION	$0 \times 00000392$
	CKM_PBE_MD2_DES_CBC	0x000003A0
	CKM_PBE_MD5_DES_CBC	$0 \times 000003 A1$
	CKM_PBE_MD5_CAST_CBC	$0 \times 000003 A2$
#define	CKM_PBE_MD5_CAST3_CBC	0x000003A3
#define	CKM_PBE_MD5_CAST5_CBC	0x000003A4
#define	CKM_PBE_MD5_CAST128_CBC	0x000003A4
#define	CKM_PBE_SHA1_CAST5_CBC	0x000003A5
#define	CKM_PBE_SHA1_CAST128_CBC	0x000003A5
	CKM_PBE_SHA1_RC4_128	0x000003A6
	CKM_PBE_SHA1_RC4_40	0x000003A7
	CKM_PBE_SHA1_DES3_EDE_CBC	0x000003A8
	CKM_PBE_SHA1_DES2_EDE_CBC	0x000003A9
	CKM_PBE_SHA1_RC2_128_CBC	0x000003AA
	CKM_PBE_SHA1_RC2_40_CBC	0x000003AA
	CKM_PBA_SHA1_WITH_SHA1_HMAC	0x000003AB
	CKM_KEY_WRAP_LYNKS	$0 \times 000000300$
	CKM_KEY_WRAP_SET_OAEP	0x00000401
#define	CKM_SKIPJACK_KEY_GEN	0x00001000
#define	CKM_SKIPJACK_ECB64	0x00001001
#define	CKM_SKIPJACK_CBC64	0x00001002
#define	CKM_SKIPJACK_OFB64	0x00001003
#define	CKM_SKIPJACK_CFB64	$0 \times 00001004$
#define	CKM_SKIPJACK_CFB32	$0 \times 00001005$
#define	CKM_SKIPJACK_CFB16	0x00001006
#define	CKM_SKIPJACK_CFB8	$0 \times 00001007$
#define	CKM_SKIPJACK_WRAP	0x00001008
#define	CKM_SKIPJACK_PRIVATE_WRAP	0x00001009
#define	CKM_SKIPJACK_RELAYX	0x0000100a
#define	CKM_KEA_KEY_PAIR_GEN	0x00001010
#define	CKM_KEA_KEY_DERIVE	0x00001011
#define	CKM_FORTEZZA_TIMESTAMP	0x00001020
#define	CKM_BATON_KEY_GEN	0x00001030
#define	CKM_BATON_ECB128	0x00001031
#define	CKM_BATON_ECB96	$0 \times 00001032$
#define	CKM_BATON_CBC128	$0 \times 00001032$
,,		31100001000

#define	CKM_BATON_COUNTER	$0 \times 00001034$
#define	CKM_BATON_SHUFFLE	$0 \times 00001035$
#define	CKM_BATON_WRAP	0x00001036
#define	CKM_ECDSA_KEY_PAIR_GEN	$0 \times 00001040$
#define	CKM_ECDSA	$0 \times 00001041$
#define	CKM_ECDSA_SHA1	$0 \times 00001042$
#define	CKM_JUNIPER_KEY_GEN	0x00001060
#define	CKM_JUNIPER_ECB128	0x00001061
#define	CKM_JUNIPER_CBC128	0x00001062
#define	CKM_JUNIPER_COUNTER	0x00001063
#define	CKM_JUNIPER_SHUFFLE	$0 \times 00001064$
#define	CKM_JUNIPER_WRAP	$0 \times 00001065$
#define	CKM_FASTHASH	0x00001070
#define	CKM_VENDOR_DEFINED	$0 \times 800000000$

Mechanism types CKM\_VENDOR\_DEFINED and above are permanently reserved for token vendors. For interoperability, vendors should register their mechanism types through the PKCS process.

CK\_MECHANISM\_TYPE\_PTR is a pointer to a CK\_MECHANISM\_TYPE.

### ◆ CK\_MECHANISM; CK\_MECHANISM\_PTR

**CK\_MECHANISM** is a structure that specifies a particular mechanism and any parameters it requires. It is defined as follows:

```
typedef struct CK_MECHANISM {
   CK_MECHANISM_TYPE mechanism;
   CK_VOID_PTR pParameter;
   CK_ULONG ulParameterLen;
} CK_MECHANISM;
```

The fields of the structure have the following meanings:

*mechanism* the type of mechanism

*pParameter* pointer to the parameter if required by the mechanism

*ulParameterLen* length in bytes of the parameter

Note that *pParameter* is a "void" pointer, facilitating the passing of arbitrary values. Both the application and the Cryptoki library must ensure that the pointer can be safely cast to the expected type (*i.e.*, without word-alignment errors).

CK\_MECHANISM\_PTR is a pointer to a CK\_MECHANISM.

### ♦ CK\_MECHANISM\_INFO; CK\_MECHANISM\_INFO\_PTR

**CK\_MECHANISM\_INFO** is a structure that provides information about a particular mechanism. It is defined as follows:

```
typedef struct CK_MECHANISM_INFO {
   CK_ULONG ulMinKeySize;
   CK_ULONG ulMaxKeySize;
   CK_FLAGS flags;
} CK_MECHANISM_INFO;
```

The fields of the structure have the following meanings:

ulMinKeySize the minimum size of the key for the mechanism (whether

this is measured in bits or in bytes is mechanism-

dependent)

ulMaxKeySize the maximum size of the key for the mechanism (whether

this is measured in bits or in bytes is mechanism-

dependent)

flags bit flags specifying mechanism capabilities

For some mechanisms, the *ulMinKeySize* and *ulMaxKeySize* fields have meaningless values.

The following table defines the *flags* field:

**Table 12, Mechanism Information Flags** 

Bit Flag	Mask	Meaning	
CKF_HW	0x00000001	TRUE if the mechanism is performed by the device; FALSE if the mechanism is performed in software	
CKF_ENCRYPT	0x00000100	TRUE if the mechanism can be used with C_EncryptInit	
CKF_DECRYPT	0x00000200	TRUE if the mechanism can be used with C_DecryptInit	
CKF_DIGEST	0x00000400	TRUE if the mechanism can be used with C_DigestInit	
CKF_SIGN	0x00000800	TRUE if the mechanism can be used with C_SignInit	
CKF_SIGN_RECOVER	0x00001000	TRUE if the mechanism can be used with C_SignRecoverInit	
CKF_VERIFY	0x00002000	TRUE if the mechanism can be used with C_VerifyInit	
CKF_VERIFY_RECOVER	0x00004000	TRUE if the mechanism can be used with C_VerifyRecoverInit	
CKF_GENERATE	0x00008000	TRUE if the mechanism can be used with C_GenerateKey	
CKF_GENERATE_KEY_PAIR	0x00010000	TRUE if the mechanism can be used with C_GenerateKeyPair	
CKF_WRAP	0x00020000	TRUE if the mechanism can be used with C_WrapKey	
CKF_UNWRAP	0x00040000	TRUE if the mechanism can be used with C_UnwrapKey	
CKF_DERIVE	0x00080000	TRUE if the mechanism can be used with C_DeriveKey	
CKF_EXTENSION	0x80000000	TRUE if there is an extension to the flags; FALSE if no extensions. Must be FALSE for this version.	

CK\_MECHANISM\_INFO\_PTR is a pointer to a CK\_MECHANISM\_INFO.

## 8.6. Function types

Cryptoki represents information about functions with the following data types:

# ♦ CK\_RV

 $\label{eq:ck_RV} \textbf{CK\_RV} \text{ is a value that identifies the return value of a Cryptoki function. It is defined as follows:} \\ \texttt{typedef} \text{ CK\_ULONG CK\_RV;}$ 

For this version of Cryptoki, the following return values are defined:

#define		$0 \times 000000000$
#define	CKR_CANCEL	$0 \times 00000001$
	CKR_HOST_MEMORY	$0 \times 000000002$
	CKR_SLOT_ID_INVALID	0x00000003
	CKR_GENERAL_ERROR	$0 \times 000000005$
	CKR_FUNCTION_FAILED	0x00000006
#define	CKR_ARGUMENTS_BAD	0x00000007
#define	CKR_NO_EVENT	0x00000008
#define	CKR_NEED_TO_CREATE_THREADS	0x00000009
#define	CKR_CANT_LOCK	0x000000A
	CKR_ATTRIBUTE_READ_ONLY	$0 \times 00000010$
#define	CKR_ATTRIBUTE_SENSITIVE	$0 \times 00000011$
#define	CKR_ATTRIBUTE_TYPE_INVALID	$0 \times 00000012$
#define	CKR_ATTRIBUTE_SENSITIVE CKR_ATTRIBUTE_TYPE_INVALID CKR_ATTRIBUTE_VALUE_INVALID CKR_DATA_INVALID CKR_DATA_LEN_RANGE CKR_DEVICE_ERROR CKR_DEVICE_MEMORY	0x00000013
#define	CKR_DATA_INVALID	$0 \times 00000020$
#define	CKR_DATA_LEN_RANGE	$0 \times 00000021$
#define	CKR_DEVICE_ERROR	$0 \times 00000030$
#define	CKR_DEVICE_MEMORY	0x0000031
		$0 \times 00000032$
#define	CKR_ENCRYPTED_DATA_INVALID CKR_ENCRYPTED_DATA_LEN_RANGE	$0 \times 00000040$
#define	CKR_ENCRYPTED_DATA_LEN_RANGE	$0 \times 000000041$
#define	CKR_FUNCTION_CANCELED	$0 \times 00000050$
#define	CKR_FUNCTION_NOT_PARALLEL	0x00000051
	CKR_FUNCTION_NOT_SUPPORTED	$0 \times 000000054$
	CKR KEY HANDLE INVALID	0x00000060
	CKR KEY SIZE RANGE	0x00000062
	CKR_KEY_TYPE_INCONSISTENT	0x00000063
	CKR_KEY_NOT_NEEDED	$0 \times 000000064$
	CKR_KEY_CHANGED	0x00000065
	CKR_KEY_NEEDED	0x00000066
" 1 C'	G	0x00000067
#define	CKR_KEY_INDIGESTIBLE CKR_KEY_FUNCTION_NOT_PERMITTED	0x00000068
#define	CKR_KEY_NOT_WRAPPABLE	0x00000069
		0x0000006A
#define	CKR_KEY_UNEXTRACTABLE CKR_MECHANISM_INVALID CKR_MECHANISM_PARAM_INVALID CKR_OBJECT_HANDLE_INVALID CKR_OPERATION_ACTIVE	0x00000070
#define	CKR MECHANISM PARAM INVALID	0x00000071
#define	CKR OBJECT HANDLE INVALID	0x00000082
#define	CKR_OPERATION_ACTIVE	0x00000090
	CKR_OPERATION_NOT_INITIALIZED	0x00000091
#define	CKR_PIN_INCORRECT	0x000000A0
	CKR_PIN_INVALID	0x000000A1
	CKR_PIN_LEN_RANGE	0x000000A2
	CKR_PIN_EXPIRED	0x000000A3
	CKR_PIN_LOCKED	0x000000A4
	CKR SESSION CLOSED	0x000000B0
	CKR_SESSION_COUNT	0x000000B1
	CKR_SESSION_HANDLE_INVALID	0x000000B3
	CKR_SESSION_PARALLEL_NOT_SUPPORTED	0x000000B4
	CKR_SESSION_READ_ONLY	0x000000B5
	CKR SESSION EXISTS	0x000000B6
	CKR SESSION READ ONLY EXISTS	0x000000B7
	CKR_SESSION_READ_WRITE_SO_EXISTS	0x000000B8
	CKR SIGNATURE INVALID	0x000000E0
	CKR_SIGNATURE_LEN_RANGE	0x000000C1
	CKR_TEMPLATE_INCOMPLETE	0x000000D0
	CKR_TEMPLATE_INCONSISTENT	0x000000D0
	CKR_TOKEN_NOT_PRESENT	0x000000E0
	CKR_TOKEN_NOT_RECOGNIZED	0x000000E0
MACTITIE	CIGIT_TOKEIN_INOT_KECOGNITHED	070000001

```
0x000000E2
#define CKR_TOKEN_WRITE_PROTECTED
#define CKR_UNWRAPPING_KEY_HANDLE_INVALID
                                                 0x00000F0
#define CKR_UNWRAPPING_KEY_SIZE_RANGE
                                                 0x00000F1
#define CKR_UNWRAPPING_KEY_TYPE_INCONSISTENT 0x000000F2
#define CKR_USER_ALREADY_LOGGED_IN
                                                 0 \times 00000100
#define CKR_USER_NOT_LOGGED_IN
                                                 0 \times 00000101
#define CKR_USER_PIN_NOT_INITIALIZED
                                                 0x00000102
#define CKR_USER_TYPE_INVALID
                                                 0x00000103
#define CKR USER ANOTHER ALREADY LOGGED IN
                                                 0x00000104
#define CKR_USER_TOO_MANY_TYPES
                                                 0x0000105
#define CKR_WRAPPED_KEY_INVALID
                                                 0x00000110
#define CKR WRAPPED KEY LEN RANGE
                                                 0 \times 00000112
#define CKR_WRAPPING_KEY_HANDLE_INVALID
                                                 0 \times 00000113
#define CKR_WRAPPING_KEY_SIZE_RANGE
                                                 0 \times 00000114
#define CKR_WRAPPING_KEY_TYPE_INCONSISTENT
                                                 0 \times 00000115
#define CKR_RANDOM_SEED_NOT_SUPPORTED
                                                 0 \times 00000120
#define CKR RANDOM NO RNG
                                                 0 \times 00000121
#define CKR_BUFFER_TOO_SMALL
                                                 0 \times 00000150
#define CKR SAVED STATE INVALID
                                                 0x00000160
#define CKR INFORMATION SENSITIVE
                                                 0x00000170
#define CKR_STATE_UNSAVEABLE
                                                 0x0000180
#define CKR CRYPTOKI NOT INITIALIZED
                                                 0x00000190
#define CKR_CRYPTOKI_ALREADY_INITIALIZED
                                                 0x00000191
#define CKR_MUTEX_BAD
                                                 0x00001A0
#define CKR_MUTEX_NOT_LOCKED
                                                 0 \times 000001 \text{A}1
#define CKR_VENDOR_DEFINED
                                                 0x80000000
```

Section 0 defines the meaning of each **CK\_RV** value. Return values **CKR\_VENDOR\_DEFINED** and above are permanently reserved for token vendors. For interoperability, vendors should register their return values through the PKCS process.

### ♦ CK\_NOTIFY

**CK\_NOTIFY** is the type of a pointer to a function used by Cryptoki to perform notification callbacks. It is defined as follows:

```
typedef CK_CALLBACK_FUNCTION(CK_RV, CK_NOTIFY)(
    CK_SESSION_HANDLE hSession,
    CK_NOTIFICATION event,
    CK_VOID_PTR pApplication
);
```

The arguments to a notification callback function have the following meanings:

hSession The handle of the session performing the callback
 event The type of notification callback
 pApplication An application-defined value. This is the same value as was passed to C\_OpenSession to open the session performing the callback

# ♦ CK\_C\_XXX

Cryptoki also defines an entire family of other function pointer types. For each function C\_XXX in the Cryptoki API (there are 68 such functions in Cryptoki Version 2.01; see Section 0 for detailed information about each of them), Cryptoki defines a type CK\_C\_XXX, which is a pointer to a function with the same arguments and return value as C\_XXX has. An appropriately-set variable of type CK\_C\_XXX may be used by an application to call the Cryptoki function C\_XXX.

# ♦ CK\_FUNCTION\_LIST; CK\_FUNCTION\_LIST\_PTR; CK\_FUNCTION\_LIST\_PTR\_PTR

**CK\_FUNCTION\_LIST** is a structure which contains a Cryptoki version and a function pointer to each function in the Cryptoki API. It is defined as follows:

```
typedef struct CK_FUNCTION_LIST {
 CK_VERSION version;
 CK_C_Initialize C_Initialize;
 CK_C_Finalize C_Finalize;
 CK_C_GetInfo C_GetInfo;
 CK_C_GetFunctionList C_GetFunctionList;
 CK_C_GetSlotList C_GetSlotList;
 CK_C_GetSlotInfo C_GetSlotInfo;
 CK_C_GetTokenInfo C_GetTokenInfo;
 CK_C_GetMechanismList C_GetMechanismList;
 CK_C_GetMechanismInfo C_GetMechanismInfo;
 CK_C_InitToken C_InitToken;
 CK_C_InitPIN C_InitPIN;
 CK_C_SetPIN C_SetPIN;
 CK_C_OpenSession C_OpenSession;
 CK_C_CloseSession C_CloseSession;
 CK_C_CloseAllSessions C_CloseAllSessions;
 CK_C_GetSessionInfo C_GetSessionInfo;
 CK_C_GetOperationState C_GetOperationState;
 CK_C_SetOperationState C_SetOperationState;
 CK_C_Login C_Login;
 CK_C_Logout C_Logout;
 CK_C_CreateObject C_CreateObject;
 CK_C_CopyObject C_CopyObject;
 CK_C_DestroyObject C_DestroyObject;
 CK_C_GetObjectSize C_GetObjectSize;
 CK_C_GetAttributeValue C_GetAttributeValue;
 CK_C_SetAttributeValue C_SetAttributeValue;
 CK_C_FindObjectsInit C_FindObjectsInit;
 CK_C_FindObjects C_FindObjects;
 CK_C_FindObjectsFinal C_FindObjectsFinal;
 CK_C_EncryptInit C_EncryptInit;
 CK_C_Encrypt C_Encrypt;
 CK_C_EncryptUpdate C_EncryptUpdate;
 CK_C_EncryptFinal C_EncryptFinal;
 CK_C_DecryptInit C_DecryptInit;
 CK_C_Decrypt C_Decrypt;
 CK_C_DecryptUpdate C_DecryptUpdate;
 CK_C_DecryptFinal C_DecryptFinal;
 CK_C_DigestInit C_DigestInit;
 CK_C_Digest C_Digest;
```

```
CK_C_DigestUpdate C_DigestUpdate;
 CK_C_DigestKey C_DigestKey;
 CK_C_DigestFinal C_DigestFinal;
 CK_C_SignInit C_SignInit;
 CK_C_Sign C_Sign;
 CK_C_SignUpdate C_SignUpdate;
 CK_C_SignFinal C_SignFinal;
 CK_C_SignRecoverInit C_SignRecoverInit;
 CK_C_SignRecover C_SignRecover;
 CK_C_VerifyInit C_VerifyInit;
 CK_C_Verify C_Verify;
 CK_C_VerifyUpdate C_VerifyUpdate;
 CK_C_VerifyFinal C_VerifyFinal;
 CK_C_VerifyRecoverInit C_VerifyRecoverInit;
 CK_C_VerifyRecover C_VerifyRecover;
 CK_C_DigestEncryptUpdate C_DigestEncryptUpdate;
 CK_C_DecryptDigestUpdate C_DecryptDigestUpdate;
 CK_C_SignEncryptUpdate C_SignEncryptUpdate;
 CK C DecryptVerifyUpdate C DecryptVerifyUpdate;
 CK C GenerateKey C GenerateKey;
 CK_C_GenerateKeyPair C_GenerateKeyPair;
 CK C WrapKey C WrapKey;
 CK_C_UnwrapKey C_UnwrapKey;
 CK_C_DeriveKey C_DeriveKey;
 CK_C_SeedRandom C_SeedRandom;
 CK_C_GenerateRandom C_GenerateRandom;
 CK_C_GetFunctionStatus C_GetFunctionStatus;
 CK_C_CancelFunction C_CancelFunction;
 CK_C_WaitForSlotEvent C_WaitForSlotEvent;
} CK_FUNCTION_LIST;
```

Each Cryptoki library has a static CK FUNCTION LIST structure, and a pointer to it (or to a copy of it which is also owned by the library) may be obtained by the C\_GetFunctionList function (see Section 0). The value that this pointer points to can be used by an application to quickly find out where the executable code for each function in the Cryptoki API is located. Every function in the Cryptoki API must have an entry point defined in the Cryptoki library s CK\_FUNCTION\_LIST structure. If a particular function in the Cryptoki API is not supported by a library, then the function pointer for that function in the library's CK\_FUNCTION\_LIST point structure should function stub which simply to returns CKR\_FUNCTION\_NOT\_SUPPORTED.

An application may or may not be able to modify a Cryptoki library's static **CK\_FUNCTION\_LIST** structure. Whether or not it can, it should never attempt to do so.

CK\_FUNCTION\_LIST\_PTR is a pointer to a CK\_FUNCTION\_LIST.

CK\_FUNCTION\_LIST\_PTR\_PTR is a pointer to a CK\_FUNCTION\_LIST\_PTR.

### 8.7. Locking-related types

The types in this section are provided solely for applications which need to access Cryptoki from multiple threads simultaneously. *Applications which will not do this need not use any of these types*.

### ♦ CK\_CREATEMUTEX

**CK\_CREATEMUTEX** is the type of a pointer to an application-supplied function which creates a new mutex object and returns a pointer to it. It is defined as follows:

```
typedef CK_CALLBACK_FUNCTION(CK_RV, CK_CREATEMUTEX)(
   CK_VOID_PTR_PTR ppMutex
);
```

Calling a **CK\_CREATEMUTEX** function returns the pointer to the new mutex object in the location pointed to by *ppMutex*. Such a function should return one of the following values: CKR OK, CKR GENERAL ERROR, CKR HOST MEMORY.

### ♦ CK\_DESTROYMUTEX

**CK\_DESTROYMUTEX** is the type of a pointer to an application-supplied function which destroys an existing mutex object. It is defined as follows:

```
typedef CK_CALLBACK_FUNCTION(CK_RV, CK_DESTROYMUTEX)(
    CK_VOID_PTR pMutex
);
```

The argument to a **CK\_DESTROYMUTEX** function is a pointer to the mutex object to be destroyed. Such a function should return one of the following values: CKR\_OK, CKR\_GENERAL\_ERROR, CKR\_HOST\_MEMORY, CKR\_MUTEX\_BAD.

### ♦ CK\_LOCKMUTEX and CK\_UNLOCKMUTEX

**CK\_LOCKMUTEX** is the type of a pointer to an application-supplied function which locks an existing mutex object. **CK\_UNLOCKMUTEX** is the type of a pointer to an application-supplied function which unlocks an existing mutex object. The proper behavior for these types of functions is as follows:

- If a **CK\_LOCKMUTEX** function is called on a mutex which is not locked, the calling thread obtains a lock on that mutex and returns.
- If a CK\_LOCKMUTEX function is called on a mutex which is locked by some thread other
  than the calling thread, the calling thread blocks and waits for that mutex to be unlocked.
- If a CK\_LOCKMUTEX function is called on a mutex which is locked by the calling thread, the behavior of the function call is undefined.
- If a **CK\_UNLOCKMUTEX** function is called on a mutex which is locked by the calling thread, that mutex is unlocked and the function call returns. Furthermore:
  - If exactly one thread was blocking on that particular mutex, then that thread stops blocking, obtains a lock on that mutex, and its **CK\_LOCKMUTEX** call returns.
  - If more than one thread was blocking on that particular mutex, then exactly one of the blocking threads is selected somehow. That lucky thread stops blocking, obtains a lock

on the mutex, and its **CK\_LOCKMUTEX** call returns. All other threads blocking on that particular mutex continue to block.

- If a CK\_UNLOCKMUTEX function is called on a mutex which is not locked, then the function call returns the error code CKR\_MUTEX\_NOT\_LOCKED.
- If a **CK\_UNLOCKMUTEX** function is called on a mutex which is locked by some thread other than the calling thread, the behavior of the function call is undefined.

#### **CK LOCKMUTEX** is defined as follows:

```
typedef CK_CALLBACK_FUNCTION(CK_RV, CK_LOCKMUTEX)(
    CK_VOID_PTR pMutex
);
```

The argument to a **CK\_LOCKMUTEX** function is a pointer to the mutex object to be locked. Such a function should return one of the following values: CKR\_OK, CKR\_GENERAL\_ERROR, CKR HOST MEMORY, CKR MUTEX BAD.

### **CK\_UNLOCKMUTEX** is defined as follows:

```
typedef CK_CALLBACK_FUNCTION(CK_RV, CK_UNLOCKMUTEX)(
   CK_VOID_PTR pMutex
);
```

The argument to a **CK\_UNLOCKMUTEX** function is a pointer to the mutex object to be unlocked. Such a function should return one of the following values: CKR\_OK, CKR\_GENERAL\_ERROR, CKR\_HOST\_MEMORY, CKR\_MUTEX\_BAD, CKR\_MUTEX\_NOT\_LOCKED.

### ◆ CK\_C\_INITIALIZE\_ARGS; CK\_C\_INITIALIZE\_ARGS\_PTR

CK\_C\_INITIALIZE\_ARGS is a structure containing the optional arguments for the C\_Initialize function. For this version of Cryptoki, these optional arguments are all concerned with the way the library deals with threads. CK\_C\_INITIALIZE\_ARGS is defined as follows:

```
typedef struct CK_C_INITIALIZE_ARGS {
   CK_CREATEMUTEX CreateMutex;
   CK_DESTROYMUTEX DestroyMutex;
   CK_LOCKMUTEX LockMutex;
   CK_UNLOCKMUTEX UnlockMutex;
   CK_FLAGS flags;
   CK_VOID_PTR pReserved;
} CK_C_INITIALIZE_ARGS;
```

The fields of the structure have the following meanings:

CreateMutex pointer to a function to use for creating mutex objects

DestroyMutex pointer to a function to use for destroying mutex objects

LockMutex pointer to a function to use for locking mutex objects

O

*UnlockMutex* pointer to a function to use for unlocking mutex objects

flags bit flags specifying options for **C\_Initialize**; the flags are

defined below

pReserved reserved for future use. Should be NULL\_PTR for this

version of Cryptoki

The following table defines the *flags* field:

Table 13, C\_Initialize Parameter Flags

Bit Flag	Mask	Meaning
CKF_LIBRARY_CANT_CREATE_OS_THREAD S	0x00000001	TRUE if application threads which are executing calls to the library may <i>not</i> use native operating system calls to spawn new threads; FALSE if they may
CKF_OS_LOCKING_OK	0x00000002	TRUE if the library can use the native operation system threading model for locking; FALSE otherwise

CK\_C\_INITIALIZE\_ARGS\_PTR is a pointer to a CK\_C\_INITIALIZE\_ARGS.

# 9. Objects

Cryptoki recognizes a number of classes of objects, as defined in the **CK\_OBJECT\_CLASS** data type. An object consists of a set of attributes, each of which has a given value. Each attribute that an object possesses has precisely one value. The following figure illustrates the high-level hierarchy of the Cryptoki objects and some of the attributes they support:

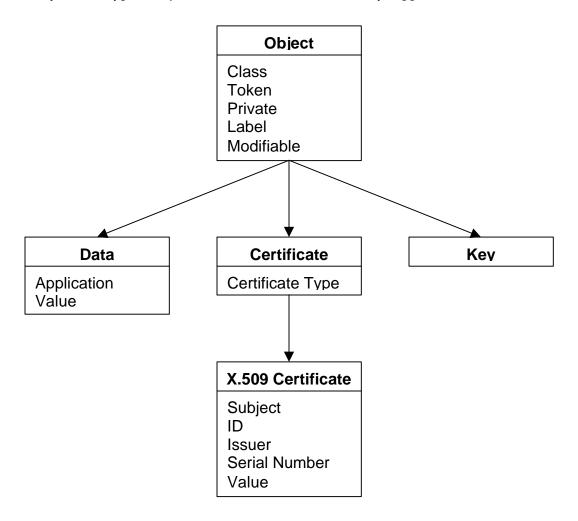


Figure 5, Object Attribute Hierarchy

Cryptoki provides functions for creating, destroying, and copying objects in general, and for obtaining and modifying the values of their attributes. Some of the cryptographic functions (e.g., C\_GenerateKey) also create key objects to hold their results.

Objects are always "well-formed" in Cryptoki—that is, an object always contains all required attributes, and the attributes are always consistent with one another from the time the object is created. This contrasts with some object-based paradigms where an object has no attributes other than perhaps a class when it is created, and is uninitialized for some time. In Cryptoki, objects are always initialized.

Tables throughout most of Section 0 define each Cryptoki attribute in terms of the data type of the attribute value and the meaning of the attribute, which may include a default initial value. Some of the data types are defined explicitly by Cryptoki (e.g., CK\_OBJECT\_CLASS). Attribute values may also take the following types:

Byte array an arbitrary string (array) of **CK\_BYTE**s

Big integer a string of CK\_BYTEs representing an unsigned integer of

arbitrary size, most-significant byte first (*e.g.*, the integer 32768 is represented as the 2-byte string 0x80 0x00)

Local string an unpadded string of **CK\_CHAR**s (see Table 3) with no

null-termination

A token can hold several identical objects, *i.e.*, it is permissible for two or more objects to have exactly the same values for all their attributes.

With the exception of RSA private key objects (see Section 0), each type of object in the Cryptoki specification possesses a completely well-defined set of Cryptoki attributes. For example, an X.509 certificate object (see Section 0) has precisely the following Cryptoki attributes: CKA\_CLASS, CKA\_TOKEN, CKA\_PRIVATE, CKA\_MODIFIABLE, CKA\_LABEL, CKA\_CERTIFICATE\_TYPE, CKA\_SUBJECT, CKA\_ID, CKA\_ISSUER, CKA\_SERIAL\_NUMBER, CKA\_VALUE. Some of these attributes possess default values, and need not be specified when creating an object; some of these default values may even be the empty string (""). Nonetheless, the object possesses these attributes. A given object has a single value for each attribute it possesses, even if the attribute is a vendor-specific attribute whose meaning is outside the scope of Cryptoki.

In addition to possessing Cryptoki attributes, objects may possess additional vendor-specific attributes whose meanings and values are not specified by Cryptoki.

## 9.1. Creating, modifying, and copying objects

All Cryptoki functions that create, modify, or copy objects take a template as one of their arguments, where the template specifies attribute values. Cryptographic functions that create objects (see Section 0) may also contribute some additional attribute values themselves; which attributes have values contributed by a cryptographic function call depends on which cryptographic mechanism is being performed (see Section 0). In any case, all the required attributes supported by an object class that do not have default values must be specified when an object is created, either in the template or by the function itself.

## 9.1.1. Creating objects

Objects may be created with the Cryptoki functions C\_CreateObject (see Section 0), C\_GenerateKey, C\_GenerateKeyPair, C\_UnwrapKey, and C\_DeriveKey (see Section 0). In addition, copying an existing object (with the function C\_CopyObject) also creates a new object, but we consider this type of object creation separately in Section 0.

Attempting to create an object with any of these functions requires an appropriate template to be supplied.

1. If the supplied template specifies a value for an invalid attribute, then the attempt should fail with the error code CKR\_ATTRIBUTE\_TYPE\_INVALID. An attribute is valid if it is either one of the attributes described in the Cryptoki specification or an additional vendor-specific attribute supported by the library and token.

- 2. If the supplied template specifies an invalid value for a valid attribute, then the attempt should fail with the error code CKR\_ATTRIBUTE\_VALUE\_INVALID. The valid values for Cryptoki attributes are described in the Cryptoki specification.
- 3. If the supplied template specifies a value for a read-only attribute, then the attempt should fail with the error code CKR\_ATTRIBUTE\_READ\_ONLY. Whether or not a given Cryptoki attribute is read-only is explicitly stated in the Cryptoki specification; however, a particular library and token may be even more restrictive than Cryptoki specifies. In other words, an attribute which Cryptoki says is not read-only may nonetheless be read-only under certain circumstances (*i.e.*, in conjunction with some combinations of other attributes) for a particular library and token. Whether or not a given non-Cryptoki attribute is read-only is obviously outside the scope of Cryptoki.
- 4. If the attribute values in the supplied template, together with any default attribute values and any attribute values contributed to the object by the object-creation function itself, are insufficient to fully specify the object to create, then the attempt should fail with the error code CKR\_TEMPLATE\_INCOMPLETE.
- 5. If the attribute values in the supplied template, together with any default attribute values and any attribute values contributed to the object by the object-creation function itself, are inconsistent, then the attempt should fail with the CKR\_TEMPLATE\_INCONSISTENT. A set of attribute values is inconsistent if not all of its members can be satisfied simultaneously by the token, although each value individually is valid in Cryptoki. One example of an incomplete template would be using a template which specifies two different values for the same attribute. Another example would be trying to create an RC4 secret key object (see Section 0) with a CKA\_MODULUS attribute (which is appropriate for various types of public keys (see Section 0), or private keys (see Section 0), but not for RC4 keys). A final example would be a template for creating an RSA public key with an exponent of 17 on a token which requires all RSA public keys to have exponent 65537. Note that this final example of an inconsistent template is token-dependent – on a different token (one which permits the value of 17 for an RSA public key exponent), such a template would *not* be inconsistent.
- 6. If the supplied template specifies the same value for a particular attribute more than once (or the template specifies the same value for a particular attribute that the object-creation function itself contributes to the object), then the behavior of Cryptoki is not completely specified. The attempt to create an object can either succeed—thereby creating the same object that would have been created if the multiply-specified attribute had only appeared once—or it can fail with error code CKR\_TEMPLATE\_INCONSISTENT. Library developers are encouraged to make their libraries behave as though the attribute had only appeared once in the template; application developers are strongly encouraged never to put a particular attribute into a particular template more than once.

If more than one of the situations listed above applies to an attempt to create an object, then the error code returned from the attempt can be any of the error codes from above that applies.

## 9.1.2. Modifying objects

Objects may be modified with the Cryptoki function **C\_SetAttributeValue** (see Section 0). The template supplied to **C\_SetAttributeValue** can contain new values for attributes which the object already possesses; values for attributes which the object does not yet possess; or both.

Some attributes of an object may be modified after the object has been created, and some may not. In addition, attributes which Cryptoki specifies are modifiable may actually *not* be modifiable on some tokens. That is, if a Cryptoki attribute is described as being modifiable, that really means only that it is modifiable *insofar as the Cryptoki specification is concerned*. A particular token might not actually support modification of some such attributes. Furthermore, whether or not a particular attribute of an object on a particular token is modifiable might depend on the values of certain attributes of the object. For example, a secret key object's **CKA\_SENSITIVE** attribute can be changed from FALSE to TRUE, but not the other way around.

All the scenarios in Section 0—and the error codes they return—apply to modifying objects with C\_**SetAttributeValue**, except for the possibility of a template being incomplete.

## 9.1.3. Copying objects

Objects may be copied with the Cryptoki function C\_CopyObject (see Section 0). In the process of copying an object, C\_CopyObject also modifies the attributes of the newly-created copy according to an application-supplied template.

The Cryptoki attributes which can be modified during the course of a C\_CopyObject operation are the same as the Cryptoki attributes which are described as being modifiable, plus the three special attributes CKA\_TOKEN, CKA\_PRIVATE, and CKA\_MODIFIABLE. To be more precise, these attributes are modifiable during the course of a C\_CopyObject operation *insofar as the Cryptoki specification is concerned.* A particular token might not actually support modification of some such attributes during the course of a C\_CopyObject operation. Furthermore, whether or not a particular attribute of an object on a particular token is modifiable during the course of a C\_CopyObject operation might depend on the values of certain attributes of the object. For example, a secret key object's CKA\_SENSITIVE attribute can be changed from FALSE to TRUE during the course of a C\_CopyObject operation, but not the other way around.

All the scenarios in Section 0—and the error codes they return—apply to copying objects with **C\_CopyObject**, except for the possibility of a template being incomplete.

#### 9.2. Common attributes

The following table defines the attributes common to all objects:

Table 14, Common Object Attributes

Attribute	Data Type	Meaning
CKA_CLASS <sup>1</sup>	CK_OBJECT_CLAS S	Object class (type)
CKA_TOKEN	CK_BBOOL	TRUE if object is a token object; FALSE if object is a session object (default FALSE)
CKA_PRIVATE	CK_BBOOL	TRUE if object is a private object; FALSE if object is a public object. Default value is token-specific, and may depend on the values of other attributes of the object.
CKA_MODIFIABLE	CK_BBOOL	TRUE if object can be modified (default TRUE)
CKA_LABEL	Local string	Description of the object (default empty)

<sup>&</sup>lt;sup>1</sup>Must be specified when object is created

Only the CKA\_LABEL attribute can be modified after the object is created. (The CKA\_TOKEN, CKA\_PRIVATE, and CKA\_MODIFIABLE attributes can be changed in the process of copying an object, however.)

Cryptoki Version 2.01 supports the following values for CKA\_CLASS (i.e., the following classes (types) of objects): CKO\_DATA, CKO\_CERTIFICATE, CKO\_PUBLIC\_KEY, CKO\_PRIVATE\_KEY, and CKO\_SECRET\_KEY.

The CKA\_TOKEN attribute identifies whether the object is a token object or a session object.

When the **CKA\_PRIVATE** attribute is TRUE, a user may not access the object until the user has been authenticated to the token.

The value of the **CKA\_MODIFIABLE** attribute determines whether or not an object is readonly. It may or may not be the case that an unmodifiable object can be deleted.

The **CKA\_LABEL** attribute is intended to assist users in browsing.

### 9.3. Data objects

Data objects (object class **CKO\_DATA**) hold information defined by an application. Other than providing access to it, Cryptoki does not attach any special meaning to a data object. The following table lists the attributes supported by data objects, in addition to the common attributes listed in Table 14:

Table 15, Data Object Attributes

Attribute	Data type	Meaning
CKA_APPLICATION	Local string	Description of the application that manages the object (default empty)
CKA_VALUE	Byte array	Value of the object (default empty)

Both of these attributes may be modified after the object is created.

The **CKA\_APPLICATION** attribute provides a means for applications to indicate ownership of the data objects they manage. Cryptoki does not provide a means of ensuring that only a particular application has access to a data object, however.

The following is a sample template containing attributes for creating a data object:

```
CK_OBJECT_CLASS class = CKO_DATA;
CK_CHAR label[] = "A data object";
CK_CHAR application[] = "An application";
CK_BYTE data[] = "Sample data";
CK_BBOOL true = TRUE;
CK_ATTRIBUTE template[] = {
    {CKA_CLASS, &class, sizeof(class)},
    {CKA_TOKEN, &true, sizeof(true)},
    {CKA_LABEL, label, sizeof(label)},
    {CKA_APPLICATION, application, sizeof(application)},
    {CKA_VALUE, data, sizeof(data)}
};
```

## 9.4. Certificate objects

Certificate objects (object class **CKO\_CERTIFICATE**) hold public-key certificates. Other than providing access to certificate objects, Cryptoki does not attach any special meaning to certificates. The following table defines the common certificate object attributes, in addition to the common attributes listed in Table 14:

**Table 16, Common Certificate Object Attributes** 

Attribute	Data type	Meaning
CKA_CERTIFICATE_TYPE <sup>1</sup>	CK_CERTIFICATE_TYPE	Type of certificate

<sup>&</sup>lt;sup>1</sup>Must be specified when the object is created.

The CKA\_CERTIFICATE\_TYPE attribute may not be modified after an object is created.

#### 9.4.1. X.509 certificate objects

X.509 certificate objects (certificate type **CKC\_X\_509**) hold X.509 certificates. The following table defines the X.509 certificate object attributes, in addition to the common attributes listed in Table 14 and Table 16:

Chapdwd Page 63

Attribute	Data type	Meaning
CKA_SUBJECT <sup>1</sup>	Byte array	DER-encoding of the certificate subject name
CKA_ID	Byte array	Key identifier for public/private key pair (default empty)
CKA_ISSUER	Byte array	DER-encoding of the certificate issuer name (default empty)
CKA_SERIAL_NUMBER	Byte array	DER-encoding of the certificate serial number (default empty)
CKA_VALUE <sup>1</sup>	Byte array	BER-encoding of the certificate

<sup>&</sup>lt;sup>1</sup>Must be specified when the object is created.

Only the CKA\_ID, CKA\_ISSUER, and CKA\_SERIAL\_NUMBER attributes may be modified after the object is created.

The CKA\_ID attribute is intended as a means of distinguishing multiple public-key/private-key pairs held by the same subject (whether stored in the same token or not). (Since the keys are distinguished by subject name as well as identifier, it is possible that keys for different subjects may have the same CKA\_ID value without introducing any ambiguity.)

It is intended in the interests of interoperability that the subject name and key identifier for a certificate will be the same as those for the corresponding public and private keys (though it is not required that all be stored in the same token). However, Cryptoki does not enforce this association, or even the uniqueness of the key identifier for a given subject; in particular, an application may leave the key identifier empty.

The CKA\_ISSUER and CKA\_SERIAL\_NUMBER attributes are for compatibility with PKCS #7 and Privacy Enhanced Mail (RFC1421). Note that with the version 3 extensions to X.509 certificates, the key identifier may be carried in the certificate. It is intended that the CKA\_ID value be identical to the key identifier in such a certificate extension, although this will not be enforced by Cryptoki.

The following is a sample template for creating a certificate object:

```
CK_OBJECT_CLASS class = CKO_CERTIFICATE;
CK_CERTIFICATE_TYPE certType = CKC_X_509;
CK_CHAR label[] = "A certificate object";
CK_BYTE subject[] = {...};
CK_BYTE id[] = {123};
CK_BYTE certificate[] = {...};
CK_BBOOL true = TRUE;
CK_ATTRIBUTE template[] = {
  CKA_CLASS, &class, sizeof(class)},
  CKA_CERTIFICATE_TYPE, &certType, sizeof(certType)};
  CKA_TOKEN, &true, sizeof(true)},
  CKA_LABEL, label, sizeof(label)},
  CKA_SUBJECT, subject, sizeof(subject)},
  CKA_ID, id, sizeof(id)},
  CKA_VALUE, certificate, sizeof(certificate)}
};
```

# 9.5. Key objects

The following figure illustrates details of key objects:

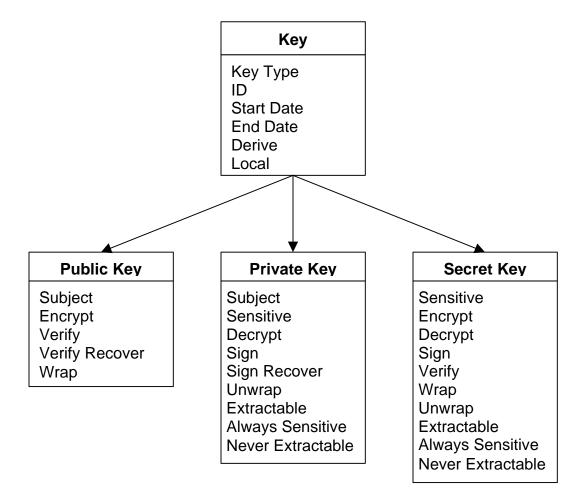


Figure 6, Key Attribute Detail

Key objects hold encryption or authentication keys, which can be public keys, private keys, or secret keys. The following common footnotes apply to all the tables describing attributes of keys:

#### Table 18, Common footnotes for key attribute tables

- <sup>1</sup> Must be specified when object is created with **C\_CreateObject**.
- <sup>2</sup> Must *not* be specified when object is created with **C\_CreateObject**.
- <sup>3</sup> Must be specified when object is generated with **C\_GenerateKey** or **C\_GenerateKeyPair**.
- <sup>4</sup> Must *not* be specified when object is generated with **C\_GenerateKey** or **C\_GenerateKeyPair**.
- <sup>5</sup> Must be specified when object is unwrapped with **C\_UnwrapKey**.

The following table defines the attributes common to public key, private key and secret key classes, in addition to the common attributes listed in Table 14:

Table 19,	Common	Key	<b>Attributes</b>
-----------	--------	-----	-------------------

Attribute	Data Type	Meaning
CKA_KEY_TYPE <sup>1,3,5</sup>	CK_KEY_TYPE	Type of key
CKA_ID <sup>8</sup>	Byte array	Key identifier for key (default empty)
CKA_START_DATE8	CK_DATE	Start date for the key (default empty)
CKA_END_DATE8	CK_DATE	End date for the key (default empty)
CKA_DERIVE <sup>8</sup>	CK_BBOOL	TRUE if key supports key derivation ( <i>i.e.</i> , if other keys can be derived from this one (default FALSE)
CKA_LOCAL <sup>2,4,6</sup>	CK_BBOOL	TRUE only if key was either
		<ul> <li>generated locally (<i>i.e.</i>, on the token) with a C_GenerateKey or C_GenerateKeyPair call</li> <li>created with a C_CopyObject call as a copy of a key which had its CKA_LOCAL attribute set to TRUE</li> </ul>

The CKA\_ID field is intended to distinguish among multiple keys. In the case of public and private keys, this field assists in handling multiple keys held by the same subject; the key identifier for a public key and its corresponding private key should be the same. The key identifier should also be the same as for the corresponding certificate, if one exists. Cryptoki does not enforce these associations, however. (See Section 0 for further commentary.)

In the case of secret keys, the meaning of the CKA\_ID attribute is up to the application.

Note that the CKA\_START\_DATE and CKA\_END\_DATE attributes are for reference only; Cryptoki does not attach any special meaning to them. In particular, it does not restrict usage of a key according to the dates; doing this is up to the application.

The **CKA\_DERIVE** attribute has the value TRUE if and only if it is possible to derive other keys from the key.

<sup>&</sup>lt;sup>6</sup> Must *not* be specified when object is unwrapped with **C\_Unwrap**.

<sup>&</sup>lt;sup>7</sup> Cannot be revealed if object has its **CKA\_SENSITIVE** attribute set to TRUE or its **CKA\_EXTRACTABLE** attribute set to FALSE.

<sup>&</sup>lt;sup>8</sup> May be modified after object is created with a **C\_SetAttributeValue** call, or in the process of copying object with a **C\_CopyObject** call. As mentioned previously, however, it is possible that a particular token may not permit modification of the attribute, or may not permit modification of the attribute during the course of a **C\_CopyObject** call.

<sup>&</sup>lt;sup>9</sup> Default value is token-specific, and may depend on the values of other attributes.

The **CKA\_LOCAL** attribute has the value TRUE if and only if the value of the key was originally generated on the token by a **C\_GenerateKey** or **C\_GenerateKeyPair** call.

# 9.6. Public key objects

Public key objects (object class **CKO\_PUBLIC\_KEY**) hold public keys. This version of Cryptoki recognizes five types of public keys: RSA, DSA, ECDSA, Diffie-Hellman, and KEA. The following table defines the attributes common to all public keys, in addition to the common attributes listed in Table 14 and Table 19:

Table 20, Common Public Key Attributes

Attribute	Data type	Meaning
CKA_SUBJECT8	Byte array	DER-encoding of the key subject name (default
		empty)
CKA_ENCRYPT <sup>8</sup>	CK_BBOOL	TRUE if key supports encryption9
CKA_VERIFY <sup>8</sup>	CK_BBOOL	TRUE if key supports verification where the
		signature is an appendix to the data <sup>9</sup>
CKA_VERIFY_RECOVER8	CK_BBOOL	TRUE if key supports verification where the
		data is recovered from the signature <sup>9</sup>
CKA_WRAP <sup>8</sup>	CK_BBOOL	TRUE if key supports wrapping (i.e., can be
		used to wrap other keys)9

It is intended in the interests of interoperability that the subject name and key identifier for a public key will be the same as those for the corresponding certificate and private key. However, Cryptoki does not enforce this, and it is not required that the certificate and private key also be stored on the token.

# 9.6.1. RSA public key objects

RSA public key objects (object class **CKO\_PUBLIC\_KEY**, key type **CKK\_RSA**) hold RSA public keys. The following table defines the RSA public key object attributes, in addition to the common attributes listed in Table 14, Table 19, and Table 20:

Table 21, RSA Public Key Object Attributes

Attribute	Data type	Meaning
CKA_MODULUS <sup>1,4,6</sup>	Big integer	Modulus n
CKA_MODULUS_BITS <sup>2,3,6</sup>	CK_ULONG	Length in bits of modulus <i>n</i>
CKA_PUBLIC_EXPONENT <sup>1,3,</sup>	Big integer	Public exponent <i>e</i>

Depending on the token, there may be limits on the length of key components. See PKCS #1 for more information on RSA keys.

The following is a sample template for creating an RSA public key object:

```
CK OBJECT CLASS class = CKO PUBLIC KEY;
CK_KEY_TYPE keyType = CKK_RSA;
CK_CHAR label[] = "An RSA public key object";
CK_BYTE modulus[] = {...};
CK_BYTE exponent[] = \{...\};
CK_BBOOL true = TRUE;
CK_ATTRIBUTE template[] = {
   {CKA_CLASS, &class, sizeof(class)},
    CKA_KEY_TYPE, &keyType, sizeof(keyType)},
    CKA_TOKEN, &true, sizeof(true)},
    CKA_LABEL, label, sizeof(label)},
    CKA_WRAP, &true, sizeof(true)},
    CKA_ENCRYPT, &true, sizeof(true)},
   {CKA_MODULUS, modulus, sizeof(modulus)},
   {CKA_PUBLIC_EXPONENT, exponent, sizeof(exponent)}
};
```

## 9.6.2. DSA public key objects

DSA public key objects (object class **CKO\_PUBLIC\_KEY**, key type **CKK\_DSA**) hold DSA public keys. The following table defines the DSA public key object attributes, in addition to the common attributes listed in Table 14, Table 19, and Table 20:

Attribute	Data type	Meaning
CKA_PRIME <sup>1,3,6</sup>	Big integer	Prime $p$ (512 to 1024 bits, in steps of 64 bits)
CKA_SUBPRIME <sup>1,3,6</sup>	Big integer	Subprime q (160 bits)
CKA_BASE <sup>1,3,6</sup>	Big integer	Base g
CKA_VALUE <sup>1,4,6</sup>	Big integer	Public value <i>y</i>

The **CKA\_PRIME**, **CKA\_SUBPRIME** and **CKA\_BASE** attribute values are collectively the "DSA parameters". See FIPS PUB 186 for more information on DSA keys.

The following is a sample template for creating a DSA public key object:

```
CK_OBJECT_CLASS class = CKO_PUBLIC_KEY;
CK_KEY_TYPE keyType = CKK_DSA;
CK_CHAR label[] = "A DSA public key object";
CK_BYTE prime[] = {...};
CK_BYTE subprime[] = {...};
CK_BYTE base[] = {...};
CK_BYTE value[] = {...};
CK_BBOOL true = TRUE;
CK_ATTRIBUTE template[] = {
   CKA_CLASS, &class, sizeof(class)},
   CKA_KEY_TYPE, &keyType, sizeof(keyType)},
   CKA_TOKEN, &true, sizeof(true)},
   CKA_LABEL, label, sizeof(label)},
   CKA_PRIME, prime, sizeof(prime)},
   CKA_SUBPRIME, subprime, sizeof(subprime)},
  {CKA_BASE, base, sizeof(base)},
```

```
{CKA_VALUE, value, sizeof(value)}
};
```

# 9.6.3. ECDSA public key objects

ECDSA public key objects (object class **CKO\_PUBLIC\_KEY**, key type **CKK\_ECDSA**) hold ECDSA public keys. See Section 0 for more information about ECDSA. The following table defines the ECDSA public key object attributes, in addition to the common attributes listed in Table 14, Table 19, and Table 20:

Table 23, ECDSA Public Key Object Attributes

Attribute	Data type	Meaning
CKA_ECDSA_PARAMS <sup>1,3,6</sup>	Byte array DER-encoding of an X9.62 ECParameters	
		value
CKA_EC_POINT <sup>1,4,6</sup>	Byte array	DER-encoding of X9.62 ECPoint value P

The CKA\_ECDSA\_PARAMS attribute value is known as the "ECDSA parameters".

The following is a sample template for creating an ECDSA public key object:

```
CK_OBJECT_CLASS class = CKO_PUBLIC_KEY;
CK_KEY_TYPE keyType = CKK_ECDSA;
CK_CHAR label[] = "An ECDSA public key object";
CK_BYTE ecdsaParams[] = { . . . };
CK_BYTE ecPoint[] = { . . . };
CK_BBOOL true = TRUE;
CK_ATTRIBUTE template[] = {
    {CKA_CLASS, &class, sizeof(class)},
    {CKA_KEY_TYPE, &keyType, sizeof(keyType)},
    {CKA_TOKEN, &true, sizeof(true)},
    {CKA_LABEL, label, sizeof(label)},
    {CKA_ECDSA_PARAMS, ecdsaParams, sizeof(ecdsaParams)},
    {CKA_EC_POINT, ecPoint, sizeof(ecPoint)}
};
```

### 9.6.4. Diffie-Hellman public key objects

Diffie-Hellman public key objects (object class CKO\_PUBLIC\_KEY, key type CKK\_DH) hold Diffie-Hellman public keys. The following table defines the RSA public key object attributes, in addition to the common attributes listed in Table 14, Table 19, and Table 20:

Table 24, Diffie-Hellman Public Key Object Attributes

Attribute	Data type	Meaning
CKA_PRIME <sup>1,3,6</sup>	Big integer	Prime p
CKA_BASE <sup>1,3,6</sup>	Big integer	Base g
CKA_VALUE <sup>1,4,6</sup>	Big integer	Public value <i>y</i>

The CKA\_PRIME and CKA\_BASE attribute values are collectively the "Diffie-Hellman parameters". Depending on the token, there may be limits on the length of the key components. See PKCS #3 for more information on Diffie-Hellman keys.

The following is a sample template for creating a Diffie-Hellman public key object:

```
CK OBJECT CLASS class = CKO PUBLIC KEY;
CK_KEY_TYPE keyType = CKK_DH;
CK CHAR label[] = "A Diffie-Hellman public key object";
CK_BYTE prime[] = {...};
CK_BYTE base[] = {...};
CK_BYTE value[] = {...};
CK_BBOOL true = TRUE;
CK_ATTRIBUTE template[] = {
   CKA_CLASS, &class, sizeof(class)},
   CKA_KEY_TYPE, &keyType, sizeof(keyType)},
   CKA_TOKEN, &true, sizeof(true)},
   CKA_LABEL, label, sizeof(label)},
   CKA_PRIME, prime, sizeof(prime)},
   CKA_BASE, base, sizeof(base)},
  CKA_VALUE, value, sizeof(value)}
};
```

## 9.6.5. KEA public key objects

KEA public key objects (object class **CKO\_PUBLIC\_KEY**, key type **CKK\_KEA**) hold KEA public keys. The following table defines the KEA public key object attributes, in addition to the common attributes listed in Table 14, Table 19, and Table 20:

Table 25, KEA Public Key Object Attributes

Attribute	Data type	Meaning
CKA_PRIME <sup>1,3,6</sup>	Big integer	Prime $p$ (512 to 1024 bits, in steps of 64 bits)
CKA_SUBPRIME <sup>1,3,6</sup>	Big integer	Subprime q (160 bits)
CKA_BASE <sup>1,3,6</sup>	Big integer	Base <i>g</i> (512 to 1024 bits, in steps of 64 bits)
CKA_VALUE <sup>1,4,6</sup>	Big integer	Public value <i>y</i>

The CKA\_PRIME, CKA\_SUBPRIME and CKA\_BASE attribute values are collectively the "KEA parameters".

The following is a sample template for creating a KEA public key object:

```
CK_OBJECT_CLASS class = CKO_PUBLIC_KEY;
CK_KEY_TYPE keyType = CKK_KEA;
CK_CHAR label[] = "A KEA public key object";
CK_BYTE prime[] = {...};
CK_BYTE subprime[] = {...};
CK_BYTE base[] = {...};
CK_BYTE value[] = {...};
CK_BBOOL true = TRUE;
CK_ATTRIBUTE template[] = {
    {CKA_CLASS, &class, sizeof(class)},
    {CKA_KEY_TYPE, &keyType, sizeof(keyType)},
    {CKA_TOKEN, &true, sizeof(true)},
```

```
{CKA_LABEL, label, sizeof(label)},
{CKA_PRIME, prime, sizeof(prime)},
{CKA_SUBPRIME, subprime, sizeof(subprime)},
{CKA_BASE, base, sizeof(base)},
{CKA_VALUE, value, sizeof(value)}
};
```

# 9.7. Private key objects

Private key objects (object class **CKO\_PRIVATE\_KEY**) hold private keys. This version of Cryptoki recognizes five types of private key: RSA, DSA, ECDSA, Diffie-Hellman, and KEA. The following table defines the attributes common to all private keys, in addition to the common attributes listed in Table 14 and Table 19:

Table 26, Common Private Key Attributes

Attribute	Data type	Meaning
CKA_SUBJECT <sup>8</sup>	Byte array	DER-encoding of certificate subject name (default empty)
CKA_SENSITIVE <sup>8</sup> (see below)	CK_BBOOL	TRUE if key is sensitive <sup>9</sup>
CKA_DECRYPT8	CK_BBOOL	TRUE if key supports decryption <sup>9</sup>
CKA_SIGN <sup>8</sup>	CK_BBOOL	TRUE if key supports signatures where the signature is an appendix to the data <sup>9</sup>
CKA_SIGN_RECOVER <sup>8</sup>	CK_BBOOL	TRUE if key supports signatures where the data can be recovered from the signature <sup>9</sup>
CKA_UNWRAP8	CK_BBOOL	TRUE if key supports unwrapping (i.e., can be used to unwrap other keys) <sup>9</sup>
CKA_EXTRACTABLE <sup>8</sup> (see below)	CK_BBOOL	TRUE if key is extractable <sup>9</sup>
CKA_ALWAYS_SENSITIVE <sup>2,4,6</sup>	CK_BBOOL	TRUE if key has <i>always</i> had the CKA_SENSITIVE attribute set to TRUE
CKA_NEVER_EXTRACTABLE <sup>2,4,6</sup>	CK_BBOOL	TRUE if key has <i>never</i> had the CKA_EXTRACTABLE attribute set to TRUE

After an object is created, the **CKA\_SENSITIVE** attribute may be changed, but only to the value TRUE. Similarly, after an object is created, the **CKA\_EXTRACTABLE** attribute may be changed, but only to the value FALSE. Attempts to make other changes to the values of these attributes should return the error code CKR\_ATTRIBUTE\_READ\_ONLY.

If the CKA\_SENSITIVE attribute is TRUE, or if the CKA\_EXTRACTABLE attribute is FALSE, then certain attributes of the private key cannot be revealed in plaintext outside the token. Which attributes these are is specified for each type of private key in the attribute table in the section describing that type of key.

If the CKA\_EXTRACTABLE attribute is FALSE, then the key cannot be wrapped.

It is intended in the interests of interoperability that the subject name and key identifier for a private key will be the same as those for the corresponding certificate and public key. However, this is not enforced by Cryptoki, and it is not required that the certificate and public key also be stored on the token.

## 9.7.1. RSA private key objects

RSA private key objects (object class **CKO\_PRIVATE\_KEY**, key type **CKK\_RSA**) hold RSA private keys. The following table defines the RSA private key object attributes, in addition to the common attributes listed in Table 14, Table 19, and Table 26:

Table 27,	RSA	Private	Key	Obj	ject	Attributes
-----------	-----	---------	-----	-----	------	------------

Attribute	Data type	Meaning
CKA_MODULUS <sup>1,4,6</sup>	Big integer	Modulus n
CKA_PUBLIC_EXPONENT4,6	Big integer	Public exponent e
CKA_PRIVATE_EXPONENT <sup>1,4,6,7</sup>	Big integer	Private exponent d
CKA_PRIME_14,6,7	Big integer	Prime p
CKA_PRIME_24,6,7	Big integer	Prime q
CKA_EXPONENT_14,6,7	Big integer	Private exponent <i>d</i> modulo <i>p</i> -1
CKA_EXPONENT_24,6,7	Big integer	Private exponent d modulo q-1
CKA_COEFFICIENT4,6,7	Big integer	CRT coefficient $q^{-1} \mod p$

Depending on the token, there may be limits on the length of the key components. See PKCS #1 for more information on RSA keys.

Tokens vary in what they actually store for RSA private keys. Some tokens store all of the above attributes, which can assist in performing rapid RSA computations. Other tokens might store only the CKA\_MODULUS and CKA\_PRIVATE\_EXPONENT values.

Because of this, Cryptoki is flexible in dealing with RSA private key objects. When a token generates an RSA private key, it stores whichever of the fields in Table 27 it keeps track of. Later, if an application asks for the values of the key's various attributes, Cryptoki supplies values only for attributes whose values it can obtain (*i.e.*, if Cryptoki is asked for the value of an attribute it cannot obtain, the request fails). Note that a Cryptoki implementation may or may not be able and/or willing to supply various attributes of RSA private keys which are not actually stored on the token. *E.g.*, if a particular token stores values only for the CKA\_PRIVATE\_EXPONENT, CKA\_PRIME\_1, and CKA\_PRIME\_2 attributes, then Cryptoki is certainly *able* to report values for all the attributes above (since they can all be computed efficiently from these three values). However, a Cryptoki implementation may or may not actually do this extra computation. The only attributes from Table 27 for which a Cryptoki implementation is *required* to be able to return values are CKA\_MODULUS and CKA\_PRIVATE\_EXPONENT.

If an RSA private key object is created on a token, and more attributes from Table 27 are supplied to the object creation call than are supported by the token, the extra attributes are likely to be thrown away. If an attempt is made to create an RSA private key object on a token with

insufficient attributes for that particular token, then the object creation call fails and returns CKR TEMPLATE INCOMPLETE.

Note that when generating an RSA private key, there is no **CKA\_MODULUS\_BITS** attribute specified. This is because RSA private keys are only generated as part of an RSA key *pair*, and the **CKA\_MODULUS\_BITS** attribute for the pair is specified in the template for the RSA public key.

The following is a sample template for creating an RSA private key object:

```
CK_OBJECT_CLASS class = CKO_PRIVATE_KEY;
CK_KEY_TYPE keyType = CKK_RSA;
CK_CHAR label[] = "An RSA private key object";
CK_BYTE subject[] = {...};
CK_BYTE id[] = {123};
CK_BYTE modulus[] = {...};
CK_BYTE publicExponent[] = {...};
CK_BYTE privateExponent[] = {...};
CK_BYTE prime1[] = {...};
CK_BYTE prime2[] = {...};
CK_BYTE exponent1[] = {...};
CK_BYTE exponent2[] = {...};
CK_BYTE coefficient[] = {...};
CK_BBOOL true = TRUE;
CK_ATTRIBUTE template[] = {
   CKA_CLASS, &class, sizeof(class)},
   CKA_KEY_TYPE, &keyType, sizeof(keyType)},
   CKA_TOKEN, &true, sizeof(true)},
   CKA_LABEL, label, sizeof(label)},
   CKA_SUBJECT, subject, sizeof(subject)},
   CKA_ID, id, sizeof(id)},
   CKA_SENSITIVE, &true, sizeof(true)},
   CKA_DECRYPT, &true, sizeof(true)},
   CKA_SIGN, &true, sizeof(true)},
   CKA_MODULUS, modulus, sizeof(modulus)},
   CKA_PUBLIC_EXPONENT, publicExponent, sizeof(publicExponent)},
   CKA_PRIVATE_EXPONENT, privateExponent, sizeof(privateExponent)},
   CKA_PRIME_1, prime1, sizeof(prime1)},
   CKA_PRIME_2, prime2, sizeof(prime2)},
   CKA_EXPONENT_1, exponent1, sizeof(exponent1)},
   CKA_EXPONENT_2, exponent2, sizeof(exponent2)},
  {CKA_COEFFICIENT, coefficient, sizeof(coefficient)}
};
```

## 9.7.2. DSA private key objects

DSA private key objects (object class **CKO\_PRIVATE\_KEY**, key type **CKK\_DSA**) hold DSA private keys. The following table defines the DSA private key object attributes, in addition to the common attributes listed in Table 14, Table 19, and Table 26:

Attribute	Data type	Meaning
CKA_PRIME <sup>1,4,6</sup>	Big integer	Prime <i>p</i> (512 to 1024 bits, in steps of 64 bits)
CKA_SUBPRIME <sup>1,4,6</sup>	Big integer	Subprime <i>q</i> (160 bits)
CKA_BASE <sup>1,4,6</sup>	Big integer	Base g
CKA_VALUE <sup>1,4,6,7</sup>	Big integer	Private value <i>x</i>

The CKA\_PRIME, CKA\_SUBPRIME and CKA\_BASE attribute values are collectively the "DSA parameters". See FIPS PUB 186 for more information on DSA keys.

Note that when generating a DSA private key, the DSA parameters are *not* specified in the key's template. This is because DSA private keys are only generated as part of a DSA key *pair*, and the DSA parameters for the pair are specified in the template for the DSA public key.

The following is a sample template for creating a DSA private key object:

```
CK_OBJECT_CLASS class = CKO_PRIVATE_KEY;
CK_KEY_TYPE keyType = CKK_DSA;
CK_CHAR label[] = "A DSA private key object";
CK_BYTE subject[] = {...};
CK_BYTE id[] = {123};
CK_BYTE prime[] = {...};
CK_BYTE subprime[] = {...};
CK_BYTE base[] = {...};
CK_BYTE value[] = {...};
CK_BBOOL true = TRUE;
CK_ATTRIBUTE template[] = {
   CKA_CLASS, &class, sizeof(class)},
   CKA_KEY_TYPE, &keyType, sizeof(keyType)},
   CKA_TOKEN, &true, sizeof(true)},
   CKA_LABEL, label, sizeof(label)},
   CKA_SUBJECT, subject, sizeof(subject)},
   CKA_ID, id, sizeof(id)},
   CKA_SENSITIVE, &true, sizeof(true)},
   CKA_SIGN, &true, sizeof(true)},
   CKA_PRIME, prime, sizeof(prime)},
   CKA_SUBPRIME, subprime, sizeof(subprime)},
   CKA_BASE, base, sizeof(base)},
   CKA_VALUE, value, sizeof(value)}
```

# 9.7.3. ECDSA private key objects

ECDSA private key objects (object class **CKO\_PRIVATE\_KEY**, key type **CKK\_ECDSA**) hold ECDSA private keys. See Section 0 for more information about ECDSA. The following table defines the ECDSA private key object attributes, in addition to the common attributes listed in Table 14, Table 19, and Table 26:

Table 29, ECDSA Private Key Object Attributes

Attribute	Data type	Meaning
CKA_ECDSA_PARAMS <sup>1,4,6</sup>	Byte array	DER-encoding of an X9.62 ECParameters value
CKA_VALUE1,4,6,7	Big integer	X9.62 private value <i>d</i>

The CKA\_ECDSA\_PARAMS attribute value is known as the "ECDSA parameters".

Note that when generating an ECDSA private key, the ECDSA parameters are *not* specified in the key's template. This is because ECDSA private keys are only generated as part of an ECDSA key *pair*, and the ECDSA parameters for the pair are specified in the template for the ECDSA public key.

The following is a sample template for creating an ECDSA private key object:

```
CK_OBJECT_CLASS class = CKO_PRIVATE_KEY;
CK_KEY_TYPE keyType = CKK_ECDSA;
CK_CHAR label[] = "An ECDSA private key object";
CK_BYTE subject[] = {...};
CK_BYTE id[] = {123};
CK_BYTE ecdsaParams[] = {...};
CK_BYTE value[] = {...};
CK_BBOOL true = TRUE;
CK_ATTRIBUTE template[] = {
  [CKA_CLASS, &class, sizeof(class)},
   CKA_KEY_TYPE, &keyType, sizeof(keyType)},
   CKA_TOKEN, &true, sizeof(true)},
   CKA_LABEL, label, sizeof(label)},
   CKA_SUBJECT, subject, sizeof(subject)},
   CKA_ID, id, sizeof(id)},
   CKA_SENSITIVE, &true, sizeof(true)},
   CKA_DERIVE, &true, sizeof(true)},
   CKA_ECDSA_PARAMS, ecdsaParams, sizeof(ecdsaParams)},
  CKA_VALUE, value, sizeof(value)}
};
```

## 9.7.4. Diffie-Hellman private key objects

Diffie-Hellman private key objects (object class **CKO\_PRIVATE\_KEY**, key type **CKK\_DH**) hold Diffie-Hellman private keys. The following table defines the Diffie-Hellman private key object attributes, in addition to the common attributes listed in Table 14, Table 19, and Table 26:

Attribute	Data type	Meaning
CKA_PRIME <sup>1,4,6</sup>	Big integer	Prime p
CKA_BASE <sup>1,4,6</sup>	Big integer	Base g
CKA_VALUE <sup>1,4,6,7</sup>	Big integer	Private value <i>x</i>
CKA_VALUE_BITS <sup>2,</sup>	CK_ULONG	Length in bits of private value <i>x</i>

Table 30, Diffie-Hellman Private Key Object Attributes

The CKA\_PRIME and CKA\_BASE attribute values are collectively the "Diffie-Hellman parameters". Depending on the token, there may be limits on the length of the key components. See PKCS #3 for more information on Diffie-Hellman keys.

Note that when generating an Diffie-Hellman private key, the Diffie-Hellman parameters are *not* specified in the key's template. This is because Diffie-Hellman private keys are only generated as part of a Diffie-Hellman key *pair*, and the Diffie-Hellman parameters for the pair are specified in the template for the Diffie-Hellman public key.

The following is a sample template for creating a Diffie-Hellman private key object:

```
CK_OBJECT_CLASS class = CKO_PRIVATE_KEY;
CK_KEY_TYPE keyType = CKK_DH;
CK_CHAR label[] = "A Diffie-Hellman private key object";
CK_BYTE subject[] = {...};
CK_BYTE id[] = {123};
CK_BYTE prime[] = {...};
CK_BYTE base[] = {...};
CK_BYTE value[] = {...};
CK_BBOOL true = TRUE;
CK_ATTRIBUTE template[] = {
  {CKA_CLASS, &class, sizeof(class)},
   CKA_KEY_TYPE, &keyType, sizeof(keyType)},
   CKA_TOKEN, &true, sizeof(true)},
   CKA_LABEL, label, sizeof(label)},
   CKA_SUBJECT, subject, sizeof(subject)},
   CKA ID, id, sizeof(id)},
   CKA_SENSITIVE, &true, sizeof(true)},
   CKA_DERIVE, &true, sizeof(true)},
   CKA_PRIME, prime, sizeof(prime)},
   CKA_BASE, base, sizeof(base)},
   CKA_VALUE, value, sizeof(value)}
```

### 9.7.5. KEA private key objects

KEA private key objects (object class **CKO\_PRIVATE\_KEY**, key type **CKK\_KEA**) hold KEA private keys. The following table defines the KEA private key object attributes, in addition to the common attributes listed in Table 14, Table 19, and Table 26:

Attribute	Data type	Meaning
CKA_PRIME <sup>1,4,6</sup>	Big integer	Prime <i>p</i> (512 to 1024 bits, in steps of 64 bits)
CKA_SUBPRIME <sup>1,4,6</sup>	Big integer	Subprime <i>q</i> (160 bits)
CKA_BASE <sup>1,4,6</sup>	Big integer	Base <i>g</i> (512 to 1024 bits, in steps of 64 bits)
CKA_VALUE <sup>1,4,6,7</sup>	Big integer	Private value <i>x</i>

The CKA\_PRIME, CKA\_SUBPRIME and CKA\_BASE attribute values are collectively the "KEA parameters".

Note that when generating a KEA private key, the KEA parameters are *not* specified in the key's template. This is because KEA private keys are only generated as part of a KEA key *pair*, and the KEA parameters for the pair are specified in the template for the KEA public key.

The following is a sample template for creating a KEA private key object:

```
CK_OBJECT_CLASS class = CKO_PRIVATE_KEY;
CK_KEY_TYPE keyType = CKK_KEA;
CK_CHAR label[] = "A KEA private key object";
CK_BYTE subject[] = {...};
CK_BYTE id[] = {123};
CK_BYTE prime[] = {...};
CK_BYTE subprime[] = {...};
CK_BYTE base[] = {...};
CK_BYTE value[] = {...};
CK_BBOOL true = TRUE;
CK_ATTRIBUTE template[] = {
   CKA_CLASS, &class, sizeof(class)},
   CKA_KEY_TYPE, &keyType, sizeof(keyType)},
   CKA_TOKEN, &true, sizeof(true)},
   CKA_LABEL, label, sizeof(label)},
   CKA_SUBJECT, subject, sizeof(subject)},
   CKA_ID, id, sizeof(id)},
   CKA_SENSITIVE, &true, sizeof(true)},
   CKA_DERIVE, &true, sizeof(true)},
   CKA_PRIME, prime, sizeof(prime)},
   CKA_SUBPRIME, subprime, sizeof(subprime)},
  {CKA_BASE, base, sizeof(base)},
  {CKA_VALUE, value, sizeof(value)}
};
```

#### 9.8. Secret key objects

Secret key objects (object class **CKO\_SECRET\_KEY**) hold secret keys. This version of Cryptoki recognizes the following types of secret key: generic, RC2, RC4, RC5, DES, DES2, DES3, CAST, CAST3, CAST128 (also known as CAST5), IDEA, CDMF, SKIPJACK, BATON, and JUNIPER. The following table defines the attributes common to all secret keys, in addition to the common attributes listed in Table 14 and Table 19:

Table 32, Common Secret Key Attributes

Attribute	Data type	Meaning
CKA_SENSITIVE <sup>8</sup> (see below)	CK_BBOOL	TRUE if object is sensitive (default FALSE)
CKA_ENCRYPT <sup>8</sup>	CK_BBOOL	TRUE if key supports encryption9
CKA_DECRYPT <sup>8</sup>	CK_BBOOL	TRUE if key supports decryption9
CKA_SIGN <sup>8</sup>	CK_BBOOL	TRUE if key supports signatures ( <i>i.e.</i> , authentication codes) where the signature is an appendix to the data <sup>9</sup>
CKA_VERIFY <sup>8</sup>	CK_BBOOL	TRUE if key supports verification ( <i>i.e.</i> , of authentication codes) where the signature is an appendix to the data <sup>9</sup>
CKA_WRAP <sup>8</sup>	CK_BBOOL	TRUE if key supports wrapping ( <i>i.e.</i> , can be used to wrap other keys) <sup>9</sup>
CKA_UNWRAP8	CK_BBOOL	TRUE if key supports unwrapping (i.e., can be used to unwrap other keys) <sup>9</sup>
CKA_EXTRACTABLE <sup>8</sup> (see below)	CK_BBOOL	TRUE if key is extractable <sup>9</sup>
CKA_ALWAYS_SENSITIVE <sup>2,4,6</sup>	CK_BBOOL	TRUE if key has <i>always</i> had the CKA_SENSITIVE attribute set to TRUE
CKA_NEVER_EXTRACTABLE <sup>2,4,6</sup>	CK_BBOOL	TRUE if key has <i>never</i> had the CKA_EXTRACTABLE attribute set to TRUE

After an object is created, the **CKA\_SENSITIVE** attribute may be changed, but only to the value TRUE. Similarly, after an object is created, the **CKA\_EXTRACTABLE** attribute may be changed, but only to the value FALSE. Attempts to make other changes to the values of these attributes should return the error code CKR\_ATTRIBUTE\_READ\_ONLY.

If the **CKA\_SENSITIVE** attribute is TRUE, or if the **CKA\_EXTRACTABLE** attribute is FALSE, then certain attributes of the secret key cannot be revealed in plaintext outside the token. Which attributes these are is specified for each type of secret key in the attribute table in the section describing that type of key.

If the **CKA\_EXTRACTABLE** attribute is FALSE, then the key cannot be wrapped.

### 9.8.1. Generic secret key objects

Generic secret key objects (object class **CKO\_SECRET\_KEY**, key type **CKK\_GENERIC\_SECRET**) hold generic secret keys. These keys do not support encryption, decryption, signatures or verification; however, other keys can be derived from them. The following table defines the generic secret key object attributes, in addition to the common attributes listed in Table 14, Table 19, and Table 32:

Table 33, Generic Secret Key Object Attributes

Attribute	Data type	Meaning
CKA_VALUE <sup>1,4,6,7</sup>	Byte array	Key value (arbitrary length)
CKA_VALUE_LEN <sup>2,3</sup> ,	CK_ULONG	Length in bytes of key value

The following is a sample template for creating a generic secret key object:

```
CK_OBJECT_CLASS class = CKO_SECRET_KEY;
CK_KEY_TYPE keyType = CKK_GENERIC_SECRET;
CK_CHAR label[] = "A generic secret key object";
CK_BYTE value[] = { ...};
CK_BBOOL true = TRUE;
CK_ATTRIBUTE template[] = {
    {CKA_CLASS, &class, sizeof(class)},
    {CKA_KEY_TYPE, &keyType, sizeof(keyType)},
    {CKA_TOKEN, &true, sizeof(true)},
    {CKA_LABEL, label, sizeof(label)},
    {CKA_DERIVE, &true, sizeof(true)},
    {CKA_VALUE, value, sizeof(value)}
};
```

# 9.8.2. RC2 secret key objects

RC2 secret key objects (object class CKO\_SECRET\_KEY, key type CKK\_RC2) hold RC2 keys. The following table defines the RC2 secret key object attributes, in addition to the common attributes listed in Table 14, Table 19, and Table 32:

Table 34, RC2 Secret Key Object Attributes

Attribute	Data type	Meaning
CKA_VALUE <sup>1,4,6,7</sup>	Byte array	Key value (1 to 128 bytes)
CKA_VALUE_LEN <sup>2,3</sup> ,	CK_ULONG	Length in bytes of key value

The following is a sample template for creating an RC2 secret key object:

```
CK_OBJECT_CLASS class = CKO_SECRET_KEY;
CK_KEY_TYPE keyType = CKK_RC2;
CK_CHAR label[] = "An RC2 secret key object";
CK_BYTE value[] = {...};
CK_BBOOL true = TRUE;
CK_ATTRIBUTE template[] = {
    {CKA_CLASS, &class, sizeof(class)},
    {CKA_KEY_TYPE, &keyType, sizeof(keyType)},
    {CKA_TOKEN, &true, sizeof(true)},
    {CKA_LABEL, label, sizeof(label)},
    {CKA_ENCRYPT, &true, sizeof(true)},
    {CKA_VALUE, value, sizeof(value)}
};
```

### 9.8.3. RC4 secret key objects

RC4 secret key objects (object class CKO\_SECRET\_KEY, key type CKK\_RC4) hold RC4 keys. The following table defines the RC4 secret key object attributes, in addition to the common attributes listed in Table 14, Table 19, and Table 32:

Table 35, RC4 Secret Key Object

Attribute	Data type	Meaning
CKA_VALUE <sup>1,4,6,7</sup>	Byte array	Key value (1 to 256 bytes)
CKA_VALUE_LEN <sup>2,3</sup> ,	CK_ULONG	Length in bytes of key value

The following is a sample template for creating an RC4 secret key object:

```
CK_OBJECT_CLASS class = CKO_SECRET_KEY;
CK_KEY_TYPE keyType = CKK_RC4;
CK_CHAR label[] = "An RC4 secret key object";
CK_BYTE value[] = {...};
CK_BBOOL true = TRUE;
CK_ATTRIBUTE template[] = {
    {CKA_CLASS, &class, sizeof(class)},
    {CKA_KEY_TYPE, &keyType, sizeof(keyType)},
    {CKA_TOKEN, &true, sizeof(true)},
    {CKA_LABEL, label, sizeof(label)},
    {CKA_ENCRYPT, &true, sizeof(true)},
    {CKA_VALUE, value, sizeof(value)}
};
```

## 9.8.4. RC5 secret key objects

RC5 secret key objects (object class CKO\_SECRET\_KEY, key type CKK\_RC5) hold RC5 keys. The following table defines the RC5 secret key object attributes, in addition to the common attributes listed in Table 14, Table 19, and Table 32:

Table 36, RC4 Secret Key Object

Attribute	Data type	Meaning
CKA_VALUE <sup>1,4,6,7</sup>	Byte array	Key value (0 to 255 bytes)
CKA_VALUE_LEN <sup>2,3</sup> ,	CK_ULONG	Length in bytes of key value

The following is a sample template for creating an RC5 secret key object:

```
{CKA_KEY_TYPE, &keyType, sizeof(keyType)},
{CKA_TOKEN, &true, sizeof(true)},
{CKA_LABEL, label, sizeof(label)},
{CKA_ENCRYPT, &true, sizeof(true)},
{CKA_VALUE, value, sizeof(value)};
```

## 9.8.5. DES secret key objects

DES secret key objects (object class **CKO\_SECRET\_KEY**, key type **CKK\_DES**) hold single-length DES keys. The following table defines the DES secret key object attributes, in addition to the common attributes listed in Table 14, Table 19, and Table 32:

Table 37, DES Secret Key Object

Attribute	Data type	Meaning
CKA_VALUE <sup>1,4,6,7</sup>	Byte array	Key value (always 8 bytes long)

DES keys must always have their parity bits properly set as described in FIPS PUB 46-2. Attempting to create or unwrap a DES key with incorrect parity will return an error.

The following is a sample template for creating a DES secret key object:

```
CK_OBJECT_CLASS class = CKO_SECRET_KEY;
CK_KEY_TYPE keyType = CKK_DES;
CK_CHAR label[] = "A DES secret key object";
CK_BYTE value[8] = {...};
CK_BBOOL true = TRUE;
CK_ATTRIBUTE template[] = {
    {CKA_CLASS, &class, sizeof(class)},
    {CKA_KEY_TYPE, &keyType, sizeof(keyType)},
    {CKA_TOKEN, &true, sizeof(true)},
    {CKA_LABEL, label, sizeof(label)},
    {CKA_ENCRYPT, &true, sizeof(true)},
    {CKA_VALUE, value, sizeof(value)}
};
```

#### 9.8.6. DES2 secret key objects

DES2 secret key objects (object class **CKO\_SECRET\_KEY**, key type **CKK\_DES2**) hold double-length DES keys. The following table defines the DES2 secret key object attributes, in addition to the common attributes listed in Table 14, Table 19, and Table 32:

Table 38, DES2 Secret Key Object Attributes

Attribute	Data type	Meaning
CKA_VALUE <sup>1,4,6,7</sup>	Byte array	Key value (always 16 bytes long)

DES2 keys must always have their parity bits properly set as described in FIPS PUB 46-2 (*i.e.*, each of the DES keys comprising a DES2 key must have its parity bits properly set). Attempting to create or unwrap a DES2 key with incorrect parity will return an error.

The following is a sample template for creating a double-length DES secret key object:

```
CK_OBJECT_CLASS class = CKO_SECRET_KEY;
CK_KEY_TYPE keyType = CKK_DES2;
CK_CHAR label[] = "A DES2 secret key object";
CK_BYTE value[16] = { ... };
CK_BBOOL true = TRUE;
CK_ATTRIBUTE template[] = {
    {CKA_CLASS, &class, sizeof(class)},
    {CKA_KEY_TYPE, &keyType, sizeof(keyType)},
    {CKA_TOKEN, &true, sizeof(true)},
    {CKA_LABEL, label, sizeof(label)},
    {CKA_ENCRYPT, &true, sizeof(true)},
    {CKA_VALUE, value, sizeof(value)}
};
```

#### 9.8.7. DES3 secret key objects

DES3 secret key objects (object class **CKO\_SECRET\_KEY**, key type **CKK\_DES3**) hold triplelength DES keys. The following table defines the DES3 secret key object attributes, in addition to the common attributes listed in Table 14, Table 19, and Table 32:

Table 39, DES3 Secret Key Object Attributes

Attribute	Data type	Meaning
CKA_VALUE <sup>1,4,6,7</sup>	Byte array	Key value (always 24 bytes long)

DES3 keys must always have their parity bits properly set as described in FIPS PUB 46-2 (*i.e.*, each of the DES keys comprising a DES3 key must have its parity bits properly set). Attempting to create or unwrap a DES3 key with incorrect parity will return an error.

The following is a sample template for creating a triple-length DES secret key object:

```
CK_OBJECT_CLASS class = CKO_SECRET_KEY;
CK_KEY_TYPE keyType = CKK_DES3;
CK_CHAR label[] = "A DES3 secret key object";
```

```
CK_BYTE value[24] = {...};
CK_BBOOL true = TRUE;
CK_ATTRIBUTE template[] = {
    {CKA_CLASS, &class, sizeof(class)},
    {CKA_KEY_TYPE, &keyType, sizeof(keyType)},
    {CKA_TOKEN, &true, sizeof(true)},
    {CKA_LABEL, label, sizeof(label)},
    {CKA_ENCRYPT, &true, sizeof(true)},
    {CKA_VALUE, value, sizeof(value)}
};
```

### 9.8.8. CAST secret key objects

CAST secret key objects (object class **CKO\_SECRET\_KEY**, key type **CKK\_CAST**) hold CAST keys. The following table defines the CAST secret key object attributes, in addition to the common attributes listed in Table 14, Table 19, and Table 32:

Table 40, CAST Secret Key Object Attributes

Attribute	Data type	Meaning
CKA_VALUE <sup>1,4,6,7</sup>	Byte array	Key value (1 to 8 bytes)
CKA_VALUE_LEN <sup>2,3</sup> ,	CK_ULONG	Length in bytes of key value

The following is a sample template for creating a CAST secret key object:

```
CK_OBJECT_CLASS class = CKO_SECRET_KEY;
CK_KEY_TYPE keyType = CKK_CAST;
CK_CHAR label[] = "A CAST secret key object";
CK_BYTE value[] = {...};
CK_BBOOL true = TRUE;
CK_ATTRIBUTE template[] = {
    {CKA_CLASS, &class, sizeof(class)},
    {CKA_KEY_TYPE, &keyType, sizeof(keyType)},
    {CKA_TOKEN, &true, sizeof(true)},
    {CKA_LABEL, label, sizeof(label)},
    {CKA_ENCRYPT, &true, sizeof(true)},
    {CKA_VALUE, value, sizeof(value)}
};
```

#### 9.8.9. CAST3 secret key objects

CAST3 secret key objects (object class **CKO\_SECRET\_KEY**, key type **CKK\_CAST3**) hold CAST3 keys. The following table defines the CAST3 secret key object attributes, in addition to the common attributes listed in Table 14, Table 19, and Table 32:

Table 41, CAST3 Secret Key Object Attributes

Attribute	Data type	Meaning
CKA_VALUE <sup>1,4,6,7</sup>	Byte array	Key value (1 to 8 bytes)
CKA_VALUE_LEN <sup>2,3</sup> ,	CK_ULONG	Length in bytes of key value

The following is a sample template for creating a CAST3 secret key object:

```
CK_OBJECT_CLASS class = CKO_SECRET_KEY;
CK_KEY_TYPE keyType = CKK_CAST3;
CK_CHAR label[] = "A CAST3 secret key object";
CK_BYTE value[] = { . . . };
CK_BBOOL true = TRUE;
CK_ATTRIBUTE template[] = {
    {CKA_CLASS, &class, sizeof(class)},
    {CKA_KEY_TYPE, &keyType, sizeof(keyType)},
    {CKA_TOKEN, &true, sizeof(true)},
    {CKA_LABEL, label, sizeof(label)},
    {CKA_ENCRYPT, &true, sizeof(true)},
    {CKA_VALUE, value, sizeof(value)}
};
```

# 9.8.10. CAST128 (CAST5) secret key objects

CAST128 (also known as CAST5) secret key objects (object class **CKO\_SECRET\_KEY**, key type CKK\_CAST128 or **CKK\_CAST5**) hold CAST128 keys. The following table defines the CAST128 secret key object attributes, in addition to the common attributes listed in Table 14, Table 19, and Table 32:

Table 42, CAST128 (CAST5) Secret Key Object Attributes

Attribute	Data type	Meaning
CKA_VALUE <sup>1,4,6,7</sup>	Byte array	Key value (1 to 16 bytes)
CKA_VALUE_LEN <sup>2,3</sup> ,	CK_ULONG	Length in bytes of key value

The following is a sample template for creating a CAST128 (CAST5) secret key object:

```
CK_OBJECT_CLASS class = CKO_SECRET_KEY;
CK_KEY_TYPE keyType = CKK_CAST128;
CK_CHAR label[] = "A CAST128 secret key object";
CK_BYTE value[] = {...};
CK_BBOOL true = TRUE;
```

```
CK_ATTRIBUTE template[] = {
    {CKA_CLASS, &class, sizeof(class)},
    {CKA_KEY_TYPE, &keyType, sizeof(keyType)},
    {CKA_TOKEN, &true, sizeof(true)},
    {CKA_LABEL, label, sizeof(label)},
    {CKA_ENCRYPT, &true, sizeof(true)},
    {CKA_VALUE, value, sizeof(value)}
};
```

## 9.8.11. IDEA secret key objects

IDEA secret key objects (object class **CKO\_SECRET\_KEY**, key type **CKK\_IDEA**) hold IDEA keys. The following table defines the IDEA secret key object attributes, in addition to the common attributes listed in Table 14, Table 19, and Table 32:

Table 43, IDEA Secret Key Object

Attribute	Data type	Meaning
CKA_VALUE <sup>1,4,6,7</sup>	Byte array	Key value (always 16 bytes long)

The following is a sample template for creating an IDEA secret key object:

```
CK_OBJECT_CLASS class = CKO_SECRET_KEY;
CK_KEY_TYPE keyType = CKK_IDEA;
CK_CHAR label[] = "An IDEA secret key object";
CK_BYTE value[16] = {...};
CK_BBOOL true = TRUE;
CK_ATTRIBUTE template[] = {
    {CKA_CLASS, &class, sizeof(class)},
    {CKA_KEY_TYPE, &keyType, sizeof(keyType)},
    {CKA_TOKEN, &true, sizeof(true)},
    {CKA_LABEL, label, sizeof(label)},
    {CKA_ENCRYPT, &true, sizeof(true)},
    {CKA_VALUE, value, sizeof(value)}
};
```

### 9.8.12. CDMF secret key objects

CDMF secret key objects (object class **CKO\_SECRET\_KEY**, key type **CKK\_CDMF**) hold single-length CDMF keys. The following table defines the CDMF secret key object attributes, in addition to the common attributes listed in Table 14, Table 19, and Table 32:

Table 44, CDMF Secret Key Object

Attribute	Data type	Meaning
CKA_VALUE <sup>1,4,6,7</sup>	Byte array	Key value (always 8 bytes long)

CDMF keys must always have their parity bits properly set in exactly the same fashion described for DES keys in FIPS PUB 46-2. Attempting to create or unwrap a CDMF key with incorrect parity will return an error.

The following is a sample template for creating a CDMF secret key object:

```
CK_OBJECT_CLASS class = CKO_SECRET_KEY;
CK_KEY_TYPE keyType = CKK_CDMF;
CK_CHAR label[] = "A CDMF secret key object";
CK_BYTE value[8] = { . . . };
CK_BBOOL true = TRUE;
CK_ATTRIBUTE template[] = {
    {CKA_CLASS, &class, sizeof(class)},
    {CKA_KEY_TYPE, &keyType, sizeof(keyType)},
    {CKA_TOKEN, &true, sizeof(true)},
    {CKA_LABEL, label, sizeof(true)},
    {CKA_ENCRYPT, &true, sizeof(true)},
    {CKA_VALUE, value, sizeof(value)}
};
```

# 9.8.13. SKIPJACK secret key objects

SKIPJACK secret key objects (object class CKO\_SECRET\_KEY, key type CKK\_SKIPJACK) holds a single-length MEK or a TEK. The following table defines the SKIPJACK secret key object attributes, in addition to the common attributes listed in Table 14, Table 19, and Table 32:

Table 45, SKIPJACK Secret Key Object

Attribute	Data type	Meaning
CKA_VALUE <sup>1,4,6,7</sup>	Byte array	Key value (always 12 bytes long)

SKIPJACK keys have 16 checksum bits, and these bits must be properly set. Attempting to create or unwrap a SKIPJACK key with incorrect checksum bits will return an error.

It is not clear that any tokens exist (or will ever exist) which permit an application to create a SKIPJACK key with a specified value. Nonetheless, we provide templates for doing so.

The following is a sample template for creating a SKIPJACK MEK secret key object:

```
CK_OBJECT_CLASS class = CKO_SECRET_KEY;
```

```
CK_KEY_TYPE keyType = CKK_SKIPJACK;
CK_CHAR label[] = "A SKIPJACK MEK secret key object";
CK_BYTE value[12] = {...};
CK_BBOOL true = TRUE;
CK_ATTRIBUTE template[] = {
    {CKA_CLASS, &class, sizeof(class)},
    {CKA_KEY_TYPE, &keyType, sizeof(keyType)},
    {CKA_TOKEN, &true, sizeof(true)},
    {CKA_LABEL, label, sizeof(label)},
    {CKA_ENCRYPT, &true, sizeof(true)},
    {CKA_VALUE, value, sizeof(value)}
};
```

The following is a sample template for creating a SKIPJACK TEK secret key object:

```
CK_OBJECT_CLASS class = CKO_SECRET_KEY;
CK_KEY_TYPE keyType = CKK_SKIPJACK;
CK_CHAR label[] = "A SKIPJACK TEK secret key object";
CK_BYTE value[12] = {...};
CK_BBOOL true = TRUE;
CK_ATTRIBUTE template[] = {
    {CKA_CLASS, &class, sizeof(class)},
    {CKA_KEY_TYPE, &keyType, sizeof(keyType)},
    {CKA_TOKEN, &true, sizeof(true)},
    {CKA_LABEL, label, sizeof(label)},
    {CKA_ENCRYPT, &true, sizeof(true)},
    {CKA_WRAP, &true, sizeof(true)},
    {CKA_VALUE, value, sizeof(value)}
};
```

## 9.8.14. BATON secret key objects

BATON secret key objects (object class **CKO\_SECRET\_KEY**, key type **CKK\_BATON**) hold single-length BATON keys. The following table defines the BATON secret key object attributes, in addition to the common attributes listed in Table 14, Table 19, and Table 32:

Table 46, BATON Secret Key Object

Attribute	Data type	Meaning
CKA_VALUE <sup>1,4,6,7</sup>	Byte array	Key value (always 40 bytes long)

BATON keys have 160 checksum bits, and these bits must be properly set. Attempting to create or unwrap a BATON key with incorrect checksum bits will return an error.

It is not clear that any tokens exist (or will ever exist) which permit an application to create a BATON key with a specified value. Nonetheless, we provide templates for doing so.

The following is a sample template for creating a BATON MEK secret key object:

```
CK_OBJECT_CLASS class = CKO_SECRET_KEY;
CK_KEY_TYPE keyType = CKK_BATON;
CK_CHAR label[] = "A BATON MEK secret key object";
CK_BYTE value[40] = {...};
CK_BBOOL true = TRUE;
```

```
CK_ATTRIBUTE template[] = {
    {CKA_CLASS, &class, sizeof(class)},
    {CKA_KEY_TYPE, &keyType, sizeof(keyType)},
    {CKA_TOKEN, &true, sizeof(true)},
    {CKA_LABEL, label, sizeof(label)},
    {CKA_ENCRYPT, &true, sizeof(true)},
    {CKA_VALUE, value, sizeof(value)}
};
```

The following is a sample template for creating a BATON TEK secret key object:

```
CK_OBJECT_CLASS class = CKO_SECRET_KEY;
CK_KEY_TYPE keyType = CKK_BATON;
CK_CHAR label[] = "A BATON TEK secret key object";
CK_BYTE value[40] = {...};
CK_BBOOL true = TRUE;
CK_ATTRIBUTE template[] = {
    {CKA_CLASS, &class, sizeof(class)},
    {CKA_KEY_TYPE, &keyType, sizeof(keyType)},
    {CKA_TOKEN, &true, sizeof(true)},
    {CKA_LABEL, label, sizeof(label)},
    {CKA_ENCRYPT, &true, sizeof(true)},
    {CKA_WRAP, &true, sizeof(true)},
    {CKA_VALUE, value, sizeof(value)}
};
```

# 9.8.15. JUNIPER secret key objects

JUNIPER secret key objects (object class **CKO\_SECRET\_KEY**, key type **CKK\_JUNIPER**) hold single-length JUNIPER keys. The following table defines the JUNIPER secret key object attributes, in addition to the common attributes listed in Table 14, Table 19, Table 32:

Table 47, JUNIPER Secret Key Object

Attribute	Data type	Meaning
CKA_VALUE <sup>1,4,6,7</sup>	Byte array	Key value (always 40 bytes long)

JUNIPER keys have 160 checksum bits, and these bits must be properly set. Attempting to create or unwrap a JUNIPER key with incorrect checksum bits will return an error.

It is not clear that any tokens exist (or will ever exist) which permit an application to create a JUNIPER key with a specified value. Nonetheless, we provide templates for doing so.

The following is a sample template for creating a JUNIPER MEK secret key object:

```
CK_OBJECT_CLASS class = CKO_SECRET_KEY;
CK_KEY_TYPE keyType = CKK_JUNIPER;
CK_CHAR label[] = "A JUNIPER MEK secret key object";
CK_BYTE value[40] = {...};
CK_BBOOL true = TRUE;
CK_ATTRIBUTE template[] = {
    {CKA_CLASS, &class, sizeof(class)},
    {CKA_KEY_TYPE, &keyType, sizeof(keyType)},
    {CKA_TOKEN, &true, sizeof(true)},
```

```
{CKA_LABEL, label, sizeof(label)},
{CKA_ENCRYPT, &true, sizeof(true)},
{CKA_VALUE, value, sizeof(value)}
```

The following is a sample template for creating a JUNIPER TEK secret key object:

```
CK_OBJECT_CLASS class = CKO_SECRET_KEY;
CK_KEY_TYPE keyType = CKK_JUNIPER;
CK_CHAR label[] = "A JUNIPER TEK secret key object";
CK_BYTE value[40] = {...};
CK_BBOOL true = TRUE;
CK_ATTRIBUTE template[] = {
    {CKA_CLASS, &class, sizeof(class)},
    {CKA_KEY_TYPE, &keyType, sizeof(keyType)},
    {CKA_TOKEN, &true, sizeof(true)},
    {CKA_LABEL, label, sizeof(label)},
    {CKA_ENCRYPT, &true, sizeof(true)},
    {CKA_WRAP, &true, sizeof(true)},
    {CKA_VALUE, value, sizeof(value)}
};
```

#### 10.Functions

Cryptoki's functions are organized into the following categories:

- general-purpose functions (4 functions)
- slot and token management functions (9 functions)
- session management functions (8 functions)
- object management functions (9 functions)
- encryption functions (4 functions)
- decryption functions (4 functions)
- message digesting functions (5 functions)
- signing and MACing functions (6 functions)
- functions for verifying signatures and MACs (6 functions)
- dual-purpose cryptographic functions (4 functions)
- key management functions (5 functions)
- random number generation functions (2 functions)
- parallel function management functions (2 functions)

In addition to these 68 functions in the Cryptoki Version 2.01 API proper, Cryptoki can use application-supplied callback functions to notify an application of certain events, and can also use application-supplied functions to handle mutex objects for safe multi-threaded library access.

Execution of a Cryptoki function call is in general an all-or-nothing affair, *i.e.*, a function call accomplishes either its entire goal, or nothing at all.

- If a Cryptoki function executes successfully, it returns the value CKR\_OK.
- If a Cryptoki function does not execute successfully, it returns some value other than CKR\_OK, and the token is in the same state as it was in prior to the function call. If the function call was supposed to modify the contents of certain memory addresses on the host computer, these memory addresses may have been modified, despite the failure of the function.
- In unusual (and extremely unpleasant!) circumstances, a function can fail with the return value CKR\_GENERAL\_ERROR. When this happens, the token and/or host computer may be in an inconsistent state, and the goals of the function may have been partially achieved.

There are a small number of Cryptoki functions whose return values do not behave precisely as described above; these exceptions are documented individually with the description of the functions themselves.

A Cryptoki library need not support every function in the Cryptoki API. However, even an unsupported function must have a "stub" in the library which simply returns the value CKR\_FUNCTION\_NOT\_SUPPORTED. The function's entry in the library's CK\_FUNCTION\_LIST structure (as obtained by C\_GetFunctionList) should point to this stub function (see Section 0).

#### 10.1. Function return values

The Cryptoki interface possesses a large number of functions and return values. In Section 0, we enumerate the various possible return values for Cryptoki functions; most of the remainder of Section 0 details the behavior of Cryptoki functions, including what values each of them may return.

Because of the complexity of the Cryptoki specification, it is recommended that Cryptoki applications attempt to give some leeway when interpreting Cryptoki functions' return values. We have attempted to specify the behavior of Cryptoki functions as completely as was feasible; nevertheless, there are presumably some gaps. For example, it is possible that a particular error code which might apply to a particular Cryptoki function is unfortunately not actually listed in the description of that function as a possible error code. It is conceivable that the developer of a Cryptoki library might nevertheless permit his/her implementation of that function to return that error code. It would clearly be somewhat ungraceful if a Cryptoki application using that library were to terminate by abruptly dumping core upon receiving that error code for that function. It would be far preferable for the application to examine the function's return value, see that it indicates some sort of error (even if the application doesn't know precisely what kind of error), and behave accordingly.

See Section 0 for some specific details on how a developer might attempt to make an application that accommodates a range of behaviors from Cryptoki libraries.

# 10.1.1. Universal Cryptoki function return values

Any Cryptoki function can return any of the following values:

- CKR\_GENERAL\_ERROR: Some horrible, unrecoverable error has occurred. In the worst
  case, it is possible that the function only partially succeeded, and that the computer and/or
  token is in an inconsistent state.
- CKR\_HOST\_MEMORY: The computer that the Cryptoki library is running on has insufficient memory to perform the requested function.
- CKR\_FUNCTION\_FAILED: The requested function could not be performed, but detailed information about why not is not available in this error return. If the failed function uses a session, it is possible that the CK\_SESSION\_INFO structure that can be obtained by calling C\_GetSessionInfo will hold useful information about what happened in its *ulDeviceError* field. In any event, although the function call failed, the situation is not necessarily totally

hopeless, as it is likely to be when CKR\_GENERAL\_ERROR is returned. Depending on what the root cause of the error actually was, it is possible that an attempt to make the exact same function call again would succeed.

• CKR\_OK: The function executed successfully. Technically, CKR\_OK is not *quite* a "universal" return value; in particular, the legacy functions C\_GetFunctionStatus and C\_CancelFunction (see Section 0) cannot return CKR\_OK.

The relative priorities of these errors are in the order listed above, *e.g.*, if either of CKR\_GENERAL\_ERROR or CKR\_HOST\_MEMORY would be an appropriate error return, then CKR\_GENERAL\_ERROR should be returned.

## 10.1.2. Cryptoki function return values for functions that use a session handle

Any Cryptoki function that takes a session handle as one of its arguments (*i.e.*, any Cryptoki function except for C\_Initialize, C\_Finalize, C\_GetInfo, C\_GetFunctionList, C\_GetSlotList, C\_GetSlotInfo, C\_GetTokenInfo, C\_WaitForSlotEvent, C\_GetMechanismList, C\_GetMechanismInfo, C\_InitToken, C\_OpenSession, and C\_CloseAllSessions) can return the following values:

- CKR\_SESSION\_HANDLE\_INVALID: The specified session handle was invalid at the time that the function was invoked. Note that this can happen if the session's token is removed before the function invocation, since removing a token closes all sessions with it.
- CKR\_DEVICE\_REMOVED: The token was removed from its slot *during the execution of the function*.
- CKR\_SESSION\_CLOSED: The session was closed *during the execution of the function*. Note that, as stated in Section 0, the behavior of Cryptoki is *undefined* if multiple threads of an application attempt to access a common Cryptoki session simultaneously. Therefore, there is actually no guarantee that a function invocation could ever return the value CKR\_SESSION\_CLOSED—if one thread is using a session when another thread closes that session, that is an instance of multiple threads accessing a common session simultaneously.

The relative priorities of these errors are in the order listed above, *e.g.*, if either of CKR\_SESSION\_HANDLE\_INVALID or CKR\_DEVICE\_REMOVED would be an appropriate error return, then CKR\_SESSION\_HANDLE\_INVALID should be returned.

In practice, it is often not crucial (or possible) for a Cryptoki library to be able to make a distinction between a token being removed *before* a function invocation and a token being removed *during* a function execution.

### 10.1.3. Cryptoki function return values for functions that use a token

Any Cryptoki function that uses a particular token (*i.e.*, any Cryptoki function except for C\_Initialize, C\_Finalize, C\_GetInfo, C\_GetFunctionList, C\_GetSlotList, C\_GetSlotInfo, or C\_WaitForSlotEvent) can return any of the following values:

- CKR\_DEVICE\_MEMORY: The token does not have sufficient memory to perform the requested function.
- CKR\_DEVICE\_ERROR: Some problem has occurred with the token and/or slot. This error
  code can be returned by more than just the functions mentioned above; in particular, it is
  possible for C\_GetSlotInfo to return CKR\_DEVICE\_ERROR.
- CKR\_TOKEN\_NOT\_PRESENT: The token was not present in its slot at the time that the function was invoked.
- CKR\_DEVICE\_REMOVED: The token was removed from its slot *during the execution of the function*.

The relative priorities of these errors are in the order listed above, *e.g.*, if either of CKR\_DEVICE\_MEMORY or CKR\_DEVICE\_ERROR would be an appropriate error return, then CKR\_DEVICE\_MEMORY should be returned.

In practice, it is often not critical (or possible) for a Cryptoki library to be able to make a distinction between a token being removed *before* a function invocation and a token being removed *during* a function execution.

# 10.1.4. Special return value for application-supplied callbacks

There is a special-purpose return value which is not returned by any function in the actual Cryptoki API, but which may be returned by an application-supplied callback function. It is:

CKR\_CANCEL: When a function executing in serial with an application decides to give the
application a chance to do some work, it calls an application-supplied function with a
CKN\_SURRENDER callback (see Section 0). If the callback returns the value
CKR\_CANCEL, then the function aborts and returns CKR\_FUNCTION\_CANCELED.

#### 10.1.5. Special return values for mutex-handling functions

There are two other special-purpose return values which are not returned by any actual Cryptoki functions. These values may be returned by application-supplied mutex-handling functions, and they may safely be ignored by application developers who are not using their own threading model. They are:

- CKR\_MUTEX\_BAD: This error code can be returned by mutex-handling functions who are passed a bad mutex object as an argument. Unfortunately, it is possible for such a function not to recognize a bad mutex object. There is therefore no guarantee that such a function will successfully detect bad mutex objects and return this value.
- CKR\_MUTEX\_NOT\_LOCKED: This error code can be returned by mutex-unlocking functions. It indicates that the mutex supplied to the mutex-unlocking function was not locked.

## 10.1.6. All other Cryptoki function return values

Descriptions of the other Cryptoki function return values follow. Except as mentioned in the descriptions of particular error codes, there are in general no particular priorities among the errors listed below, *i.e.*, if more than one error code might apply to an execution of a function, then the function may return any applicable error code.

- CKR\_ARGUMENTS\_BAD: This is a rather generic error code which indicates that the arguments supplied to the Cryptoki function were in some way not appropriate.
- CKR\_ATTRIBUTE\_READ\_ONLY: An attempt was made to set a value for an attribute which may not be set by the application, or which may not be modified by the application. See Section 0 for more information.
- CKR\_ATTRIBUTE\_SENSITIVE: An attempt was made to obtain the value of an attribute of an object which cannot be satisfied because the object is either sensitive or unextractable.
- CKR\_ATTRIBUTE\_TYPE\_INVALID: An invalid attribute type was specified in a template. See Section 0 for more information.
- CKR\_ATTRIBUTE\_VALUE\_INVALID: An invalid value was specified for a particular attribute in a template. See Section 0 for more information.
- CKR\_BUFFER\_TOO\_SMALL: The output of the function is too large to fit in the supplied buffer.
- CKR\_CANT\_LOCK: This value can only be returned by **C\_Initialize**. It means that the type of locking requested by the application for thread-safety is not available in this library, and so the application cannot make use of this library in the specified fashion.
- CKR\_CRYPTOKI\_ALREADY\_INITIALIZED: This value can only be returned by C\_Initialize. It means that the Cryptoki library has already been initialized (by a previous call to C\_Initialize which did not have a matching C\_Finalize call).
- CKR\_CRYPTOKI\_NOT\_INITIALIZED: This value can be returned by any function other than C\_Initialize and C\_GetFunctionList. It indicates that the function cannot be executed because the Cryptoki library has not yet been initialized by a call to C\_Initialize.
- CKR\_DATA\_INVALID: The plaintext input data to a cryptographic operation is invalid. At present, this error only applies to the CKM\_RSA\_X\_509 mechanism; it is returned when plaintext is supplied that has the same number of bytes as the RSA modulus and is numerically at least as large as the modulus. This return value has lower priority than CKR\_DATA\_LEN\_RANGE.
- CKR\_DATA\_LEN\_RANGE: The plaintext input data to a cryptographic operation has a bad length. Depending on the operation's mechanism, this could mean that the plaintext data is too short, too long, or is not a multiple of some particular blocksize. This return value has higher priority than CKR\_DATA\_INVALID.
- CKR\_ENCRYPTED\_DATA\_INVALID: The encrypted input to a decryption operation has been determined to be invalid ciphertext. This return value has lower priority than CKR\_ENCRYPTED\_DATA\_LEN\_RANGE.

- CKR\_ENCRYPTED\_DATA\_LEN\_RANGE: The ciphertext input to a decryption operation has been determined to be invalid ciphertext solely on the basis of its length. Depending on the operation's mechanism, this could mean that the ciphertext is too short, too long, or is not a multiple of some particular blocksize. This return value has higher priority than CKR\_ENCRYPTED\_DATA\_INVALID.
- CKR\_FUNCTION\_CANCELED: The function was canceled in mid-execution. This happens to a cryptographic function if the function makes a **CKN\_SURRENDER** application callback which returns CKR\_CANCEL (see CKR\_CANCEL).
- CKR\_FUNCTION\_NOT\_PARALLEL: There is currently no function executing in parallel in the specified session. This is a legacy error code which is only returned by the legacy functions C\_GetFunctionStatus and C\_CancelFunction.
- CKR\_FUNCTION\_NOT\_SUPPORTED: The requested function is not supported by this Cryptoki library. Even unsupported functions in the Cryptoki API should have a "stub" in the library; this stub should simply return the value CKR\_FUNCTION\_NOT\_SUPPORTED.
- CKR\_INFORMATION\_SENSITIVE: The information requested could not be obtained because the token considers it sensitive, and is not able or willing to reveal it.
- CKR\_KEY\_CHANGED: This value is only returned by C\_SetOperationState. It indicates that one of the keys specified is not the same key that was being used in the original saved session.
- CKR\_KEY\_FUNCTION\_NOT\_PERMITTED: An attempt has been made to use a key for a
  cryptographic purpose that the key's attributes are not set to allow it to do. For example, to
  use a key for performing encryption, that key must have its CKA\_ENCRYPT attribute set to
  TRUE (the fact that the key must have a CKA\_ENCRYPT attribute implies that the key
  cannot be a private key). This return value has lower priority than
  CKR\_KEY\_TYPE\_INCONSISTENT.
- CKR\_KEY\_HANDLE\_INVALID: The specified key handle is not valid. It may be the case that the specified handle is a valid handle for an object which is not a key. We reiterate here that 0 is never a valid key handle.
- CKR\_KEY\_INDIGESTIBLE: This error code can only be returned by C\_DigestKey. It indicates that the value of the specified key cannot be digested for some reason (perhaps the key isn't a secret key, or perhaps the token simply can't digest this kind of key).
- CKR\_KEY\_NEEDED: This value is only returned by C\_SetOperationState. It indicates that the session state cannot be restored because C\_SetOperationState needs to be supplied with one or more keys that were being used in the original saved session.
- CKR\_KEY\_NOT\_NEEDED: An extraneous key was supplied to C\_SetOperationState. For example, an attempt was made to restore a session that had been performing a message digesting operation, and an encryption key was supplied.
- CKR\_KEY\_NOT\_WRAPPABLE: Although the specified private or secret key does not have
  its CKA\_UNEXTRACTABLE attribute set to TRUE, Cryptoki (or the token) is unable to
  wrap the key as requested (possibly the token can only wrap a given key with certain types

- of keys, and the wrapping key specified is not one of these types). Compare with CKR KEY UNEXTRACTABLE.
- CKR\_KEY\_SIZE\_RANGE: Although the requested keyed cryptographic operation could in principle be carried out, this Cryptoki library (or the token) is unable to actually do it because the supplied key's size is outside the range of key sizes that it can handle.
- CKR\_KEY\_TYPE\_INCONSISTENT: The specified key is not the correct type of key to use with the specified mechanism. This return value has a higher priority than CKR\_KEY\_FUNCTION\_NOT\_PERMITTED.
- CKR\_KEY\_UNEXTRACTABLE: The specified private or secret key can't be wrapped because its CKA\_UNEXTRACTABLE attribute is set to TRUE. Compare with CKR\_KEY\_NOT\_WRAPPABLE.
- CKR\_MECHANISM\_INVALID: An invalid mechanism was specified to the cryptographic operation. This error code is an appropriate return value if an unknown mechanism was specified or if the mechanism specified cannot be used in the selected token with the selected function.
- CKR\_MECHANISM\_PARAM\_INVALID: Invalid parameters were supplied to the mechanism specified to the cryptographic operation. Which parameter values are supported by a given mechanism can vary from token to token.
- CKR\_NEED\_TO\_CREATE\_THREADS: This value can only be returned by C\_Initialize. It is returned when two conditions hold:
  - 1. The application called **C\_Initialize** in a way which tells the Cryptoki library that application threads executing calls to the library cannot use native operating system methods to spawn new threads.
  - 2. The library cannot function properly without being able to spawn new threads in the above fashion.
- CKR\_NO\_EVENT: This value can only be returned by **C\_GetSlotEvent**. It is returned when **C\_GetSlotEvent** is called in non-blocking mode and there are no new slot events to return.
- CKR\_OBJECT\_HANDLE\_INVALID: The specified object handle is not valid. We reiterate here that 0 is never a valid object handle.
- CKR\_OPERATION\_ACTIVE: There is already an active operation (or combination of active operations) which prevents Cryptoki from activating the specified operation. For example, an active object-searching operation would prevent Cryptoki from activating an encryption operation with C\_EncryptInit. Or, an active digesting operation and an active encryption operation would prevent Cryptoki from activating a signature operation. Or, on a token which doesn't support simultaneous dual cryptographic operations in a session (see the description of the CKF\_DUAL\_CRYPTO\_OPERATIONS flag in the CK\_TOKEN\_INFO structure), an active signature operation would prevent Cryptoki from activating an encryption operation.

- CKR\_OPERATION\_NOT\_INITIALIZED: There is no active operation of an appropriate type in the specified session. For example, an application cannot call **C\_Encrypt** in a session without having called **C\_EncryptInit** first to activate an encryption operation.
- CKR\_PIN\_EXPIRED: The specified PIN has expired, and cannot be used to authenticate the user to the token. Whether or not the normal user's PIN on a token ever expires varies from token to token.
- CKR\_PIN\_INCORRECT: The specified PIN is incorrect, *i.e.*, does not match the PIN stored on the token. More generally-- when authentication to the token involves something other than a PIN-- the attempt to authenticate the user has failed.
- CKR\_PIN\_INVALID: The specified PIN has invalid characters in it. This return code only applies to functions which attempt to set a PIN.
- CKR\_PIN\_LEN\_RANGE: The specified PIN is too long or too short. This return code only applies to functions which attempt to set a PIN.
- CKR\_PIN\_LOCKED: The specified PIN is "locked", and cannot be used. That is, because some particular number of failed authentication attempts has been reached, the token is unwilling to permit further attempts at authentication. Depending on the token, the specified PIN may or may not remain locked indefinitely.
- CKR\_RANDOM\_NO\_RNG: This value can be returned by C\_SeedRandom and C\_GenerateRandom. It indicates that the specified token doesn't have a random number generator. This return value has higher priority than CKR\_RANDOM\_SEED\_NOT\_SUPPORTED.
- CKR\_RANDOM\_SEED\_NOT\_SUPPORTED: This value can only be returned by C\_SeedRandom. It indicates that the token's random number generator does not accept seeding from an application. This return value has lower priority than CKR\_RANDOM\_NO\_RNG.
- CKR\_SAVED\_STATE\_INVALID: This value can only be returned by **C\_SetOperationState**. It indicates that the supplied saved cryptographic operations state is invalid, and so it cannot be restored to the specified session.
- CKR\_SESSION\_COUNT: This value can only be returned by C\_OpenSession. It indicates that the attempt to open a session failed, either because the token has too many sessions already open, or because the token has too many read/write sessions already open.
- CKR\_SESSION\_EXISTS: This value can only be returned by **C\_InitToken**. It indicates that a session with the token is already open, and so the token cannot be initialized.
- CKR\_SESSION\_PARALLEL\_NOT\_SUPPORTED: The specified token does not support parallel sessions. This is a legacy error code—in Cryptoki Version 2.01, *no* token supports parallel sessions. CKR\_SESSION\_PARALLEL\_NOT\_SUPPORTED can only be returned by C\_OpenSession, and it is only returned when C\_OpenSession is called in a particular [deprecated] way.

• CKR\_SESSION\_READ\_ONLY: The specified session was unable to accomplish the desired action because it is a read-only session. This return value has lower priority than CKR\_TOKEN\_WRITE\_PROTECTED.

- CKR\_SESSION\_READ\_ONLY\_EXISTS: A read-only session already exists, and so the SO cannot be logged in.
- CKR\_SESSION\_READ\_WRITE\_SO\_EXISTS: A read/write SO session already exists, and so a read-only session cannot be opened.
- CKR\_SIGNATURE\_LEN\_RANGE: The provided signature/MAC can be seen to be invalid solely on the basis of its length. This return value has higher priority than CKR\_SIGNATURE\_INVALID.
- CKR\_SIGNATURE\_INVALID: The provided signature/MAC is invalid. This return value has lower priority than CKR\_SIGNATURE\_LEN\_RANGE.
- CKR\_SLOT\_ID\_INVALID: The specified slot ID is not valid.
- CKR\_STATE\_UNSAVEABLE: The cryptographic operations state of the specified session cannot be saved for some reason (possibly the token is simply unable to save the current state). This return value has lower priority than CKR\_OPERATION\_NOT\_INITIALIZED.
- CKR\_TEMPLATE\_INCOMPLETE: The template specified for creating an object is incomplete, and lacks some necessary attributes. See Section 0 for more information.
- CKR\_TEMPLATE\_INCONSISTENT: The template specified for creating an object has conflicting attributes. See Section 0 for more information.
- CKR\_TOKEN\_NOT\_RECOGNIZED: The Cryptoki library and/or slot does not recognize
  the token in the slot.
- CKR\_TOKEN\_WRITE\_PROTECTED: The requested action could not be performed because the token is write-protected. This return value has higher priority than CKR\_SESSION\_READ\_ONLY.
- CKR\_UNWRAPPING\_KEY\_HANDLE\_INVALID: This value can only be returned by C\_UnwrapKey. It indicates that the key handle specified to be used to unwrap another key is not valid.
- CKR\_UNWRAPPING\_KEY\_SIZE\_RANGE: This value can only be returned by C\_UnwrapKey. It indicates that although the requested unwrapping operation could in principle be carried out, this Cryptoki library (or the token) is unable to actually do it because the supplied key's size is outside the range of key sizes that it can handle.
- CKR\_UNWRAPPING\_KEY\_TYPE\_INCONSISTENT: This value can only be returned by C\_UnwrapKey. It indicates that the type of the key specified to unwrap another key is not consistent with the mechanism specified for unwrapping.
- CKR\_USER\_ALREADY\_LOGGED\_IN: This value can only be returned by C\_Login. It indicates that the specified user cannot be logged into the session, because it is already

logged into the session. For example, if an application has an open SO session, and it attempts to log the SO into it, it will receive this error code.

- CKR\_USER\_ANOTHER\_ALREADY\_LOGGED\_IN: This value can only be returned by C\_Login. It indicates that the specified user cannot be logged into the session, because another user is already logged into the session. For example, if an application has an open SO session, and it attempts to log the normal user into it, it will receive this error code.
- CKR\_USER\_NOT\_LOGGED\_IN: The desired action cannot be performed because the appropriate user (or *an* appropriate user) is not logged in. One example is that a session cannot be logged out unless it is logged in. Another example is that a private object cannot be created on a token unless the session attempting to create it is logged in as the normal user. A final example is that cryptographic operations on certain tokens cannot be performed unless the normal user is logged in.
- CKR\_USER\_PIN\_NOT\_INITIALIZED: This value can only be returned by C\_Login. It indicates that the normal user's PIN has not yet been initialized with C\_InitPIN.
- CKR\_USER\_TOO\_MANY\_TYPES: An attempt was made to have more distinct users simultaneously logged into the token than the token and/or library permits. For example, if some application has an open SO session, and another application attempts to log the normal user into a session, the attempt may return this error. It is not required to, however. Only if the simultaneous distinct users cannot be supported does C\_Login have to return this value. Note that this error code generalizes to true multi-user tokens.
- CKR\_USER\_TYPE\_INVALID: An invalid value was specified as a CK\_USER\_TYPE. Valid types are CKU\_SO and CKU\_USER.
- CKR\_WRAPPED\_KEY\_INVALID: This value can only be returned by C\_UnwrapKey. It indicates that the provided wrapped key is not valid. If a call is made to C\_UnwrapKey to unwrap a particular type of key (*i.e.*, some particular key type is specified in the template provided to C\_UnwrapKey), and the wrapped key provided to C\_UnwrapKey is recognizably not a wrapped key of the proper type, then C\_UnwrapKey should return CKR\_WRAPPED\_KEY\_INVALID. This return value has lower priority than CKR\_WRAPPED\_KEY\_LEN\_RANGE.
- CKR\_WRAPPED\_KEY\_LEN\_RANGE: This value can only be returned by C\_UnwrapKey. It indicates that the provided wrapped key can be seen to be invalid solely on the basis of its length. This return value has higher priority than CKR\_WRAPPED\_KEY\_INVALID.
- CKR\_WRAPPING\_KEY\_HANDLE\_INVALID: This value can only be returned by C\_WrapKey. It indicates that the key handle specified to be used to wrap another key is not valid.
- CKR\_WRAPPING\_KEY\_SIZE\_RANGE: This value can only be returned by C\_WrapKey. It indicates that although the requested wrapping operation could in principle be carried out, this Cryptoki library (or the token) is unable to actually do it because the supplied wrapping key's size is outside the range of key sizes that it can handle.
- CKR\_WRAPPING\_KEY\_TYPE\_INCONSISTENT: This value can only be returned by C\_WrapKey. It indicates that the type of the key specified to wrap another key is not consistent with the mechanism specified for wrapping.

# 10.1.7. More on relative priorities of Cryptoki errors

In general, when a Cryptoki call is made, error codes from Section 0 (other than CKR\_OK) take precedence over error codes from Section 0, which take precedence over error codes from Section 0. One minor implication of this is that functions that use a session handle (*i.e.*, *most* functions!) never return the error code CKR\_TOKEN\_NOT\_PRESENT (they return CKR\_SESSION\_HANDLE\_INVALID instead). Other than these precedences, if more than one error code applies to the result of a Cryptoki call, any of the applicable error codes may be returned. Exceptions to this rule will be explicitly mentioned in the descriptions of functions.

# 10.1.8. Error code gotchas

Here is a short list of a few particular things about return values that Cryptoki developers might want to be aware of:

- 1. As mentioned in Sections 0 and 0, a Cryptoki library may not be able to make a distinction between a token being removed *before* a function invocation and a token being removed *during* a function invocation.
- 2. As mentioned in Section 0, an application should never count on getting a CKR\_SESSION\_CLOSED error.
- 3. The difference between CKR\_DATA\_INVALID and CKR\_DATA\_LEN\_RANGE can be somewhat subtle. Unless an application *needs* to be able to distinguish between these return values, it is best to always treat them equivalently.
- 4. Similarly, the difference between CKR\_ENCRYPTED\_DATA\_INVALID and CKR\_ENCRYPTED\_DATA\_LEN\_RANGE, and between CKR\_WRAPPED\_KEY\_INVALID and CKR\_WRAPPED\_KEY\_LEN\_RANGE, can be subtle, and it may be best to treat these return values equivalently.
- 5. Even with the guidance of Section 0, it can be difficult for a Cryptoki library developer to know which of CKR\_ATTRIBUTE\_VALUE\_INVALID, CKR\_TEMPLATE\_INCOMPLETE, or CKR\_TEMPLATE\_INCONSISTENT to return. When possible, it is recommended that application developers be generous in their interpretations of these error codes.

## 10.2. Conventions for functions returning output in a variable-length buffer

A number of the functions defined in Cryptoki return output produced by some cryptographic mechanism. The amount of output returned by these functions is returned in a variable-length application-supplied buffer. An example of a function of this sort is **C\_Encrypt**, which takes some plaintext as an argument, and outputs a buffer full of ciphertext.

These functions have some common calling conventions, which we describe here. Two of the arguments to the function are a pointer to the output buffer (say *pBuf*) and a pointer to a location which will hold the length of the output produced (say *pulBufLen*). There are two ways for an application to call such a function:

- 1. If *pBuf* is NULL\_PTR, then all that the function does is return (in \**pulBufLen*) a number of bytes which would suffice to hold the cryptographic output produced from the input to the function. This number may somewhat exceed the precise number of bytes needed, but should not exceed it by a large amount. CKR\_OK is returned by the function.
- 2. If *pBuf* is not NULL\_PTR, then \**pulBufLen* must contain the size in bytes of the buffer pointed to by *pBuf*. If that buffer is large enough to hold the cryptographic output produced from the input to the function, then that cryptographic output is placed there, and CKR\_OK is returned by the function. If the buffer is not large enough, then CKR\_BUFFER\_TOO\_SMALL is returned. In either case, \**pulBufLen* is set to hold the *exact* number of bytes needed to hold the cryptographic output produced from the input to the function.

All functions which use the above convention will explicitly say so.

Cryptographic functions which return output in a variable-length buffer should always return as much output as can be computed from what has been passed in to them thus far. As an example, consider a session which is performing a multiple-part decryption operation with DES in cipher-block chaining mode with PKCS padding. Suppose that, initially, 8 bytes of ciphertext are passed to the C\_DecryptUpdate function. The blocksize of DES is 8 bytes, but the PKCS padding makes it unclear at this stage whether the ciphertext was produced from encrypting a 0-byte string, or from encrypting some string of length at least 8 bytes. Hence the call to C\_DecryptUpdate should return 0 bytes of plaintext. If a single additional byte of ciphertext is supplied by a subsequent call to C\_DecryptUpdate, then that call should return 8 bytes of plaintext (one full DES block).

# 10.3. Disclaimer concerning sample code

For the remainder of Section 0, we enumerate the various functions defined in Cryptoki. Most functions will be shown in use in at least one sample code snippet. For the sake of brevity, sample code will frequently be somewhat incomplete. In particular, sample code will generally ignore possible error returns from C library functions, and also will not deal with Cryptoki error returns in a realistic fashion.

# 10.4. General-purpose functions

Cryptoki provides the following general-purpose functions:

## ♦ C\_Initialize

```
CK_DEFINE_FUNCTION(CK_RV, C_Initialize)(
   CK_VOID_PTR pInitArgs
);
```

**C\_Initialize** initializes the Cryptoki library. *plnitArgs* either has the value NULL\_PTR or points to a **CK\_C\_INITIALIZE\_ARGS** structure containing information on how the library should deal with multi-threaded access. If an application will not be accessing Cryptoki through multiple threads simultaneously, it can generally supply the value NULL\_PTR to **C\_Initialize** (the consequences of supplying this value will be explained below).

If plnitArgs is non-NULL\_PTR, C\_Initialize should cast it to a CK\_C\_INITIALIZE\_ARGS\_PTR and then dereference the resulting pointer to obtain the CK\_C\_INITIALIZE\_ARGS fields CreateMutex, DestroyMutex, LockMutex, UnlockMutex, flags, and pReserved. For this version of Cryptoki, the value of pReserved thereby obtained must be NULL\_PTR; if it's not, then C\_Initialize should return with the value CKR\_ARGUMENTS\_BAD.

If the CKF\_LIBRARY\_CANT\_CREATE\_OS\_THREADS flag in the *flags* field is set, that indicates that application threads which are executing calls to the Cryptoki library are not permitted to use the native operation system calls to spawn off new threads. In other words, the library's code may not create its own threads. If the library is unable to function properly under this restriction, C\_Initialize should return with the value CKR\_NEED\_TO\_CREATE\_THREADS.

A call to **C\_Initialize** specifies one of four different ways to support multi-threaded access via the value of the **CKF\_OS\_LOCKING\_OK** flag in the *flags* field and the values of the *CreateMutex*, *DestroyMutex*, *LockMutex*, and *UnlockMutex* function pointer fields:

- 1. If the flag *isn t* set, and the function pointer fields *aren t* supplied (*i.e.*, they all have the value NULL\_PTR), that means that the application *won t* be accessing the Cryptoki library from multiple threads simultaneously.
- 2. If the flag *is* set, and the function pointer fields *aren t* supplied (*i.e.*, they all have the value NULL\_PTR), that means that the application *will* be performing multi-threaded Cryptoki access, and the library needs to use the native operating system primitives to ensure safe multi-threaded access. If the library is unable to do this, **C\_Initialize** should return with the value CKR\_CANT\_LOCK.
- 3. If the flag *isn t* set, and the function pointer fields *are* supplied (*i.e.*, they all have non-NULL\_PTR values), that means that the application *will* be performing multi-threaded Cryptoki access, and the library needs to use the supplied function pointers for mutex-handling to ensure safe multi-threaded access. If the library is unable to do this, C\_Initialize should return with the value CKR\_CANT\_LOCK.
- 4. If the flag *is* set, and the function pointer fields *are* supplied (*i.e.*, they all have non-NULL\_PTR values), that means that the application *will* be performing multi-threaded Cryptoki access, and the library needs to use either the native operating system primitives or the supplied function pointers for mutex-handling to ensure safe multi-threaded access. If the library is unable to do this, **C\_Initialize** should return with the value CKR\_CANT\_LOCK.

If some, but not all, of the supplied function pointers to **C\_Initialize** are non-NULL\_PTR, then **C\_Initialize** should return with the value CKR\_ARGUMENTS\_BAD.

A call to C\_Initialize with plnitArgs set to NULL\_PTR is treated like a call to C\_Initialize with plnitArgs pointing to a CK\_C\_INITIALIZE\_ARGS which has the CreateMutex, DestroyMutex, LockMutex, UnlockMutex, and pReserved fields set to NULL\_PTR, and has the flags field set to 0.

**C\_Initialize** should be the first Cryptoki call made by an application, except for calls to **C\_GetFunctionList**. What this function actually does is implementation-dependent; typically, it might cause Cryptoki to initialize its internal memory buffers, or any other resources it requires.

If several applications are using Cryptoki, each one should call **C\_Initialize**. Every call to **C\_Initialize** should (eventually) be succeeded by a single call to **C\_Finalize**. See Section 0 for more details.

Return values: CKR\_ARGUMENTS\_BAD, CKR\_CANT\_LOCK, CKR\_CRYPTOKI\_ALREADY\_INITIALIZED, CKR\_FUNCTION\_FAILED, CKR\_GENERAL\_ERROR, CKR\_HOST\_MEMORY, CKR\_NEED\_TO\_CREATE\_THREADS, CKR\_OK.

Example: see **C\_GetInfo**.

## ♦ C Finalize

```
CK_DEFINE_FUNCTION(CK_RV, C_Finalize)(
   CK_VOID_PTR pReserved
);
```

**C\_Finalize** is called to indicate that an application is finished with the Cryptoki library. It should be the last Cryptoki call made by an application. The *pReserved* parameter is reserved for future versions; for this version, it should be set to NULL\_PTR (if **C\_Finalize** is called with a non-NULL\_PTR value for *pReserved*, it should return the value CKR\_ARGUMENTS\_BAD.

If several applications are using Cryptoki, each one should call **C\_Finalize**. Each application's call to **C\_Finalize** should be preceded by a single call to **C\_Initialize**; in between the two calls, an application can make calls to other Cryptoki functions. See Section 0 for more details.

Despite the fact that the parameters supplied to **C\_Initialize** can in general allow for safe multi-threaded access to a Cryptoki library, the behavior of **C\_Finalize** is nevertheless undefined if it is called by an application while other threads of the application are making Cryptoki calls. The exception to this exceptional behavior of **C\_Finalize** occurs when a thread calls **C\_Finalize** while another of the application s threads is blocking on Cryptoki s **C\_WaitForSlotEvent** function. When this happens, the blocked thread becomes unblocked and returns the value CKR\_CRYPTOKI\_NOT\_INITIALIZED. See **C\_WaitForSlotEvent** for more information.

Return values: CKR\_ARGUMENTS\_BAD, CKR\_CRYPTOKI\_NOT\_INITIALIZED, CKR\_FUNCTION\_FAILED, CKR\_GENERAL\_ERROR, CKR\_HOST\_MEMORY, CKR\_OK.

Example: see **C\_GetInfo**.

### ♦ C GetInfo

```
CK_DEFINE_FUNCTION(CK_RV, C_GetInfo)(
   CK_INFO_PTR pInfo
);
```

**C\_GetInfo** returns general information about Cryptoki. *pInfo* points to the location that receives the information.

Return values: CKR\_CRYPTOKI\_NOT\_INITIALIZED, CKR\_FUNCTION\_FAILED, CKR\_GENERAL\_ERROR, CKR\_HOST\_MEMORY, CKR\_OK.

Chapdwd Page 103

```
CK INFO info;
CK RV rv;
CK_C_INITIALIZE_ARGS InitArgs;
InitArgs.CreateMutex = &MyCreateMutex;
InitArgs.DestroyMutex = &MyDestroyMutex;
InitArgs.LockMutex = &MyLockMutex;
InitArgs.UnlockMutex = &MyUnlockMutex;
InitArgs.flags = CKF_OS_LOCKING_OK;
InitArgs.pReserved = NULL PTR;
rv = C_Initialize((CK_VOID_PTR)&InitArgs);
assert(rv == CKR_OK);
rv = C_GetInfo(&info);
assert(rv == CKR_OK);
if(info.version.major == 2) {
  /* Do lots of interesting cryptographic things with the token */
}
rv = C_Finalize(NULL_PTR);
assert(rv == CKR_OK);
```

## **♦** C\_GetFunctionList

```
CK_DEFINE_FUNCTION(CK_RV, C_GetFunctionList)(
    CK_FUNCTION_LIST_PTR_PTR ppFunctionList
);
```

**C\_GetFunctionList** obtains a pointer to the Cryptoki library's list of function pointers. *ppFunctionList* points to a value which will receive a pointer to the library's **CK\_FUNCTION\_LIST** structure, which in turn contains function pointers for all the Cryptoki API routines in the library. *The pointer thus obtained may point into memory which is owned by the Cryptoki library, and which may or may not be writable.* Whether or not this is the case, no attempt should be made to write to this memory.

**C\_GetFunctionList** is the only Cryptoki function which an application may call before calling **C\_Initialize**. It is provided to make it easier and faster for applications to use shared Cryptoki libraries and to use more than one Cryptoki library simultaneously.

Return values: CKR\_FUNCTION\_FAILED, CKR\_GENERAL\_ERROR, CKR\_HOST\_MEMORY, CKR\_OK.

```
CK_FUNCTION_LIST_PTR pFunctionList;
CK_C_Initialize pC_Initialize;
CK_RV rv;

/* It's OK to call C_GetFunctionList before calling C_Initialize */
rv = C_GetFunctionList(&pFunctionList);
assert(rv == CKR_OK);
pC_Initialize = pFunctionList -> C_Initialize;
```

```
/* Call the C_Initialize function in the library */
rv = (*pC_Initialize)(NULL_PTR);
```

# 10.5. Slot and token management functions

Cryptoki provides the following functions for slot and token management:

## ♦ C GetSlotList

```
CK_DEFINE_FUNCTION(CK_RV, C_GetSlotList)(
   CK_BBOOL tokenPresent,
   CK_SLOT_ID_PTR pSlotList,
   CK_ULONG_PTR pulCount
);
```

**C\_GetSlotList** is used to obtain a list of slots in the system. *tokenPresent* indicates whether the list obtained includes only those slots with a token present (TRUE), or all slots (FALSE); *pulCount* points to the location that receives the number of slots.

There are two ways for an application to call **C\_GetSlotList**:

- If pSlotList is NULL\_PTR, then all that C\_GetSlotList does is return (in \*pulCount) the number of slots, without actually returning a list of slots. The contents of the buffer pointed to by pulCount on entry to C\_GetSlotList has no meaning in this case, and the call returns the value CKR\_OK.
- 2. If *pSlotList* is not NULL\_PTR, then \**pulCount* must contain the size (in terms of **CK\_SLOT\_ID** elements) of the buffer pointed to by *pSlotList*. If that buffer is large enough to hold the list of slots, then the list is returned in it, and CKR\_OK is returned. If not, then the call to **C\_GetSlotList** returns the value CKR\_BUFFER\_TOO\_SMALL. In either case, the value \**pulCount* is set to hold the number of slots.

Because **C\_GetSlotList** does not allocate any space of its own, an application will often call **C\_GetSlotList** twice (or sometimes even more times—if an application is trying to get a list of all slots with a token present, then the number of such slots can (unfortunately) change between when the application asks for how many such slots there are and when the application asks for the slots themselves). However, multiple calls to **C\_GetSlotList** are by no means *required*.

All slots which C\_GetSlotList reports must be able to be queried as valid slots by C\_GetSlotInfo. Furthermore, the set of slots accessible through a Cryptoki library is fixed at the time that C\_Initialize is called. If an application calls C\_Initialize and C\_GetSlotList, and then the user hooks up a new hardware device, that device cannot suddenly appear as a new slot if C\_GetSlotList is called again. To recognize the new device, C\_Initialize needs to be called again (and to be able to call C\_Initialize successfully, C\_Finalize needs to be called first). Even if C\_Initialize is successfully called, it may or may not be the case that the new device will then be successfully recognized. On some platforms, it may be necessary to restart the entire system.

Return values: CKR\_BUFFER\_TOO\_SMALL, CKR\_CRYPTOKI\_NOT\_INITIALIZED, CKR\_FUNCTION\_FAILED, CKR\_GENERAL\_ERROR, CKR\_HOST\_MEMORY, CKR\_OK.

Chapdwd Page 105

```
CK_ULONG ulSlotCount, ulSlotWithTokenCount;
CK_SLOT_ID_PTR pSlotList, pSlotWithTokenList;
CK_RV rv;
/* Get list of all slots */
rv = C_GetSlotList(FALSE, NULL_PTR, &ulSlotCount);
if (rv == CKR_OK) {
  pSlotList =
    (CK_SLOT_ID_PTR) malloc(ulSlotCount*sizeof(CK_SLOT_ID));
  rv = C_GetSlotList(FALSE, pSlotList, &ulSlotCount);
  if (rv == CKR_OK) {
    /* Now use that list of all slots */
  free(pSlotList);
/* Get list of all slots with a token present */
pSlotWithTokenList = (CK SLOT ID PTR) malloc(0);
ulSlotWithTokenCount = 0;
while (1) {
  rv = C_GetSlotList(
    TRUE, pSlotWithTokenList, ulSlotWithTokenCount);
  if (rv != CKR_BUFFER_TOO_SMALL)
   break;
  pSlotWithTokenList = realloc(
    pSlotWithTokenList,
    ulSlotWithTokenList*sizeof(CK_SLOT_ID));
if (rv == CKR_OK) {
  /* Now use that list of all slots with a token present */
free(pSlotWithTokenList);
```

### ♦ C GetSlotInfo

```
CK_DEFINE_FUNCTION(CK_RV, C_GetSlotInfo)(
   CK_SLOT_ID slotID,
   CK_SLOT_INFO_PTR pInfo
);
```

**C\_GetSlotInfo** obtains information about a particular slot in the system. *slotID* is the ID of the slot; *plnfo* points to the location that receives the slot information.

Return values: CKR\_CRYPTOKI\_NOT\_INITIALIZED, CKR\_DEVICE\_ERROR, CKR\_FUNCTION\_FAILED, CKR\_GENERAL\_ERROR, CKR\_HOST\_MEMORY, CKR\_OK, CKR\_SLOT\_ID\_INVALID.

Example: see **C\_GetTokenInfo**.

## ♦ C GetTokenInfo

```
CK_DEFINE_FUNCTION(CK_RV, C_GetTokenInfo)(
   CK_SLOT_ID slotID,
   CK_TOKEN_INFO_PTR pInfo
);
```

**C\_GetTokenInfo** obtains information about a particular token in the system. *slotID* is the ID of the token's slot; *pInfo* points to the location that receives the token information.

Return values: CKR\_CRYPTOKI\_NOT\_INITIALIZED, CKR\_DEVICE\_ERROR, CKR\_DEVICE\_MEMORY, CKR\_DEVICE\_REMOVED, CKR\_FUNCTION\_FAILED, CKR\_GENERAL\_ERROR, CKR\_HOST\_MEMORY, CKR\_OK, CKR\_SLOT\_ID\_INVALID, CKR\_TOKEN\_NOT\_PRESENT, CKR\_TOKEN\_NOT\_RECOGNIZED.

## Example:

```
CK_ULONG ulCount;
CK_SLOT_ID_PTR pSlotList;
CK_SLOT_INFO slotInfo;
CK_TOKEN_INFO tokenInfo;
CK_RV rv;
rv = C_GetSlotList(FALSE, NULL_PTR, &ulCount);
if ((rv == CKR_OK) \&\& (ulCount > 0)) {
 pSlotList = (CK_SLOT_ID_PTR) malloc(ulCount*sizeof(CK_SLOT_ID));
  rv = C_GetSlotList(FALSE, pSlotList, &ulCount);
  assert(rv == CKR_OK);
  /* Get slot information for first slot */
  rv = C GetSlotInfo(pSlotList[0], &slotInfo);
  assert(rv == CKR_OK);
  /* Get token information for first slot */
  rv = C_GetTokenInfo(pSlotList[0], &tokenInfo);
  if (rv == CKR_TOKEN_NOT_PRESENT) {
  free(pSlotList);
```

## ♦ C\_WaitForSlotEvent

```
CK_DEFINE_FUNCTION(CK_RV, C_WaitForSlotEvent)(
   CK_FLAGS flags,
   CK_SLOT_ID_PTR pSlot,
   CK_VOID_PTR pReserved
);
```

**C\_WaitForSlotEvent** waits for a slot event, such as token insertion or token removal, to occur. *flags* determines whether or not the **C\_WaitForSlotEvent** call blocks (*i.e.*, waits for a slot event to occur); *pSlot* points to a location which will receive the ID of the slot that the event occurred in. *pReserved* is reserved for future versions; for this version of Cryptoki, it should be NULL\_PTR.

Chapdwd Page 107

At present, the only flag defined for use in the *flags* argument is **CKF\_DONT\_BLOCK**:

```
#define CKF DONT BLOCK 1
```

Internally, each Cryptoki application has a flag for each slot which is used to track whether or not any unrecognized events involving that slot have occurred. When an application initially calls **C\_Initialize**, every slot's event flag is cleared. Whenever a slot event occurs, the flag corresponding to the slot in which the event occurred is set.

If **C\_WaitForSlotEvent** is called with the **CKF\_DONT\_BLOCK** flag set in the *flags* argument, and some slot's event flag is set, then that event flag is cleared, and the call returns with the ID of that slot in the location pointed to by *pSlot*. If more than one slot's event flag is set at the time of the call, one such slot is chosen by the library to have its event flag cleared and to have its slot ID returned.

If C\_WaitForSlotEvent is called with the CKF\_DONT\_BLOCK flag set in the *flags* argument, and no slot's event flag is set, then the call returns with the value CKR\_NO\_EVENT. In this case, the contents of the location pointed to by *pSlot* when C\_WaitForSlotEvent are undefined.

If C\_WaitForSlotEvent is called with the CKF\_DONT\_BLOCK flag clear in the *flags* argument, then the call behaves as above, except that it will block. That is, if no slot's event flag is set at the time of the call, C\_WaitForSlotEvent will wait until some slot's event flag becomes set. If a thread of an application has a C\_WaitForSlotEvent call blocking when another thread of that application calls C\_Finalize, the C\_WaitForSlotEvent call returns with the value CKR\_CRYPTOKI\_NOT\_INITIALIZED.

Although the parameters supplied to **C\_Initialize** can in general allow for safe multi-threaded access to a Cryptoki library, **C\_WaitForSlotEvent** is exceptional in that the behavior of Cryptoki is undefined if multiple threads of a single application make simultaneous calls to **C\_WaitForSlotEvent**.

Return values: CKR\_CRYPTOKI\_NOT\_INITIALIZED, CKR\_FUNCTION\_FAILED, CKR\_GENERAL\_ERROR, CKR\_HOST\_MEMORY, CKR\_NO\_EVENT, CKR\_OK.

```
CK_FLAGS flags = 0;
CK_SLOT_ID slotID;
CK_SLOT_INFO slotInfo;

.
.
/* Block and wait for a slot event */
rv = C_WaitForSlotEvent(flags, &slotID, NULL_PTR);
assert(rv == CKR_OK);

/* See what's up with that slot */
rv = C_GetSlotInfo(slotID, &slotInfo);
assert(rv == CKR_OK);
.
.
```

### **♦** C GetMechanismList

```
CK_DEFINE_FUNCTION(CK_RV, C_GetMechanismList)(
    CK_SLOT_ID slotID,
    CK_MECHANISM_TYPE_PTR pMechanismList,
    CK_ULONG_PTR pulCount
);
```

**C\_GetMechanismList** is used to obtain a list of mechanism types supported by a token. *SlotID* is the ID of the token's slot; *pulCount* points to the location that receives the number of mechanisms.

There are two ways for an application to call **C\_GetMechanismList**:

- 1. If pMechanismList is NULL\_PTR, then all that C\_GetMechanismList does is return (in \*pulCount) the number of mechanisms, without actually returning a list of mechanisms. The contents of \*pulCount on entry to C\_GetMechanismList has no meaning in this case, and the call returns the value CKR\_OK.
- 2. If pMechanismList is not NULL\_PTR, then \*pulCount must contain the size (in terms of CK\_MECHANISM\_TYPE elements) of the buffer pointed to by pMechanismList. If that buffer is large enough to hold the list of mechanisms, then the list is returned in it, and CKR\_OK is returned. If not, then the call to C\_GetMechanismList returns the value CKR\_BUFFER\_TOO\_SMALL. In either case, the value \*pulCount\* is set to hold the number of mechanisms.

Because **C\_GetMechanismList** does not allocate any space of its own, an application will often call **C\_GetMechanismList** twice. However, this behavior is by no means required.

Return values: CKR\_BUFFER\_TOO\_SMALL, CKR\_CRYPTOKI\_NOT\_INITIALIZED, CKR\_DEVICE\_ERROR, CKR\_DEVICE\_MEMORY, CKR\_DEVICE\_REMOVED, CKR\_FUNCTION\_FAILED, CKR\_GENERAL\_ERROR, CKR\_HOST\_MEMORY, CKR\_OK, CKR\_SLOT\_ID\_INVALID, CKR\_TOKEN\_NOT\_PRESENT, CKR\_TOKEN\_NOT\_RECOGNIZED.

```
free(pMechanismList);
}
```

### ♦ C\_GetMechanismInfo

```
CK_DEFINE_FUNCTION(CK_RV, C_GetMechanismInfo)(
   CK_SLOT_ID slotID,
   CK_MECHANISM_TYPE type,
   CK_MECHANISM_INFO_PTR pInfo
);
```

**C\_GetMechanismInfo** obtains information about a particular mechanism possibly supported by a token. *slotID* is the ID of the token's slot; *type* is the type of mechanism; *pInfo* points to the location that receives the mechanism information.

Return values: CKR\_CRYPTOKI\_NOT\_INITIALIZED, CKR\_DEVICE\_ERROR, CKR\_DEVICE\_MEMORY, CKR\_DEVICE\_REMOVED, CKR\_FUNCTION\_FAILED, CKR\_GENERAL\_ERROR, CKR\_HOST\_MEMORY, CKR\_MECHANISM\_INVALID, CKR\_OK, CKR\_SLOT\_ID\_INVALID, CKR\_TOKEN\_NOT\_PRESENT, CKR\_TOKEN\_NOT\_RECOGNIZED.

## Example:

```
CK_SLOT_ID slotID;
CK_MECHANISM_INFO info;
CK_RV rv;

.
.
.
/* Get information about the CKM_MD2 mechanism for this token */
rv = C_GetMechanismInfo(slotID, CKM_MD2, &info);
if (rv == CKR_OK) {
   if (info.flags & CKF_DIGEST) {
     .
     .
   }
}
```

## ♦ C InitToken

```
CK_DEFINE_FUNCTION(CK_RV, C_InitToken)(
   CK_SLOT_ID slotID,
   CK_CHAR_PTR pPin,
   CK_ULONG ulPinLen,
   CK_CHAR_PTR pLabel
);
```

**C\_InitToken** initializes a token. *slotID* is the ID of the token's slot; *pPin* points to the SO's initial PIN (which need *not* be null-terminated); *ulPinLen* is the length in bytes of the PIN; *pLabel* points to the 32-byte label of the token (which must be padded with blank characters, and which must *not* be null-terminated).

When a token is initialized, all objects that can be destroyed are destroyed (i.e., all except for "indestructible" objects such as keys built into the token). Also, access by the normal user is

disabled until the SO sets the normal user's PIN. Depending on the token, some "default" objects may be created, and attributes of some objects may be set to default values.

If the token has a "protected authentication path", as indicated by the CKF\_PROTECTED\_AUTHENTICATION\_PATH flag in its **CK\_TOKEN\_INFO** being set, then that means that there is some way for a user to be authenticated to the token without having the application send a PIN through the Cryptoki library. One such possibility is that the user enters a PIN on a PINpad on the token itself, or on the slot device. To initialize a token with such a protected authentication path, the *pPin* parameter to **C\_InitToken** should be NULL\_PTR. During the execution of **C\_InitToken**, the SO's PIN will be entered through the protected authentication path.

If the token has a protected authentication path other than a PINpad, then it is token-dependent whether or not **C\_InitToken** can be used to initialize the token.

A token cannot be initialized if Cryptoki detects that *any* application has an open session with it; when a call to **C\_InitToken** is made under such circumstances, the call fails with error CKR\_SESSION\_EXISTS. Unfortunately, it may happen when **C\_InitToken** is called that some other application *does* have an open session with the token, but Cryptoki cannot detect this, because it cannot detect anything about other applications using the token. If this is the case, then the consequences of the **C\_InitToken** call are undefined.

Return values: CKR\_CRYPTOKI\_NOT\_INITIALIZED, CKR\_DEVICE\_ERROR, CKR\_DEVICE\_MEMORY, CKR\_DEVICE\_REMOVED, CKR\_FUNCTION\_FAILED, CKR\_GENERAL\_ERROR, CKR\_HOST\_MEMORY, CKR\_OK, CKR\_PIN\_INCORRECT, CKR\_PIN\_LOCKED, CKR\_SESSION\_EXISTS, CKR\_SLOT\_ID\_INVALID, CKR\_TOKEN\_NOT\_PRESENT, CKR\_TOKEN\_NOT\_RECOGNIZED, CKR\_TOKEN\_WRITE\_PROTECTED.

```
CK_SLOT_ID slotID;
CK_CHAR_PTR pin = "MyPIN";
CK_CHAR label[32];
CK_RV rv;

.
.
.
memset(label, ' ', sizeof(label));
memcpy(label, "My first token", strlen("My first token"));
rv = C_InitToken(slotID, pin, strlen(pin), label);
if (rv == CKR_OK) {
    .
    .
}
```

### ◆ C InitPIN

```
CK_DEFINE_FUNCTION(CK_RV, C_InitPIN)(
   CK_SESSION_HANDLE hSession,
   CK_CHAR_PTR pPin,
   CK_ULONG ulPinLen
);
```

**C\_InitPIN** initializes the normal user's PIN. *hSession* is the session's handle; *pPin* points to the normal user's PIN; *ulPinLen* is the length in bytes of the PIN.

**C\_InitPIN** can only be called in the "R/W SO Functions" state. An attempt to call it from a session in any other state fails with error CKR\_USER\_NOT\_LOGGED\_IN.

If the token has a "protected authentication path", as indicated by the CKF\_PROTECTED\_AUTHENTICATION\_PATH flag in its **CK\_TOKEN\_INFO** being set, then that means that there is some way for a user to be authenticated to the token without having the application send a PIN through the Cryptoki library. One such possibility is that the user enters a PIN on a PINpad on the token itself, or on the slot device. To initialize the normal user's PIN on a token with such a protected authentication path, the *pPin* parameter to **C\_InitPIN** should be NULL\_PTR. During the execution of **C\_InitPIN**, the SO will enter the new PIN through the protected authentication path.

If the token has a protected authentication path other than a PINpad, then it is token-dependent whether or not **C\_InitPIN** can be used to initialize the normal user's token access.

Return values: CKR\_CRYPTOKI\_NOT\_INITIALIZED, CKR\_DEVICE\_ERROR, CKR\_DEVICE\_MEMORY, CKR\_DEVICE\_REMOVED, CKR\_FUNCTION\_FAILED, CKR\_GENERAL\_ERROR, CKR\_HOST\_MEMORY, CKR\_OK, CKR\_PIN\_INVALID, CKR\_PIN\_LEN\_RANGE, CKR\_SESSION\_CLOSED, CKR\_SESSION\_READ\_ONLY, CKR\_SESSION\_HANDLE\_INVALID, CKR\_TOKEN\_WRITE\_PROTECTED, CKR\_USER\_NOT\_LOGGED\_IN.

```
CK_SESSION_HANDLE hSession;
CK_CHAR newPin[]= {"NewPIN"};
CK_RV rv;

rv = C_InitPIN(hSession, newPin, sizeof(newPin));
if (rv == CKR_OK) {
    .
    .
}
```

## ♦ C SetPIN

```
CK_DEFINE_FUNCTION(CK_RV, C_SetPIN)(
   CK_SESSION_HANDLE hSession,
   CK_CHAR_PTR pOldPin,
   CK_ULONG uloldLen,
   CK_CHAR_PTR pNewPin,
   CK_ULONG ulNewLen
);
```

**C\_SetPIN** modifies the PIN of the user that is currently logged in. *hSession* is the session's handle; *pOldPin* points to the old PIN; *ulOldLen* is the length in bytes of the old PIN; *pNewPin* points to the new PIN; *ulNewLen* is the length in bytes of the new PIN.

**C\_SetPIN** can only be called in the "R/W SO Functions" state or "R/W User Functions" state. An attempt to call it from a session in any other state fails with error CKR\_SESSION\_READ\_ONLY.

If the token has a "protected authentication path", as indicated by the CKF\_PROTECTED\_AUTHENTICATION\_PATH flag in its **CK\_TOKEN\_INFO** being set, then that means that there is some way for a user to be authenticated to the token without having the application send a PIN through the Cryptoki library. One such possibility is that the user enters a PIN on a PINpad on the token itself, or on the slot device. To modify the current user's PIN on a token with such a protected authentication path, the *pOldPin* and *pNewPin* parameters to **C\_SetPIN** should be NULL\_PTR. During the execution of **C\_SetPIN**, the current user will enter the old PIN and the new PIN through the protected authentication path. It is not specified how the PINpad should be used to enter *two* PINs; this varies.

If the token has a protected authentication path other than a PINpad, then it is token-dependent whether or not **C\_SetPIN** can be used to modify the current user's PIN.

Return values: CKR\_CRYPTOKI\_NOT\_INITIALIZED, CKR\_DEVICE\_ERROR, CKR\_DEVICE\_MEMORY, CKR\_DEVICE\_REMOVED, CKR\_FUNCTION\_FAILED, CKR\_GENERAL\_ERROR, CKR\_HOST\_MEMORY, CKR\_OK, CKR\_PIN\_INCORRECT, CKR\_PIN\_INVALID, CKR\_PIN\_LEN\_RANGE, CKR\_PIN\_LOCKED, CKR\_SESSION\_CLOSED, CKR\_SESSION\_HANDLE\_INVALID, CKR\_SESSION\_READ\_ONLY, CKR\_TOKEN\_WRITE\_PROTECTED.

```
CK_SESSION_HANDLE hSession;
CK_CHAR oldPin[] = {"OldPIN"};
CK_CHAR newPin[] = {"NewPIN"};
CK_RV rv;

rv = C_SetPIN(
   hSession, oldPin, sizeof(oldPin), newPin, sizeof(newPin));
if (rv == CKR_OK) {
   .
   .
   .
}
```

# 10.6. Session management functions

A typical application might perform the following series of steps to make use of a token (note that there are other reasonable sequences of events that an application might perform):

- 1. Select a token.
- 2. Make one or more calls to **C\_OpenSession** to obtain one or more sessions with the token.
- 3. Call **C\_Login** to log the user into the token. Since all sessions an application has with a token have a shared login state, **C\_Login** only needs to be called for one of the sessions.
- 4. Perform cryptographic operations using the sessions with the token.
- 5. Call **C\_CloseSession** once for each session that the application has with the token, or call **C\_CloseAllSessions** to close all the application's sessions simultaneously.

As has been observed, an application may have concurrent sessions with more than one token. It is also possible for a token to have concurrent sessions with more than one application.

Cryptoki provides the following functions for session management:

# ♦ C\_OpenSession

```
CK_DEFINE_FUNCTION(CK_RV, C_OpenSession)(
   CK_SLOT_ID slotID,
   CK_FLAGS flags,
   CK_VOID_PTR pApplication,
   CK_NOTIFY Notify,
   CK_SESSION_HANDLE_PTR phSession
);
```

**C\_OpenSession** opens a session between an application and a token in a particular slot. *slotID* is the slot's ID; *flags* indicates the type of session; *pApplication* is an application-defined pointer to be passed to the notification callback; *Notify* is the address of the notification callback function (see Section 0); *phSession* points to the location that receives the handle for the new session.

When opening a session with C\_OpenSession, the *flags* parameter consists of the logical OR of zero or more bit flags defined in the CK\_SESSION\_INFO data type. For legacy reasons, the CKF\_SERIAL\_SESSION bit must always be set; if a call to C\_OpenSession does not have this bit set, the call should return unsuccessfully with the error code CKR\_PARALLEL\_NOT\_SUPPORTED.

There may be a limit on the number of concurrent sessions an application may have with the token, which may depend on whether the session is "read-only" or "read/write". An attempt to open a session which does not succeed because there are too many existing sessions of some type should return CKR\_SESSION\_COUNT.

If the token is write-protected (as indicated in the **CK\_TOKEN\_INFO** structure), then only read-only sessions may be opened with it.

If the application calling **C\_OpenSession** already has a R/W SO session open with the token, then any attempt to open a R/O session with the token fails with error code CKR\_SESSION\_READ\_WRITE\_SO\_EXISTS (see Section 0).

The *Notify* callback function is used by Cryptoki to notify the application of certain events. If the application does not wish to support callbacks, it should pass a value of NULL\_PTR as the *Notify* parameter. See Section 0 for more information about application callbacks.

Return values: CKR\_CRYPTOKI\_NOT\_INITIALIZED, CKR\_DEVICE\_ERROR, CKR\_DEVICE\_MEMORY, CKR\_DEVICE\_REMOVED, CKR\_FUNCTION\_FAILED, CKR\_GENERAL\_ERROR, CKR\_HOST\_MEMORY, CKR\_OK, CKR\_SESSION\_COUNT, CKR\_SESSION\_PARALLEL\_NOT\_SUPPORTED, CKR\_SESSION\_READ\_WRITE\_SO\_EXISTS, CKR\_SLOT\_ID\_INVALID, CKR\_TOKEN\_NOT\_PRESENT, CKR\_TOKEN\_NOT\_RECOGNIZED, CKR\_TOKEN\_WRITE\_PROTECTED.

Example: see **C\_CloseSession**.

## ♦ C CloseSession

```
CK_DEFINE_FUNCTION(CK_RV, C_CloseSession)(
   CK_SESSION_HANDLE hSession
);
```

**C\_CloseSession** closes a session between an application and a token. *hSession* is the session's handle.

When a session is closed, all session objects created by the session are destroyed automatically, even if the application has other sessions "using" the objects (see Sections 0-0 for more details).

Depending on the token, when the last open session any application has with the token is closed, the token may be "ejected" from its reader (if this capability exists).

Despite the fact this **C\_CloseSession** is supposed to close a session, the return value CKR\_SESSION\_CLOSED is an *error* return. It actually indicates the (probably somewhat unlikely) event that while this function call was executing, another call was made to **C\_CloseSession** to close this particular session, and that call finished executing first. Such uses of sessions are a bad idea, and Cryptoki makes little promise of what will occur in general if an application indulges in this sort of behavior.

Return values: CKR\_CRYPTOKI\_NOT\_INITIALIZED, CKR\_DEVICE\_ERROR, CKR\_DEVICE\_MEMORY, CKR\_DEVICE\_REMOVED, CKR\_FUNCTION\_FAILED, CKR\_GENERAL\_ERROR, CKR\_HOST\_MEMORY, CKR\_OK, CKR\_SESSION\_CLOSED, CKR\_SESSION\_HANDLE\_INVALID.

#### Example:

```
CK_SLOT_ID slotID;
CK_BYTE application;
CK_NOTIFY MyNotify;
CK_SESSION_HANDLE hSession;
CK_RV rv;
```

•

```
application = 17;
MyNotify = &EncryptionSessionCallback;
rv = C_OpenSession(
    slotID, CKF_RW_SESSION,(CK_VOID_PTR) &application, MyNotify,
    &hSession);
if (rv == CKR_OK) {
    .
    .
    .
    C_CloseSession(hSession);
}
```

## **♦** C CloseAllSessions

```
CK_DEFINE_FUNCTION(CK_RV, C_CloseAllSessions)(
   CK_SLOT_ID slotID
);
```

**C\_CloseAllSessions** closes all sessions an application has with a token. *slotID* specifies the token's slot.

When a session is closed, all session objects created by the session are destroyed automatically.

Depending on the token, when the last open session any application has with the token is closed, the token may be "ejected" from its reader (if this capability exists).

Return values: CKR\_CRYPTOKI\_NOT\_INITIALIZED, CKR\_DEVICE\_ERROR, CKR\_DEVICE\_MEMORY, CKR\_DEVICE\_REMOVED, CKR\_FUNCTION\_FAILED, CKR\_GENERAL\_ERROR, CKR\_HOST\_MEMORY, CKR\_OK, CKR\_SLOT\_ID\_INVALID, CKR\_TOKEN\_NOT\_PRESENT.

Example:

```
CK_SLOT_ID slotID;
CK_RV rv;
.
.
.
rv = C_CloseAllSessions(slotID);
```

## ♦ C\_GetSessionInfo

```
CK_DEFINE_FUNCTION(CK_RV, C_GetSessionInfo)(
   CK_SESSION_HANDLE hSession,
   CK_SESSION_INFO_PTR pInfo
);
```

**C\_GetSessionInfo** obtains information about a session. *hSession* is the session's handle; *pInfo* points to the location that receives the session information.

Return values: CKR\_CRYPTOKI\_NOT\_INITIALIZED, CKR\_DEVICE\_ERROR, CKR\_DEVICE\_MEMORY, CKR\_DEVICE\_REMOVED, CKR\_FUNCTION\_FAILED,

CKR\_GENERAL\_ERROR, CKR\_HOST\_MEMORY, CKR\_OK, CKR\_SESSION\_CLOSED, CKR\_SESSION\_HANDLE\_INVALID.

## Example:

```
CK_SESSION_HANDLE hSession;
CK_SESSION_INFO info;
CK_RV rv;

.
.
.
rv = C_GetSessionInfo(hSession, &info);
if (rv == CKR_OK) {
   if (info.state == CKS_RW_USER_FUNCTIONS) {
    .
   .
   .
   .
}
.
.
}
.
.
}
```

# ♦ C\_GetOperationState

```
CK_DEFINE_FUNCTION(CK_RV, C_GetOperationState)(
   CK_SESSION_HANDLE hSession,
   CK_BYTE_PTR pOperationState,
   CK_ULONG_PTR pulOperationStateLen
);
```

**C\_GetOperationState** obtains a copy of the cryptographic operations state of a session, encoded as a string of bytes. *hSession* is the session's handle; *pOperationState* points to the location that receives the state; *pulOperationStateLen* points to the location that receives the length in bytes of the state.

Although the saved state output by **C\_GetOperationState** is not really produced by a "cryptographic mechanism", **C\_GetOperationState** nonetheless uses the convention described in Section 0 on producing output.

Precisely what the "cryptographic operations state" this function saves is varies from token to token; however, this state is what is provided as input to **C\_SetOperationState** to restore the cryptographic activities of a session.

Consider a session which is performing a message digest operation using SHA-1 (*i.e.*, the session is using the CKM\_SHA\_1 mechanism). Suppose that the message digest operation was initialized properly, and that precisely 80 bytes of data have been supplied so far as input to SHA-1. The application now wants to "save the state" of this digest operation, so that it can continue it later. In this particular case, since SHA-1 processes 512 bits (64 bytes) of input at a time, the cryptographic operations state of the session most likely consists of three distinct parts: the state of SHA-1's 160-bit internal chaining variable; the 16 bytes of unprocessed input data; and some administrative data indicating that this saved state comes from a session which was performing SHA-1 hashing. Taken together, these three pieces of information suffice to continue the current hashing operation at a later time.

Consider next a session which is performing an encryption operation with DES (a block cipher with a block size of 64 bits) in CBC (cipher-block chaining) mode (*i.e.*, the session is using the CKM\_DES\_CBC mechanism). Suppose that precisely 22 bytes of data (in addition to an IV for the CBC mode) have been supplied so far as input to DES, which means that the first two 8-byte blocks of ciphertext have already been produced and output. In this case, the cryptographic operations state of the session most likely consists of three or four distinct parts: the second 8-byte block of ciphertext (this will be used for cipher-block chaining to produce the next block of ciphertext); the 6 bytes of data still awaiting encryption; some administrative data indicating that this saved state comes from a session which was performing DES encryption in CBC mode; and possibly the DES key being used for encryption (see C\_SetOperationState for more information on whether or not the key is present in the saved state).

If a session is performing two cryptographic operations simultaneously (see Section 0), then the cryptographic operations state of the session will contain all the necessary information to restore both operations.

An attempt to save the cryptographic operations state of a session which does not currently have some active saveable cryptographic operation(s) (encryption, decryption, digesting, signing without message recovery, verification without message recovery, or some legal combination of two of these) should fail with the error CKR\_OPERATION\_NOT\_INITIALIZED.

An attempt to save the cryptographic operations state of a session which is performing an appropriate cryptographic operation (or two), but which cannot be satisfied for any of various reasons (certain necessary state information and/or key information can't leave the token, for example) should fail with the error CKR\_STATE\_UNSAVEABLE.

Return values: CKR\_BUFFER\_TOO\_SMALL, CKR\_CRYPTOKI\_NOT\_INITIALIZED, CKR\_DEVICE\_ERROR, CKR\_DEVICE\_MEMORY, CKR\_DEVICE\_REMOVED, CKR\_FUNCTION\_FAILED, CKR\_GENERAL\_ERROR, CKR\_HOST\_MEMORY, CKR\_OK, CKR\_OPERATION\_NOT\_INITIALIZED, CKR\_SESSION\_CLOSED, CKR\_SESSION\_HANDLE\_INVALID, CKR\_STATE\_UNSAVEABLE.

Example: see **C\_SetOperationState**.

# ♦ C\_SetOperationState

```
CK_DEFINE_FUNCTION(CK_RV, C_SetOperationState)(
    CK_SESSION_HANDLE hSession,
    CK_BYTE_PTR pOperationState,
    CK_ULONG ulOperationStateLen,
    CK_OBJECT_HANDLE hEncryptionKey,
    CK_OBJECT_HANDLE hAuthenticationKey
);
```

**C\_SetOperationState** restores the cryptographic operations state of a session from a string of bytes obtained with **C\_GetOperationState**. *hSession* is the session's handle; *pOperationState* points to the location holding the saved state; *ulOperationStateLen* holds the length of the saved state; *hEncryptionKey* holds a handle to the key which will be used for an ongoing encryption or decryption operation in the restored session (or 0 if no encryption or decryption key is needed, either because no such operation is ongoing in the stored session or because all the necessary key information is present in the saved state); *hAuthenticationKey* holds a handle to the key

which will be used for an ongoing signature, MACing, or verification operation in the restored session (or 0 if no such key is needed, either because no such operation is ongoing in the stored session or because all the necessary key information is present in the saved state).

The state need not have been obtained from the same session (the "source session") as it is being restored to (the "destination session"). However, the source session and destination session should have a common session state (e.g., CKS\_RW\_USER\_FUNCTIONS), and should be with a common token. There is also no guarantee that cryptographic operations state may be carried across logins, or across different Cryptoki implementations.

If C\_SetOperationState is supplied with alleged saved cryptographic operations state which it can determine is not valid saved state (or is cryptographic operations state from a session with a different session state, or is cryptographic operations state from a different token), it fails with the error CKR\_SAVED\_STATE\_INVALID.

Saved state obtained from calls to **C\_GetOperationState** may or may not contain information about keys in use for ongoing cryptographic operations. If a saved cryptographic operations state has an ongoing encryption or decryption operation, and the key in use for the operation is not saved in the state, then it must be supplied to **C\_SetOperationState** in the *hEncryptionKey* argument. If it is not, then **C\_SetOperationState** will fail and return the error CKR\_KEY\_NEEDED. If the key in use for the operation *is* saved in the state, then it *can* be supplied in the *hEncryptionKey* argument, but this is not required.

Similarly, if a saved cryptographic operations state has an ongoing signature, MACing, or verification operation, and the key in use for the operation is not saved in the state, then it must be supplied to **C\_SetOperationState** in the *hAuthenticationKey* argument. If it is not, then **C\_SetOperationState** will fail with the error CKR\_KEY\_NEEDED. If the key in use for the operation *is* saved in the state, then it *can* be supplied in the *hAuthenticationKey* argument, but this is not required.

If an *irrelevant* key is supplied to **C\_SetOperationState** call (*e.g.*, a nonzero key handle is submitted in the *hEncryptionKey* argument, but the saved cryptographic operations state supplied does not have an ongoing encryption or decryption operation, then **C\_SetOperationState** fails with the error CKR\_KEY\_NOT\_NEEDED.

If a key is supplied as an argument to C\_SetOperationState, and C\_SetOperationState can somehow detect that this key was not the key being used in the source session for the supplied cryptographic operations state (it may be able to detect this if the key or a hash of the key is present in the saved state, for example), then C\_SetOperationState fails with the error CKR\_KEY\_CHANGED.

An application can look at the CKF\_RESTORE\_KEY\_NOT\_NEEDED flag in the flags field of the CK\_TOKEN\_INFO field for a token to determine whether or not it needs to supply key handles to C\_SetOperationState calls. If this flag is TRUE, then a call to C\_SetOperationState never needs a key handle to be supplied to it. If this flag is FALSE, then at least some of the time, C\_SetOperationState requires a key handle, and so the application should probably always pass in any relevant key handles when restoring cryptographic operations state to a session.

**C\_SetOperationState** can successfully restore cryptographic operations state to a session even if that session has active cryptographic or object search operations when **C\_SetOperationState** is called (the ongoing operations are abruptly cancelled).

Return values: CKR\_CRYPTOKI\_NOT\_INITIALIZED, CKR\_DEVICE\_ERROR, CKR\_DEVICE\_MEMORY, CKR\_DEVICE\_REMOVED, CKR\_FUNCTION\_FAILED, CKR\_GENERAL\_ERROR, CKR\_HOST\_MEMORY, CKR\_KEY\_CHANGED, CKR\_KEY\_NEEDED, CKR\_KEY\_NOT\_NEEDED, CKR\_OK, CKR\_SAVED\_STATE\_INVALID, CKR\_SESSION\_CLOSED, CKR\_SESSION\_HANDLE\_INVALID.

```
CK_SESSION_HANDLE hSession;
CK_MECHANISM digestMechanism;
CK_ULONG ulStateLen;
CK_BYTE data1[] = \{0x01, 0x03, 0x05, 0x07\};
CK_BYTE data2[] = \{0x02, 0x04, 0x08\};
CK_BYTE data3[] = \{0x10, 0x0F, 0x0E, 0x0D, 0x0C\};
CK BYTE pDigest[20];
CK_ULONG ulDigestLen;
CK RV rv;
/* Initialize hash operation */
rv = C DigestInit(hSession, &digestMechanism);
assert(rv == CKR_OK);
/* Start hashing */
rv = C_DigestUpdate(hSession, data1, sizeof(data1));
assert(rv == CKR_OK);
/* Find out how big the state might be */
rv = C_GetOperationState(hSession, NULL_PTR, &ulStateLen);
assert(rv == CKR_OK);
/* Allocate some memory and then get the state */
pState = (CK_BYTE_PTR) malloc(ulStateLen);
rv = C_GetOperationState(hSession, pState, &ulStateLen);
/* Continue hashing */
rv = C_DigestUpdate(hSession, data2, sizeof(data2));
assert(rv == CKR_OK);
/* Restore state. No key handles needed */
rv = C_SetOperationState(hSession, pState, ulStateLen, 0, 0);
assert(rv == CKR_OK);
/* Continue hashing from where we saved state */
rv = C_DigestUpdate(hSession, data3, sizeof(data3));
assert(rv == CKR OK);
/* Conclude hashing operation */
ulDigestLen = sizeof(pDigest);
rv = C_DigestFinal(hSession, pDigest, &ulDigestLen);
if (rv == CKR_OK) {
 /* pDigest[] now contains the hash of 0x01030507100F0E0D0C */
}
```

# ♦ C\_Login

```
CK_DEFINE_FUNCTION(CK_RV, C_Login)(
   CK_SESSION_HANDLE hSession,
   CK_USER_TYPE userType,
   CK_CHAR_PTR pPin,
   CK_ULONG ulPinLen
);
```

**C\_Login** logs a user into a token. *hSession* is a session handle; *userType* is the user type; *pPin* points to the user's PIN; *ulPinLen* is the length of the PIN.

Depending on the user type, if the call succeeds, each of the application's sessions will enter either the "R/W SO Functions" state, the "R/W User Functions" state, or the "R/O User Functions" state.

"protected authentication path", Ιf the token has as indicated CKF\_PROTECTED\_AUTHENTICATION\_PATH flag in its CK\_TOKEN\_INFO being set, then that means that there is some way for a user to be authenticated to the token without having the application send a PIN through the Cryptoki library. One such possibility is that the user enters a PIN on a PINpad on the token itself, or on the slot device. Or the user might not even use a PIN—authentication could be achieved by some fingerprint-reading device, for example. To log into a token with a protected authentication path, the pPin parameter to C\_Login should be NULL\_PTR. When C\_Login returns, whatever authentication method supported by the token will have been performed; a return value of CKR\_OK means that the user was successfully authenticated, and a return value of CKR\_PIN\_INCORRECT means that the user was denied access.

If there are any active cryptographic or object finding operations in an application's session, and then **C\_Login** is successfully executed by that application, it may or may not be the case that those operations are still active. Therefore, before logging in, any active operations should be finished.

If the application calling  $C\_Login$  has a R/O session open with the token, then it will be unable to log the SO into a session (see Section 0). An attempt to do this will result in the error code CKR\_SESSION\_READ\_ONLY\_EXISTS.

Return values: CKR\_CRYPTOKI\_NOT\_INITIALIZED, CKR\_DEVICE\_ERROR, CKR\_DEVICE\_MEMORY, CKR\_DEVICE\_REMOVED, CKR\_FUNCTION\_FAILED, CKR\_GENERAL\_ERROR, CKR\_HOST\_MEMORY, CKR\_OK, CKR\_PIN\_EXPIRED, CKR\_PIN\_INCORRECT, CKR\_PIN\_LOCKED, CKR\_SESSION\_CLOSED, CKR\_SESSION\_HANDLE\_INVALID, CKR\_SESSION\_READ\_ONLY\_EXISTS, CKR\_USER\_ALREADY\_LOGGED\_IN, CKR\_USER\_ANOTHER\_ALREADY\_LOGGED\_IN, CKR\_USER\_PIN\_NOT\_INITIALIZED, CKR\_USER\_TOO\_MANY\_TYPES, CKR\_USER\_TYPE\_INVALID.

Example: see C\_Logout.

## ♦ C\_Logout

```
CK_DEFINE_FUNCTION(CK_RV, C_Logout)(
   CK_SESSION_HANDLE hSession
);
```

**C\_Logout** logs a user out from a token. *hSession* is the session's handle.

Depending on the current user type, if the call succeeds, each of the application's sessions will enter either the "R/W Public Session" state or the "R/O Public Session" state.

When **C\_Logout** successfully executes, any of the application's handles to private objects become invalid (even if a user is later logged back into the token, those handles remain invalid). In addition, all private session objects from sessions belonging to the application are destroyed.

If there are any active cryptographic or object-finding operations in an application's session, and then **C\_Logout** is successfully executed by that application, it may or may not be the case that those operations are still active. Therefore, before logging out, any active operations should be finished.

Return values: CKR\_CRYPTOKI\_NOT\_INITIALIZED, CKR\_DEVICE\_ERROR, CKR\_DEVICE\_MEMORY, CKR\_DEVICE\_REMOVED, CKR\_FUNCTION\_FAILED, CKR\_GENERAL\_ERROR, CKR\_HOST\_MEMORY, CKR\_OK, CKR\_SESSION\_CLOSED, CKR\_SESSION\_HANDLE\_INVALID, CKR\_USER\_NOT\_LOGGED\_IN.

### Example:

# 10.7. Object management functions

Cryptoki provides the following functions for managing objects. Additional functions provided specifically for managing key objects are described in Section 0.

## ♦ C\_CreateObject

```
CK_DEFINE_FUNCTION(CK_RV, C_CreateObject)(
   CK_SESSION_HANDLE hSession,
   CK_ATTRIBUTE_PTR pTemplate,
   CK_ULONG ulCount,
   CK_OBJECT_HANDLE_PTR phObject
);
```

**C\_CreateObject** creates a new object. *hSession* is the session's handle; *pTemplate* points to the object's template; *ulCount* is the number of attributes in the template; *phObject* points to the location that receives the new object's handle.

If a call to **C\_CreateObject** cannot support the precise template supplied to it, it will fail and return without creating any object.

If C\_CreateObject is used to create a key object, the key object will have its CKA\_LOCAL attribute set to FALSE.

Only session objects can be created during a read-only session. Only public objects can be created unless the normal user is logged in.

Return values: CKR\_ATTRIBUTE\_READ\_ONLY, CKR\_ATTRIBUTE\_TYPE\_INVALID, CKR\_ATTRIBUTE\_VALUE\_INVALID, CKR\_CRYPTOKI\_NOT\_INITIALIZED, CKR\_DEVICE\_ERROR, CKR\_DEVICE\_MEMORY, CKR\_DEVICE\_REMOVED, CKR\_FUNCTION\_FAILED, CKR\_GENERAL\_ERROR, CKR\_HOST\_MEMORY, CKR\_OK, CKR\_SESSION\_CLOSED, CKR\_SESSION\_HANDLE\_INVALID, CKR\_SESSION\_READ\_ONLY, CKR\_TEMPLATE\_INCOMPLETE, CKR\_TEMPLATE\_INCONSISTENT, CKR\_TOKEN\_WRITE\_PROTECTED, CKR\_USER\_NOT\_LOGGED\_IN.

```
CK_SESSION_HANDLE hSession;
CK_OBJECT_HANDLE
 hData,
 hCertificate,
 hKey;
CK_OBJECT_CLASS
  dataClass = CKO_DATA,
  certificateClass = CKO_CERTIFICATE,
  keyClass = CKO_PUBLIC_KEY;
CK_KEY_TYPE keyType = CKK_RSA;
CK_CHAR application[] = {"My Application"};
CK_BYTE dataValue[] = {...};
CK_BYTE subject[] = {...};
CK_BYTE id[] = {...};
CK_BYTE certificateValue[] = {...};
CK_BYTE modulus[] = {...};
CK_BYTE exponent[] = {...};
CK_BYTE true = TRUE;
CK_ATTRIBUTE dataTemplate[] = {
  {CKA_CLASS, &dataClass, sizeof(dataClass)},
  {CKA_TOKEN, &true, sizeof(true)},
  {CKA_APPLICATION, application, sizeof(application)},
  {CKA VALUE, dataValue, sizeof(dataValue)}
CK_ATTRIBUTE certificateTemplate[] = {
```

```
{CKA_CLASS, &certificateClass, sizeof(certificateClass)},
   CKA_TOKEN, &true, sizeof(true)},
   CKA_SUBJECT, subject, sizeof(subject)},
  CKA_ID, id, sizeof(id)},
  {CKA_VALUE, certificateValue, sizeof(certificateValue)}
CK_ATTRIBUTE keyTemplate[] = {
   CKA_CLASS, &keyClass, sizeof(keyClass)},
   CKA_KEY_TYPE, &keyType, sizeof(keyType)},
   CKA_WRAP, &true, sizeof(true)},
   CKA_MODULUS, modulus, sizeof(modulus)},
  {CKA_PUBLIC_EXPONENT, exponent, sizeof(exponent)}
CK_RV rv;
/* Create a data object */
rv = C CreateObject(hSession, &dataTemplate, 4, &hData);
if (rv == CKR_OK) {
/* Create a certificate object */
rv = C_CreateObject(
 hSession, &certificateTemplate, 5, &hCertificate);
if (rv == CKR_OK) {
/* Create an RSA public key object */
rv = C_CreateObject(hSession, &keyTemplate, 5, &hKey);
if (rv == CKR_OK) {
}
```

# ♦ C\_CopyObject

```
CK_DEFINE_FUNCTION(CK_RV, C_CopyObject)(
   CK_SESSION_HANDLE hSession,
   CK_OBJECT_HANDLE hObject,
   CK_ATTRIBUTE_PTR pTemplate,
   CK_ULONG ulCount,
   CK_OBJECT_HANDLE_PTR phNewObject
);
```

**C\_CopyObject** copies an object, creating a new object for the copy. *hSession* is the session's handle; *hObject* is the object's handle; *pTemplate* points to the template for the new object; *ulCount* is the number of attributes in the template; *phNewObject* points to the location that receives the handle for the copy of the object.

The template may specify new values for any attributes of the object that can ordinarily be modified (*e.g.*, in the course of copying a secret key, a key's **CKA\_EXTRACTABLE** attribute may be changed from TRUE to FALSE, but not the other way around. If this change is made, the new key's **CKA\_NEVER\_EXTRACTABLE** attribute will have the value FALSE. Similarly, the template may specify that the new key's **CKA\_SENSITIVE** attribute be TRUE; the new key will have the same value for its **CKA\_ALWAYS\_SENSITIVE** attribute as the original key). It may also specify new values of the **CKA\_TOKEN** and **CKA\_PRIVATE** attributes (*e.g.*, to copy a session object to a token object). If the template specifies a value of an attribute which is incompatible with other existing attributes of the object, the call fails with the return code CKR\_TEMPLATE\_INCONSISTENT.

If a call to **C\_CopyObject** cannot support the precise template supplied to it, it will fail and return without creating any object.

Only session objects can be created during a read-only session. Only public objects can be created unless the normal user is logged in.

Return values: CKR\_ATTRIBUTE\_READ\_ONLY, CKR\_ATTRIBUTE\_TYPE\_INVALID, CKR\_ATTRIBUTE\_VALUE\_INVALID, CKR\_CRYPTOKI\_NOT\_INITIALIZED, CKR\_DEVICE\_ERROR, CKR\_DEVICE\_MEMORY, CKR\_DEVICE\_REMOVED, CKR\_FUNCTION\_FAILED, CKR\_GENERAL\_ERROR, CKR\_HOST\_MEMORY, CKR\_OBJECT\_HANDLE\_INVALID, CKR\_OK, CKR\_SESSION\_CLOSED, CKR\_SESSION\_HANDLE\_INVALID, CKR\_SESSION\_READ\_ONLY, CKR\_TEMPLATE\_INCONSISTENT, CKR\_TOKEN\_WRITE\_PROTECTED, CKR\_USER\_NOT\_LOGGED\_IN.

```
CK_SESSION_HANDLE hSession;
CK_OBJECT_HANDLE hKey, hNewKey;
CK_OBJECT_CLASS keyClass = CKO_SECRET_KEY;
CK_KEY_TYPE keyType = CKK_DES;
CK_BYTE id[] = {...};
CK_BYTE keyValue[] = {...};
CK_BYTE false = FALSE;
CK_BYTE true = TRUE;
CK_ATTRIBUTE keyTemplate[] = {
   CKA_CLASS, &keyClass, sizeof(keyClass)},
   CKA_KEY_TYPE, &keyType, sizeof(keyType)},
   CKA_TOKEN, &false, sizeof(false)},
   CKA_ID, id, sizeof(id)},
  {CKA_VALUE, keyValue, sizeof(keyValue)}
CK ATTRIBUTE copyTemplate[] = {
  {CKA_TOKEN, &true, sizeof(true)}
CK RV rv;
/* Create a DES secret key session object */
rv = C_CreateObject(hSession, &keyTemplate, 5, &hKey);
if (rv == CKR_OK) {
  /* Create a copy which is a token object */
  rv = C_CopyObject(hSession, hKey, &copyTemplate, 1, &hNewKey);
```

```
·
·
·
}
```

# ♦ C\_DestroyObject

```
CK_DEFINE_FUNCTION(CK_RV, C_DestroyObject)(
   CK_SESSION_HANDLE hSession,
   CK_OBJECT_HANDLE hObject
);
```

**C\_DestroyObject** destroys an object. *hSession* is the session's handle; and *hObject* is the object's handle.

Only session objects can be destroyed during a read-only session. Only public objects can be destroyed unless the normal user is logged in.

Return values: CKR\_CRYPTOKI\_NOT\_INITIALIZED, CKR\_DEVICE\_ERROR, CKR\_DEVICE\_MEMORY, CKR\_DEVICE\_REMOVED, CKR\_FUNCTION\_FAILED, CKR\_GENERAL\_ERROR, CKR\_HOST\_MEMORY, CKR\_OBJECT\_HANDLE\_INVALID, CKR\_OK, CKR\_SESSION\_CLOSED, CKR\_SESSION\_HANDLE\_INVALID, CKR\_SESSION\_READ\_ONLY, CKR\_TOKEN\_WRITE\_PROTECTED.

Example: see **C\_GetObjectSize**.

# ♦ C\_GetObjectSize

```
CK_DEFINE_FUNCTION(CK_RV, C_GetObjectSize)(
   CK_SESSION_HANDLE hSession,
   CK_OBJECT_HANDLE hObject,
   CK_ULONG_PTR pulSize
);
```

**C\_GetObjectSize** gets the size of an object in bytes. *hSession* is the session's handle; *hObject* is the object's handle; *pulSize* points to the location that receives the size in bytes of the object.

Cryptoki does not specify what the precise meaning of an object's size is. Intuitively, it is some measure of how much token memory the object takes up. If an application deletes (say) a private object of size S, it might be reasonable to assume that the *ulFreePrivateMemory* field of the token's **CK\_TOKEN\_INFO** structure increases by approximately S.

Return values: CKR\_CRYPTOKI\_NOT\_INITIALIZED, CKR\_DEVICE\_ERROR, CKR\_DEVICE\_MEMORY, CKR\_DEVICE\_REMOVED, CKR\_FUNCTION\_FAILED, CKR\_GENERAL\_ERROR, CKR\_HOST\_MEMORY, CKR\_INFORMATION\_SENSITIVE, CKR\_OBJECT\_HANDLE\_INVALID, CKR\_OK, CKR\_SESSION\_CLOSED, CKR\_SESSION\_HANDLE\_INVALID.

```
CK_SESSION_HANDLE hSession;
CK_OBJECT_HANDLE hObject;
CK_OBJECT_CLASS dataClass = CKO_DATA;
CK_CHAR application[] = {"My Application"};
```

```
CK_BYTE dataValue[] = {...};
CK_BYTE value[] = {...};
CK_BYTE true = TRUE;
CK_ATTRIBUTE template[] = {
   CKA_CLASS, &dataClass, sizeof(dataClass)},
   CKA_TOKEN, &true, sizeof(true)},
   CKA_APPLICATION, application, sizeof(application)},
  {CKA_VALUE, value, sizeof(value)}
CK ULONG ulSize;
CK_RV rv;
rv = C_CreateObject(hSession, &template, 4, &hObject);
if (rv == CKR OK) {
  rv = C_GetObjectSize(hSession, hObject, &ulSize);
  if (rv != CKR INFORMATION SENSITIVE) {
  }
  rv = C_DestroyObject(hSession, hObject);
}
```

# ♦ C\_GetAttributeValue

```
CK_DEFINE_FUNCTION(CK_RV, C_GetAttributeValue)(
   CK_SESSION_HANDLE hSession,
   CK_OBJECT_HANDLE hObject,
   CK_ATTRIBUTE_PTR pTemplate,
   CK_ULONG ulCount
);
```

**C\_GetAttributeValue** obtains the value of one or more attributes of an object. *hSession* is the session's handle; *hObject* is the object's handle; *pTemplate* points to a template that specifies which attribute values are to be obtained, and receives the attribute values; *ulCount* is the number of attributes in the template.

For each (*type*, *pValue*, *ulValueLen*) triple in the template, **C\_GetAttributeValue** performs the following algorithm:

- 1. If the specified attribute (*i.e.*, the attribute specified by the *type* field) for the object cannot be revealed because the object is sensitive or unextractable, then the *ulValueLen* field in that triple is modified to hold the value -1 (*i.e.*, when it is cast to a CK\_LONG, it holds -1).
- 2. Otherwise, if the specified attribute for the object is invalid (the object does not possess such an attribute), then the *ulValueLen* field in that triple is modified to hold the value -1.
- 3. Otherwise, if the *pValue* field has the value NULL\_PTR, then the *ulValueLen* field is modified to hold the exact length of the specified attribute for the object.

4. Otherwise, if the length specified in *ulValueLen* is large enough to hold the value of the specified attribute for the object, then that attribute is copied into the buffer located at *pValue*, and the *ulValueLen* field is modified to hold the exact length of the attribute.

5. Otherwise, the *ulValueLen* field is modified to hold the value -1.

If case 1 applies to any of the requested attributes, then the call should return the value CKR\_ATTRIBUTE\_SENSITIVE. If case 2 applies to any of the requested attributes, then the call should return the value CKR\_ATTRIBUTE\_TYPE\_INVALID. If case 5 applies to any of the requested attributes, then the call should return the value CKR\_BUFFER\_TOO\_SMALL. As usual, if more than one of these error codes is applicable, Cryptoki may return any of them. Only if none of them applies to any of the requested attributes will CKR\_OK be returned.

Note that the error codes CKR\_ATTRIBUTE\_SENSITIVE, CKR\_ATTRIBUTE\_TYPE\_INVALID, and CKR\_BUFFER\_TOO\_SMALL do not denote true errors for C\_GetAttributeValue. If a call to C\_GetAttributeValue returns any of these three values, then the call must nonetheless have processed *every* attribute in the template supplied to C\_GetAttributeValue. Each attribute in the template whose value *can be* returned by the call to C\_GetAttributeValue *will be* returned by the call to C\_GetAttributeValue.

Return values: CKR\_ATTRIBUTE\_SENSITIVE, CKR\_ATTRIBUTE\_TYPE\_INVALID, CKR\_BUFFER\_TOO\_SMALL, CKR\_CRYPTOKI\_NOT\_INITIALIZED, CKR\_DEVICE\_ERROR, CKR\_DEVICE\_MEMORY, CKR\_DEVICE\_REMOVED, CKR\_FUNCTION\_FAILED, CKR\_GENERAL\_ERROR, CKR\_HOST\_MEMORY, CKR\_OBJECT\_HANDLE\_INVALID, CKR\_OK, CKR\_SESSION\_CLOSED, CKR\_SESSION\_HANDLE\_INVALID.

```
CK_SESSION_HANDLE hSession;
CK_OBJECT_HANDLE hObject;
CK_BYTE_PTR pModulus, pExponent;
CK_ATTRIBUTE template[] = {
  {CKA_MODULUS, NULL_PTR, 0},
  {CKA_PUBLIC_EXPONENT, NULL_PTR, 0}
};
CK_RV rv;
rv = C_GetAttributeValue(hSession, hObject, &template, 2);
if (rv == CKR_OK) {
  pModulus = (CK_BYTE_PTR) malloc(template[0].ulValueLen);
  template[0].pValue = pModulus;
  /* template[0].ulValueLen was set by C_GetAttributeValue */
  pExponent = (CK_BYTE_PTR) malloc(template[1].ulValueLen);
  template[1].pValue = pExponent;
  /* template[1].ulValueLen was set by C_GetAttributeValue */
  rv = C GetAttributeValue(hSession, hObject, &template, 2);
  if (rv == CKR_OK) {
  }
```

```
free(pModulus);
free(pExponent);
}
```

## ♦ C\_SetAttributeValue

```
CK_DEFINE_FUNCTION(CK_RV, C_SetAttributeValue)(
   CK_SESSION_HANDLE hSession,
   CK_OBJECT_HANDLE hObject,
   CK_ATTRIBUTE_PTR pTemplate,
   CK_ULONG ulCount
);
```

**C\_SetAttributeValue** modifies the value of one or more attributes of an object. *hSession* is the session's handle; *hObject* is the object's handle; *pTemplate* points to a template that specifies which attribute values are to be modified and their new values; *ulCount* is the number of attributes in the template.

Only session objects can be modified during a read-only session.

The template may specify new values for any attributes of the object that can be modified. If the template specifies a value of an attribute which is incompatible with other existing attributes of the object, the call fails with the return code CKR\_TEMPLATE\_INCONSISTENT.

Not all attributes can be modified; see Section 0 for more details.

Return values: CKR\_ATTRIBUTE\_READ\_ONLY, CKR\_ATTRIBUTE\_TYPE\_INVALID, CKR\_ATTRIBUTE\_VALUE\_INVALID, CKR\_CRYPTOKI\_NOT\_INITIALIZED, CKR\_DEVICE\_ERROR, CKR\_DEVICE\_MEMORY, CKR\_DEVICE\_REMOVED, CKR\_FUNCTION\_FAILED, CKR\_GENERAL\_ERROR, CKR\_HOST\_MEMORY, CKR\_OBJECT\_HANDLE\_INVALID, CKR\_OK, CKR\_SESSION\_CLOSED, CKR\_SESSION\_HANDLE\_INVALID, CKR\_SESSION\_READ\_ONLY, CKR\_TEMPLATE\_INCONSISTENT, CKR\_TOKEN\_WRITE\_PROTECTED.

```
CK_SESSION_HANDLE hSession;
CK_OBJECT_HANDLE hObject;
CK_CHAR label[] = { "New label"};
CK_ATTRIBUTE template[] = {
    CKA_LABEL, label, sizeof(label)
};
CK_RV rv;

.
.
.
.
rv = C_SetAttributeValue(hSession, hObject, &template, 1);
if (rv == CKR_OK) {
    .
.
.
.
}
```

# ♦ C\_FindObjectsInit

```
CK_DEFINE_FUNCTION(CK_RV, C_FindObjectsInit)(
   CK_SESSION_HANDLE hSession,
   CK_ATTRIBUTE_PTR pTemplate,
   CK_ULONG ulCount
);
```

**C\_FindObjectsInit** initializes a search for token and session objects that match a template. *hSession* is the session's handle; *pTemplate* points to a search template that specifies the attribute values to match; *ulCount* is the number of attributes in the search template. The matching criterion is an exact byte-for-byte match with all attributes in the template. To find all objects, set *ulCount* to 0.

After calling C\_FindObjectsInit, the application may call C\_FindObjects one or more times to obtain handles for objects matching the template, and then eventually call C\_FindObjectsFinal to finish the active search operation. At most one search operation may be active at a given time in a given session.

The object search operation will only find objects that the session can view. For example, an object search in an "R/W Public Session" will not find any private objects (even if one of the attributes in the search template specifies that the search is for private objects).

If a search operation is active, and objects are created or destroyed which fit the search template for the active search operation, then those objects may or may not be found by the search operation. Note that this means that, under these circumstances, the search operation may return invalid object handles.

Even though **C\_FindObjectsInit** can return the values CKR\_ATTRIBUTE\_TYPE\_INVALID and CKR\_ATTRIBUTE\_VALUE\_INVALID, it is not required to. For example, if it is given a search template with nonexistent attributes in it, it can return CKR\_ATTRIBUTE\_TYPE\_INVALID, or it can initialize a search operation which will match no objects and return CKR\_OK.

Return values: CKR\_ATTRIBUTE\_TYPE\_INVALID, CKR\_ATTRIBUTE\_VALUE\_INVALID, CKR\_CRYPTOKI\_NOT\_INITIALIZED, CKR\_DEVICE\_ERROR, CKR\_DEVICE\_MEMORY, CKR\_DEVICE\_REMOVED, CKR\_FUNCTION\_FAILED, CKR\_GENERAL\_ERROR, CKR\_HOST\_MEMORY, CKR\_OK, CKR\_OPERATION\_ACTIVE, CKR\_SESSION\_CLOSED, CKR\_SESSION\_HANDLE\_INVALID.

Example: see **C\_FindObjectsFinal**.

# ♦ C\_FindObjects

```
CK_DEFINE_FUNCTION(CK_RV, C_FindObjects)(
   CK_SESSION_HANDLE hSession,
   CK_OBJECT_HANDLE_PTR phObject,
   CK_ULONG ulMaxObjectCount,
   CK_ULONG_PTR pulObjectCount
);
```

**C\_FindObjects** continues a search for token and session objects that match a template, obtaining additional object handles. *hSession* is the session's handle; *phObject* points to the location that receives the list (array) of additional object handles; *ulMaxObjectCount* is the maximum number

of object handles to be returned; *pulObjectCount* points to the location that receives the actual number of object handles returned.

If there are no more objects matching the template, then the location that *pulObjectCount* points to receives the value 0.

The search must have been initialized with **C\_FindObjectsInit**.

Return values: CKR\_CRYPTOKI\_NOT\_INITIALIZED, CKR\_DEVICE\_ERROR, CKR\_DEVICE\_MEMORY, CKR\_DEVICE\_REMOVED, CKR\_FUNCTION\_FAILED, CKR\_GENERAL\_ERROR, CKR\_HOST\_MEMORY, CKR\_OK, CKR\_OPERATION\_NOT\_INITIALIZED, CKR\_SESSION\_CLOSED, CKR\_SESSION\_HANDLE\_INVALID.

Example: see **C\_FindObjectsFinal**.

# **♦** C\_FindObjectsFinal

```
CK_DEFINE_FUNCTION(CK_RV, C_FindObjectsFinal)(
    CK_SESSION_HANDLE hSession
);
```

**C\_FindObjectsFinal** terminates a search for token and session objects. *hSession* is the session's handle.

Return values: CKR\_CRYPTOKI\_NOT\_INITIALIZED, CKR\_DEVICE\_ERROR, CKR\_DEVICE\_MEMORY, CKR\_DEVICE\_REMOVED, CKR\_FUNCTION\_FAILED, CKR\_GENERAL\_ERROR, CKR\_HOST\_MEMORY, CKR\_OK, CKR\_OPERATION\_NOT\_INITIALIZED, CKR\_SESSION\_CLOSED, CKR\_SESSION\_HANDLE\_INVALID.

```
CK_SESSION_HANDLE hSession;
CK_OBJECT_HANDLE hObject;
CK_ULONG ulObjectCount;
CK_RV rv;

.
.
.
.
rv = C_FindObjectsInit(hSession, NULL_PTR, 0);
assert(rv == CKR_OK);
while (1) {
   rv = C_FindObjects(hSession, &hObject, 1, &ulObjectCount);
   if (rv != CKR_OK || ulObjectCount == 0)
        break;
   .
.
}
rv = C_FindObjectsFinal(hSession);
assert(rv == CKR_OK);
```

### 10.8. Encryption functions

Cryptoki provides the following functions for encrypting data:

## ♦ C\_EncryptInit

```
CK_DEFINE_FUNCTION(CK_RV, C_EncryptInit)(
   CK_SESSION_HANDLE hSession,
   CK_MECHANISM_PTR pMechanism,
   CK_OBJECT_HANDLE hKey
);
```

**C\_EncryptInit** initializes an encryption operation. *hSession* is the session's handle; *pMechanism* points to the encryption mechanism; *hKey* is the handle of the encryption key.

The **CKA\_ENCRYPT** attribute of the encryption key, which indicates whether the key supports encryption, must be TRUE.

After calling C\_EncryptInit, the application can either call C\_Encrypt to encrypt data in a single part; or call C\_EncryptUpdate zero or more times, followed by C\_EncryptFinal, to encrypt data in multiple parts. The encryption operation is active until the application uses a call to C\_Encrypt or C\_EncryptFinal to actually obtain the final piece of ciphertext. To process additional data (in single or multiple parts), the application must call C\_EncryptInit again.

Return values: CKR\_CRYPTOKI\_NOT\_INITIALIZED, CKR\_DEVICE\_ERROR, CKR\_DEVICE\_MEMORY, CKR\_DEVICE\_REMOVED, CKR\_FUNCTION\_CANCELED, CKR\_FUNCTION\_FAILED, CKR\_GENERAL\_ERROR, CKR\_HOST\_MEMORY, CKR\_KEY\_FUNCTION\_NOT\_PERMITTED, CKR\_KEY\_HANDLE\_INVALID, CKR\_KEY\_SIZE\_RANGE, CKR\_KEY\_TYPE\_INCONSISTENT, CKR\_MECHANISM\_INVALID, CKR\_MECHANISM\_PARAM\_INVALID, CKR\_OK, CKR\_OPERATION\_ACTIVE, CKR\_SESSION\_CLOSED, CKR\_SESSION\_HANDLE\_INVALID, CKR\_USER\_NOT\_LOGGED\_IN.

Example: see **C\_EncryptFinal**.

# **♦** C\_Encrypt

```
CK_DEFINE_FUNCTION(CK_RV, C_Encrypt)(
   CK_SESSION_HANDLE hSession,
   CK_BYTE_PTR pData,
   CK_ULONG ulDataLen,
   CK_BYTE_PTR pEncryptedData,
   CK_ULONG_PTR pulEncryptedDataLen
);
```

**C\_Encrypt** encrypts single-part data. *hSession* is the session's handle; *pData* points to the data; *ulDataLen* is the length in bytes of the data; *pEncryptedData* points to the location that receives the encrypted data; *pulEncryptedDataLen* points to the location that holds the length in bytes of the encrypted data.

**C\_Encrypt** uses the convention described in Section 0 on producing output.

The encryption operation must have been initialized with C\_EncryptInit. A call to C\_Encrypt always terminates the active encryption operation unless it returns CKR\_BUFFER\_TOO\_SMALL or is a successful call (*i.e.*, one which returns CKR\_OK) to determine the length of the buffer needed to hold the ciphertext.

For some encryption mechanisms, the input plaintext data has certain length constraints (either because the mechanism can only encrypt relatively short pieces of plaintext, or because the mechanism's input data must consist of an integral number of blocks). If these constraints are not satisfied, then **C\_Encrypt** will fail with return code CKR\_DATA\_LEN\_RANGE.

The plaintext and ciphertext can be in the same place, *i.e.*, it is OK if *pData* and *pEncryptedData* point to the same location.

For most mechanisms, C\_Encrypt is equivalent to a sequence of C\_EncryptUpdate operations followed by C\_EncryptFinal.

Return values: CKR\_BUFFER\_TOO\_SMALL, CKR\_CRYPTOKI\_NOT\_INITIALIZED, CKR\_DATA\_INVALID, CKR\_DATA\_LEN\_RANGE, CKR\_DEVICE\_ERROR, CKR\_DEVICE\_MEMORY, CKR\_DEVICE\_REMOVED, CKR\_FUNCTION\_CANCELED, CKR\_FUNCTION\_FAILED, CKR\_GENERAL\_ERROR, CKR\_HOST\_MEMORY, CKR\_OK, CKR\_OPERATION\_NOT\_INITIALIZED, CKR\_SESSION\_CLOSED, CKR\_SESSION\_HANDLE\_INVALID.

Example: see **C\_EncryptFinal** for an example of similar functions.

# **♦** C\_EncryptUpdate

```
CK_DEFINE_FUNCTION(CK_RV, C_EncryptUpdate)(
   CK_SESSION_HANDLE hSession,
   CK_BYTE_PTR pPart,
   CK_ULONG ulPartLen,
   CK_BYTE_PTR pEncryptedPart,
   CK_ULONG_PTR pulEncryptedPartLen
);
```

**C\_EncryptUpdate** continues a multiple-part encryption operation, processing another data part. *hSession* is the session's handle; *pPart* points to the data part; *ulPartLen* is the length of the data part; *pEncryptedPart* points to the location that receives the encrypted data part; *pulEncryptedPartLen* points to the location that holds the length in bytes of the encrypted data part.

C\_EncryptUpdate uses the convention described in Section 0 on producing output.

The encryption operation must have been initialized with C\_EncryptInit. This function may be called any number of times in succession. A call to C\_EncryptUpdate which results in an error other than CKR\_BUFFER\_TOO\_SMALL terminates the current encryption operation.

The encryption operation must have been initialized with **C\_EncryptInit**. A call to **C\_Encrypt** always terminates the active encryption operation unless it returns CKR\_BUFFER\_TOO\_SMALL or is a successful call (*i.e.*, one which returns CKR\_OK) to determine the length of the buffer needed to hold the ciphertext.

The plaintext and ciphertext can be in the same place, *i.e.*, it is OK if *pPart* and *pEncryptedPart* point to the same location.

Return values: CKR\_BUFFER\_TOO\_SMALL, CKR\_CRYPTOKI\_NOT\_INITIALIZED, CKR\_DATA\_LEN\_RANGE, CKR\_DEVICE\_ERROR, CKR\_DEVICE\_MEMORY, CKR\_DEVICE\_REMOVED, CKR\_FUNCTION\_CANCELED, CKR\_FUNCTION\_FAILED, CKR\_GENERAL\_ERROR, CKR\_HOST\_MEMORY, CKR\_OK, CKR\_OPERATION\_NOT\_INITIALIZED, CKR\_SESSION\_CLOSED, CKR\_SESSION\_HANDLE\_INVALID.

Example: see C\_EncryptFinal.

### ♦ C\_EncryptFinal

```
CK_DEFINE_FUNCTION(CK_RV, C_EncryptFinal)(
   CK_SESSION_HANDLE hSession,
   CK_BYTE_PTR pLastEncryptedPart,
   CK_ULONG_PTR pulLastEncryptedPartLen
);
```

**C\_EncryptFinal** finishes a multiple-part encryption operation. *hSession* is the session's handle; *pLastEncryptedPart* points to the location that receives the last encrypted data part, if any; *pulLastEncryptedPartLen* points to the location that holds the length of the last encrypted data part.

**C\_EncryptFinal** uses the convention described in Section 0 on producing output.

The encryption operation must have been initialized with **C\_EncryptInit**. A call to **C\_EncryptFinal** always terminates the active encryption operation unless it returns CKR\_BUFFER\_TOO\_SMALL or is a successful call (*i.e.*, one which returns CKR\_OK) to determine the length of the buffer needed to hold the ciphertext.

For some multi-part encryption mechanisms, the input plaintext data has certain length constraints, because the mechanism's input data must consist of an integral number of blocks. If these constraints are not satisfied, then **C\_EncryptFinal** will fail with return code CKR\_DATA\_LEN\_RANGE.

Return values: CKR\_BUFFER\_TOO\_SMALL, CKR\_CRYPTOKI\_NOT\_INITIALIZED, CKR\_DATA\_LEN\_RANGE, CKR\_DEVICE\_ERROR, CKR\_DEVICE\_MEMORY, CKR\_DEVICE\_REMOVED, CKR\_FUNCTION\_CANCELED, CKR\_FUNCTION\_FAILED, CKR\_GENERAL\_ERROR, CKR\_HOST\_MEMORY, CKR\_OK, CKR\_OPERATION\_NOT\_INITIALIZED, CKR\_SESSION\_CLOSED, CKR\_SESSION\_HANDLE\_INVALID.

```
#define PLAINTEXT_BUF_SZ 200
#define CIPHERTEXT_BUF_SZ 256

CK_ULONG firstPieceLen, secondPieceLen;
CK_SESSION_HANDLE hSession;
CK_OBJECT_HANDLE hKey;
CK_BYTE iv[8];
CK_MECHANISM mechanism = {
```

```
CKM_DES_CBC_PAD, iv, sizeof(iv)
};
CK_BYTE data[PLAINTEXT_BUF_SZ];
CK_BYTE encryptedData[CIPHERTEXT_BUF_SZ];
CK_ULONG ulEncryptedDatalLen;
CK_ULONG ulEncryptedData2Len;
CK_ULONG ulEncryptedData3Len;
CK_RV rv;
firstPieceLen = 90;
secondPieceLen = PLAINTEXT_BUF_SZ-firstPieceLen;
rv = C_EncryptInit(hSession, &mechanism, hKey);
if (rv == CKR_OK) {
  /* Encrypt first piece */
 ulEncryptedData1Len = sizeof(encryptedData);
  rv = C EncryptUpdate(
   hSession,
   &data[0], firstPieceLen,
   &encryptedData[0], &ulEncryptedData1Len);
  if (rv != CKR_OK) {
  }
  /* Encrypt second piece */
  ulEncryptedData2Len = sizeof(encryptedData)-ulEncryptedData1Len;
  rv = C_EncryptUpdate(
   hSession,
    &data[firstPieceLen], secondPieceLen,
    &encryptedData[ulEncryptedData1Len], &ulEncryptedData2Len);
  if (rv != CKR_OK) {
  }
  /* Get last little encrypted bit */
  ulEncryptedData3Len =
    sizeof(encryptedData)-ulEncryptedData1Len-ulEncryptedData2Len;
  rv = C_EncryptFinal(
   hSession,
    \& encrypted Data[ulEncrypted Data1Len+ulEncrypted Data2Len]\,,
    &ulEncryptedData3Len);
  if (rv != CKR_OK) {
 }
```

### 10.9. Decryption functions

Cryptoki provides the following functions for decrypting data:

## ♦ C\_DecryptInit

```
CK_DEFINE_FUNCTION(CK_RV, C_DecryptInit)(
   CK_SESSION_HANDLE hSession,
   CK_MECHANISM_PTR pMechanism,
   CK_OBJECT_HANDLE hKey
);
```

**C\_DecryptInit** initializes a decryption operation. *hSession* is the session's handle; *pMechanism* points to the decryption mechanism; *hKey* is the handle of the decryption key.

The **CKA\_DECRYPT** attribute of the decryption key, which indicates whether the key supports decryption, must be TRUE.

After calling C\_DecryptInit, the application can either call C\_Decrypt to decrypt data in a single part; or call C\_DecryptUpdate zero or more times, followed by C\_DecryptFinal, to decrypt data in multiple parts. The decryption operation is active until the application uses a call to C\_Decrypt or C\_DecryptFinal to actually obtain the final piece of plaintext. To process additional data (in single or multiple parts), the application must call C\_DecryptInit again

Return values: CKR\_CRYPTOKI\_NOT\_INITIALIZED, CKR\_DEVICE\_ERROR, CKR\_DEVICE\_MEMORY, CKR\_DEVICE\_REMOVED, CKR\_FUNCTION\_CANCELED, CKR\_FUNCTION\_FAILED, CKR\_GENERAL\_ERROR, CKR\_HOST\_MEMORY, CKR\_KEY\_FUNCTION\_NOT\_PERMITTED, CKR\_KEY\_HANDLE\_INVALID, CKR\_KEY\_SIZE\_RANGE, CKR\_KEY\_TYPE\_INCONSISTENT, CKR\_MECHANISM\_INVALID, CKR\_MECHANISM\_PARAM\_INVALID, CKR\_OK, CKR\_OPERATION\_ACTIVE, CKR\_SESSION\_CLOSED, CKR\_SESSION\_HANDLE\_INVALID, CKR\_USER\_NOT\_LOGGED\_IN.

Example: see C\_DecryptFinal.

# ♦ C\_Decrypt

```
CK_DEFINE_FUNCTION(CK_RV, C_Decrypt)(
   CK_SESSION_HANDLE hSession,
   CK_BYTE_PTR pEncryptedData,
   CK_ULONG ulEncryptedDataLen,
   CK_BYTE_PTR pData,
   CK_ULONG_PTR pulDataLen
);
```

**C\_Decrypt** decrypts encrypted data in a single part. *hSession* is the session's handle; *pEncryptedData* points to the encrypted data; *ulEncryptedDataLen* is the length of the encrypted data; *pData* points to the location that receives the recovered data; *pulDataLen* points to the location that holds the length of the recovered data.

**C\_Decrypt** uses the convention described in Section 0 on producing output.

The decryption operation must have been initialized with **C\_DecryptInit**. A call to **C\_Decrypt** always terminates the active decryption operation unless it returns CKR\_BUFFER\_TOO\_SMALL or is a successful call (*i.e.*, one which returns CKR\_OK) to determine the length of the buffer needed to hold the plaintext.

The ciphertext and plaintext can be in the same place, *i.e.*, it is OK if *pEncryptedData* and *pData* point to the same location.

If the input ciphertext data cannot be decrypted because it has an inappropriate length, then either CKR\_ENCRYPTED\_DATA\_INVALID or CKR\_ENCRYPTED\_DATA\_LEN\_RANGE may be returned.

For most mechanisms, **C\_Decrypt** is equivalent to a sequence of **C\_DecryptUpdate** operations followed by **C\_DecryptFinal**.

Return values: CKR\_BUFFER\_TOO\_SMALL, CKR\_CRYPTOKI\_NOT\_INITIALIZED, CKR\_DEVICE\_ERROR, CKR\_DEVICE\_MEMORY, CKR\_DEVICE\_REMOVED, CKR\_ENCRYPTED\_DATA\_INVALID, CKR\_ENCRYPTED\_DATA\_LEN\_RANGE, CKR\_FUNCTION\_CANCELED, CKR\_FUNCTION\_FAILED, CKR\_GENERAL\_ERROR, CKR\_HOST\_MEMORY, CKR\_OK, CKR\_OPERATION\_NOT\_INITIALIZED, CKR\_SESSION\_CLOSED, CKR\_SESSION\_HANDLE\_INVALID.

Example: see **C\_DecryptFinal** for an example of similar functions.

# ♦ C\_DecryptUpdate

```
CK_DEFINE_FUNCTION(CK_RV, C_DecryptUpdate)(
   CK_SESSION_HANDLE hSession,
   CK_BYTE_PTR pEncryptedPart,
   CK_ULONG ulEncryptedPartLen,
   CK_BYTE_PTR pPart,
   CK_ULONG_PTR pulPartLen
);
```

**C\_DecryptUpdate** continues a multiple-part decryption operation, processing another encrypted data part. *hSession* is the session's handle; *pEncryptedPart* points to the encrypted data part; *ulEncryptedPartLen* is the length of the encrypted data part; *pPart* points to the location that receives the recovered data part; *pulPartLen* points to the location that holds the length of the recovered data part.

**C\_DecryptUpdate** uses the convention described in Section 0 on producing output.

The decryption operation must have been initialized with C\_DecryptInit. This function may be called any number of times in succession. A call to C\_DecryptUpdate which results in an error other than CKR\_BUFFER\_TOO\_SMALL terminates the current decryption operation.

The ciphertext and plaintext can be in the same place, *i.e.*, it is OK if *pEncryptedPart* and *pPart* point to the same location.

Return values: CKR\_BUFFER\_TOO\_SMALL, CKR\_CRYPTOKI\_NOT\_INITIALIZED, CKR\_DEVICE\_ERROR, CKR\_DEVICE\_MEMORY, CKR\_DEVICE\_REMOVED, CKR\_ENCRYPTED\_DATA\_INVALID, CKR\_ENCRYPTED\_DATA\_LEN\_RANGE,

CKR\_FUNCTION\_CANCELED, CKR\_FUNCTION\_FAILED, CKR\_GENERAL\_ERROR, CKR\_HOST\_MEMORY, CKR\_OK, CKR\_OPERATION\_NOT\_INITIALIZED, CKR\_SESSION\_CLOSED, CKR\_SESSION\_HANDLE\_INVALID.

Example: See C\_DecryptFinal.

# ♦ C\_DecryptFinal

```
CK_DEFINE_FUNCTION(CK_RV, C_DecryptFinal)(
   CK_SESSION_HANDLE hSession,
   CK_BYTE_PTR pLastPart,
   CK_ULONG_PTR pulLastPartLen
);
```

**C\_DecryptFinal** finishes a multiple-part decryption operation. *hSession* is the session's handle; *pLastPart* points to the location that receives the last recovered data part, if any; *pulLastPartLen* points to the location that holds the length of the last recovered data part.

**C\_DecryptFinal** uses the convention described in Section 0 on producing output.

The decryption operation must have been initialized with **C\_DecryptInit**. A call to **C\_DecryptFinal** always terminates the active decryption operation unless it returns CKR\_BUFFER\_TOO\_SMALL or is a successful call (*i.e.*, one which returns CKR\_OK) to determine the length of the buffer needed to hold the plaintext.

If the input ciphertext data cannot be decrypted because it has an inappropriate length, then either CKR\_ENCRYPTED\_DATA\_INVALID or CKR\_ENCRYPTED\_DATA\_LEN\_RANGE may be returned.

Return values: CKR\_BUFFER\_TOO\_SMALL, CKR\_CRYPTOKI\_NOT\_INITIALIZED, CKR\_DEVICE\_ERROR, CKR\_DEVICE\_MEMORY, CKR\_DEVICE\_REMOVED, CKR\_ENCRYPTED\_DATA\_INVALID, CKR\_ENCRYPTED\_DATA\_LEN\_RANGE, CKR\_FUNCTION\_CANCELED, CKR\_FUNCTION\_FAILED, CKR\_GENERAL\_ERROR, CKR\_HOST\_MEMORY, CKR\_OK, CKR\_OPERATION\_NOT\_INITIALIZED, CKR\_SESSION\_CLOSED, CKR\_SESSION\_HANDLE\_INVALID.

#### Example:

```
#define CIPHERTEXT_BUF_SZ 256
#define PLAINTEXT_BUF_SZ 256

CK_ULONG firstEncryptedPieceLen, secondEncryptedPieceLen;
CK_SESSION_HANDLE hSession;
CK_OBJECT_HANDLE hKey;
CK_BYTE iv[8];
CK_MECHANISM mechanism = {
    CKM_DES_CBC_PAD, iv, sizeof(iv)
};
CK_BYTE data[PLAINTEXT_BUF_SZ];
CK_BYTE encryptedData[CIPHERTEXT_BUF_SZ];
CK_ULONG ulData1Len, ulData2Len, ulData3Len;
CK_RV rv;
...
```

Copyright © 1994-7 RSA Laboratories

```
firstEncryptedPieceLen = 90;
secondEncryptedPieceLen = CIPHERTEXT_BUF_SZ-firstEncryptedPieceLen;
rv = C_DecryptInit(hSession, &mechanism, hKey);
if (rv == CKR_OK) {
  /* Decrypt first piece */
  ulData1Len = sizeof(data);
  rv = C_DecryptUpdate(
    hSession,
    &encryptedData[0], firstEncryptedPieceLen,
    &data[0], &ulData1Len);
  if (rv != CKR_OK) {
  }
  /* Decrypt second piece */
  ulData2Len = sizeof(data)-ulData1Len;
  rv = C_DecryptUpdate(
   hSession,
    &encryptedData[firstEncryptedPieceLen],
    secondEncryptedPieceLen,
    &data[ulData1Len], &ulData2Len);
  if (rv != CKR_OK) {
  }
  /* Get last little decrypted bit */
  ulData3Len = sizeof(data)-ulData1Len-ulData2Len;
  rv = C_DecryptFinal(
   hSession,
    &data[ulData1Len+ulData2Len], &ulData3Len);
  if (rv != CKR_OK) {
  }
```

### 10.10. Message digesting functions

Cryptoki provides the following functions for digesting data:

# ♦ C\_DigestInit

```
CK_DEFINE_FUNCTION(CK_RV, C_DigestInit)(
   CK_SESSION_HANDLE hSession,
   CK_MECHANISM_PTR pMechanism
);
```

**C\_DigestInit** initializes a message-digesting operation. *hSession* is the session's handle; *pMechanism* points to the digesting mechanism.

After calling C\_DigestInit, the application can either call C\_Digest to digest data in a single part; or call C\_DigestUpdate zero or more times, followed by C\_DigestFinal, to digest data in multiple parts. The message-digesting operation is active until the application uses a call to C\_Digest or C\_DigestFinal to actually obtain the final piece of ciphertext. To process additional data (in single or multiple parts), the application must call C\_DigestInit again.

Return values: CKR\_CRYPTOKI\_NOT\_INITIALIZED, CKR\_DEVICE\_ERROR, CKR\_DEVICE\_MEMORY, CKR\_DEVICE\_REMOVED, CKR\_FUNCTION\_CANCELED, CKR\_FUNCTION\_FAILED, CKR\_GENERAL\_ERROR, CKR\_HOST\_MEMORY, CKR\_MECHANISM\_INVALID, CKR\_MECHANISM\_PARAM\_INVALID, CKR\_OK, CKR\_OPERATION\_ACTIVE, CKR\_SESSION\_CLOSED, CKR\_SESSION\_HANDLE\_INVALID, CKR\_USER\_NOT\_LOGGED\_IN.

Example: see C\_DigestFinal.

### ♦ C\_Digest

```
CK_DEFINE_FUNCTION(CK_RV, C_Digest)(
   CK_SESSION_HANDLE hSession,
   CK_BYTE_PTR pData,
   CK_ULONG ulDataLen,
   CK_BYTE_PTR pDigest,
   CK_ULONG_PTR pulDigestLen
);
```

**C\_Digest** digests data in a single part. *hSession* is the session's handle, *pData* points to the data; *ulDataLen* is the length of the data; *pDigest* points to the location that receives the message digest; *pulDigestLen* points to the location that holds the length of the message digest.

**C\_Digest** uses the convention described in Section 0 on producing output.

The digest operation must have been initialized with C\_DigestInit. A call to C\_Digest always terminates the active digest operation unless it returns CKR\_BUFFER\_TOO\_SMALL or is a successful call (i.e., one which returns CKR\_OK) to determine the length of the buffer needed to hold the message digest.

The input data and digest output can be in the same place, *i.e.*, it is OK if *pData* and *pDigest* point to the same location.

**C\_Digest** is equivalent to a sequence of **C\_DigestUpdate** operations followed by **C\_DigestFinal**.

Return values: CKR\_BUFFER\_TOO\_SMALL, CKR\_CRYPTOKI\_NOT\_INITIALIZED, CKR\_DEVICE\_ERROR, CKR\_DEVICE\_MEMORY, CKR\_DEVICE\_REMOVED, CKR\_FUNCTION\_CANCELED, CKR\_FUNCTION\_FAILED, CKR\_GENERAL\_ERROR, CKR\_HOST\_MEMORY, CKR\_OK, CKR\_OPERATION\_NOT\_INITIALIZED, CKR\_SESSION\_CLOSED, CKR\_SESSION\_HANDLE\_INVALID.

Example: see **C\_DigestFinal** for an example of similar functions.

### ♦ C\_DigestUpdate

```
CK_DEFINE_FUNCTION(CK_RV, C_DigestUpdate)(
   CK_SESSION_HANDLE hSession,
   CK_BYTE_PTR pPart,
   CK_ULONG ulPartLen
);
```

**C\_DigestUpdate** continues a multiple-part message-digesting operation, processing another data part. *hSession* is the session's handle, *pPart* points to the data part; *ulPartLen* is the length of the data part.

The message-digesting operation must have been initialized with C\_DigestInit. Calls to this function and C\_DigestKey may be interspersed any number of times in any order. A call to C\_DigestUpdate which results in an error terminates the current digest operation.

Return values: CKR\_CRYPTOKI\_NOT\_INITIALIZED, CKR\_DEVICE\_ERROR, CKR\_DEVICE\_MEMORY, CKR\_DEVICE\_REMOVED, CKR\_FUNCTION\_CANCELED, CKR\_FUNCTION\_FAILED, CKR\_GENERAL\_ERROR, CKR\_HOST\_MEMORY, CKR\_OK, CKR\_OPERATION\_NOT\_INITIALIZED, CKR\_SESSION\_CLOSED, CKR\_SESSION\_HANDLE\_INVALID.

Example: see C\_DigestFinal.

# ♦ C\_DigestKey

```
CK_DEFINE_FUNCTION(CK_RV, C_DigestKey)(
   CK_SESSION_HANDLE hSession,
   CK_OBJECT_HANDLE hKey
);
```

**C\_DigestKey** continues a multiple-part message-digesting operation by digesting the value of a secret key. *hSession* is the session's handle; *hKey* is the handle of the secret key to be digested.

The message-digesting operation must have been initialized with **C\_DigestInit**. Calls to this function and **C\_DigestUpdate** may be interspersed any number of times in any order.

If the value of the supplied key cannot be digested purely for some reason related to its length, **C\_DigestKey** should return the error code CKR\_KEY\_SIZE\_RANGE.

Return values: CKR\_CRYPTOKI\_NOT\_INITIALIZED, CKR\_DEVICE\_ERROR, CKR\_DEVICE\_MEMORY, CKR\_DEVICE\_REMOVED, CKR\_FUNCTION\_CANCELED, CKR\_FUNCTION\_FAILED, CKR\_GENERAL\_ERROR, CKR\_HOST\_MEMORY, CKR\_KEY\_HANDLE\_INVALID, CKR\_KEY\_INDIGESTIBLE, CKR\_KEY\_SIZE\_RANGE, CKR\_OK, CKR\_OPERATION\_NOT\_INITIALIZED, CKR\_SESSION\_CLOSED, CKR\_SESSION\_HANDLE\_INVALID.

Example: see C\_DigestFinal.

### ♦ C\_DigestFinal

```
CK_DEFINE_FUNCTION(CK_RV, C_DigestFinal)(
   CK_SESSION_HANDLE hSession,
   CK_BYTE_PTR pDigest,
   CK_ULONG_PTR pulDigestLen
);
```

**C\_DigestFinal** finishes a multiple-part message-digesting operation, returning the message digest. *hSession* is the session's handle; *pDigest* points to the location that receives the message digest; *pulDigestLen* points to the location that holds the length of the message digest.

**C\_DigestFinal** uses the convention described in Section 0 on producing output.

The digest operation must have been initialized with C\_DigestInit. A call to C\_DigestFinal always terminates the active digest operation unless it returns CKR\_BUFFER\_TOO\_SMALL or is a successful call (*i.e.*, one which returns CKR\_OK) to determine the length of the buffer needed to hold the message digest.

Return values: CKR\_BUFFER\_TOO\_SMALL, CKR\_CRYPTOKI\_NOT\_INITIALIZED, CKR\_DEVICE\_ERROR, CKR\_DEVICE\_MEMORY, CKR\_DEVICE\_REMOVED, CKR\_FUNCTION\_CANCELED, CKR\_FUNCTION\_FAILED, CKR\_GENERAL\_ERROR, CKR\_HOST\_MEMORY, CKR\_OK, CKR\_OPERATION\_NOT\_INITIALIZED, CKR\_SESSION\_CLOSED, CKR\_SESSION\_HANDLE\_INVALID.

```
CK_SESSION_HANDLE hSession;
CK_MECHANISM mechanism = {
    CKM_MD5, NULL_PTR, 0
};
CK_BYTE data[] = {...};
CK_BYTE digest[16];
CK_ULONG ulDigestLen;
CK_RV rv;

.
.
.
.
rv = C_DigestInit(hSession, &mechanism);
if (rv != CKR_OK) {
    .
.
}
rv = C_DigestUpdate(hSession, data, sizeof(data));
if (rv != CKR_OK) {
    .
.
}
rv = C_DigestVpdate(hSession, hKey);
if (rv != CKR_OK) {
    .
.
```

```
.
ulDigestLen = sizeof(digest);
rv = C_DigestFinal(hSession, digest, &ulDigestLen);
.
.
```

### 10.11. Signing and MACing functions

Cryptoki provides the following functions for signing data (for the purposes of Cryptoki, these operations also encompass message authentication codes):

# ♦ C\_SignInit

```
CK_DEFINE_FUNCTION(CK_RV, C_SignInit)(
   CK_SESSION_HANDLE hSession,
   CK_MECHANISM_PTR pMechanism,
   CK_OBJECT_HANDLE hKey
);
```

**C\_SignInit** initializes a signature operation, where the signature is an appendix to the data. *hSession* is the session's handle; *pMechanism* points to the signature mechanism; *hKey* is the handle of the signature key.

The **CKA\_SIGN** attribute of the signature key, which indicates whether the key supports signatures with appendix, must be TRUE.

After calling **C\_SignInit**, the application can either call **C\_Sign** to sign in a single part; or call **C\_SignUpdate** one or more times, followed by **C\_SignFinal**, to sign data in multiple parts. The signature operation is active until the application uses a call to **C\_Sign** or **C\_SignFinal** to actually obtain the signature. To process additional data (in single or multiple parts), the application must call **C\_SignInit** again.

Return values: CKR\_CRYPTOKI\_NOT\_INITIALIZED, CKR\_DEVICE\_ERROR, CKR\_DEVICE\_MEMORY, CKR\_DEVICE\_REMOVED, CKR\_FUNCTION\_CANCELED, CKR\_FUNCTION\_FAILED, CKR\_GENERAL\_ERROR, CKR\_HOST\_MEMORY, CKR\_KEY\_FUNCTION\_NOT\_PERMITTED,CKR\_KEY\_HANDLE\_INVALID, CKR\_KEY\_SIZE\_RANGE, CKR\_KEY\_TYPE\_INCONSISTENT, CKR\_MECHANISM\_INVALID, CKR\_MECHANISM\_PARAM\_INVALID, CKR\_OK, CKR\_OPERATION\_ACTIVE, CKR\_SESSION\_CLOSED, CKR\_SESSION\_HANDLE\_INVALID, CKR\_USER\_NOT\_LOGGED\_IN.

Example: see C\_SignFinal.

### ♦ C\_Sign

```
CK_DEFINE_FUNCTION(CK_RV, C_Sign)(
    CK_SESSION_HANDLE hSession,
    CK_BYTE_PTR pData,
    CK_ULONG ulDataLen,
    CK_BYTE_PTR pSignature,
    CK_ULONG_PTR pulSignatureLen
);
```

**C\_Sign** signs data in a single part, where the signature is an appendix to the data. *hSession* is the session's handle; *pData* points to the data; *ulDataLen* is the length of the data; *pSignature* points to the location that receives the signature; *pulSignatureLen* points to the location that holds the length of the signature.

**C\_Sign** uses the convention described in Section 0 on producing output.

The signing operation must have been initialized with C\_SignInit. A call to C\_Sign always terminates the active signing operation unless it returns CKR\_BUFFER\_TOO\_SMALL or is a successful call (*i.e.*, one which returns CKR\_OK) to determine the length of the buffer needed to hold the signature.

For most mechanisms, C\_Sign is equivalent to a sequence of C\_SignUpdate operations followed by C\_SignFinal.

Return values: CKR\_BUFFER\_TOO\_SMALL, CKR\_CRYPTOKI\_NOT\_INITIALIZED, CKR\_DATA\_INVALID, CKR\_DATA\_LEN\_RANGE, CKR\_DEVICE\_ERROR, CKR\_DEVICE\_MEMORY, CKR\_DEVICE\_REMOVED, CKR\_FUNCTION\_CANCELED, CKR\_FUNCTION\_FAILED, CKR\_GENERAL\_ERROR, CKR\_HOST\_MEMORY, CKR\_OK, CKR\_OPERATION\_NOT\_INITIALIZED, CKR\_SESSION\_CLOSED, CKR\_SESSION\_HANDLE\_INVALID.

Example: see **C\_SignFinal** for an example of similar functions.

# ♦ C\_SignUpdate

```
CK_DEFINE_FUNCTION(CK_RV, C_SignUpdate)(
   CK_SESSION_HANDLE hSession,
   CK_BYTE_PTR pPart,
   CK_ULONG ulPartLen
);
```

**C\_SignUpdate** continues a multiple-part signature operation, processing another data part. *hSession* is the session's handle, *pPart* points to the data part; *ulPartLen* is the length of the data part.

The signature operation must have been initialized with C\_SignInit. This function may be called any number of times in succession. A call to C\_SignUpdate which results in an error terminates the current signature operation.

Return values: CKR\_CRYPTOKI\_NOT\_INITIALIZED, CKR\_DATA\_LEN\_RANGE, CKR\_DEVICE\_ERROR, CKR\_DEVICE\_MEMORY, CKR\_DEVICE\_REMOVED, CKR\_FUNCTION\_CANCELED, CKR\_FUNCTION\_FAILED, CKR\_GENERAL\_ERROR,

CKR\_HOST\_MEMORY, CKR\_OK, CKR\_OPERATION\_NOT\_INITIALIZED, CKR\_SESSION\_CLOSED, CKR\_SESSION\_HANDLE\_INVALID.

Example: see C\_SignFinal.

## ♦ C\_SignFinal

```
CK_DEFINE_FUNCTION(CK_RV, C_SignFinal)(
   CK_SESSION_HANDLE hSession,
   CK_BYTE_PTR pSignature,
   CK_ULONG_PTR pulSignatureLen
);
```

**C\_SignFinal** finishes a multiple-part signature operation, returning the signature. *hSession* is the session's handle; *pSignature* points to the location that receives the signature; *pulSignatureLen* points to the location that holds the length of the signature.

**C\_SignFinal** uses the convention described in Section 0 on producing output.

The signing operation must have been initialized with **C\_SignInit**. A call to **C\_SignFinal** always terminates the active signing operation unless it returns CKR\_BUFFER\_TOO\_SMALL or is a successful call (*i.e.*, one which returns CKR\_OK) to determine the length of the buffer needed to hold the signature.

Return values: CKR\_BUFFER\_TOO\_SMALL, CKR\_CRYPTOKI\_NOT\_INITIALIZED, CKR\_DATA\_LEN\_RANGE, CKR\_DEVICE\_ERROR, CKR\_DEVICE\_MEMORY, CKR\_DEVICE\_REMOVED, CKR\_FUNCTION\_CANCELED, CKR\_FUNCTION\_FAILED, CKR\_GENERAL\_ERROR, CKR\_HOST\_MEMORY, CKR\_OK, CKR\_OPERATION\_NOT\_INITIALIZED, CKR\_SESSION\_CLOSED, CKR\_SESSION\_HANDLE\_INVALID.

```
·
}
```

# ♦ C\_SignRecoverInit

```
CK_DEFINE_FUNCTION(CK_RV, C_SignRecoverInit)(
   CK_SESSION_HANDLE hSession,
   CK_MECHANISM_PTR pMechanism,
   CK_OBJECT_HANDLE hKey
);
```

**C\_SignRecoverInit** initializes a signature operation, where the data can be recovered from the signature. *hSession* is the session's handle; *pMechanism* points to the structure that specifies the signature mechanism; *hKey* is the handle of the signature key.

The **CKA\_SIGN\_RECOVER** attribute of the signature key, which indicates whether the key supports signatures where the data can be recovered from the signature, must be TRUE.

After calling **C\_SignRecoverInit**, the application may call **C\_SignRecover** to sign in a single part. The signature operation is active until the application uses a call to **C\_SignRecover** *to actually obtain* the signature. To process additional data in a single part, the application must call **C\_SignRecoverInit** again.

Return values: CKR\_CRYPTOKI\_NOT\_INITIALIZED, CKR\_DEVICE\_ERROR, CKR\_DEVICE\_MEMORY, CKR\_DEVICE\_REMOVED, CKR\_FUNCTION\_CANCELED, CKR\_FUNCTION\_FAILED, CKR\_GENERAL\_ERROR, CKR\_HOST\_MEMORY, CKR\_KEY\_FUNCTION\_NOT\_PERMITTED, CKR\_KEY\_HANDLE\_INVALID, CKR\_KEY\_SIZE\_RANGE, CKR\_KEY\_TYPE\_INCONSISTENT, CKR\_MECHANISM\_INVALID, CKR\_MECHANISM\_PARAM\_INVALID, CKR\_OK, CKR\_OPERATION\_ACTIVE, CKR\_SESSION\_CLOSED, CKR\_SESSION\_HANDLE\_INVALID, CKR\_USER\_NOT\_LOGGED\_IN.

Example: see C\_SignRecover.

# **♦** C\_SignRecover

```
CK_DEFINE_FUNCTION(CK_RV, C_SignRecover)(
   CK_SESSION_HANDLE hSession,
   CK_BYTE_PTR pData,
   CK_ULONG ulDataLen,
   CK_BYTE_PTR pSignature,
   CK_ULONG_PTR pulSignatureLen
);
```

**C\_SignRecover** signs data in a single operation, where the data can be recovered from the signature. *hSession* is the session's handle; *pData* points to the data; *uLDataLen* is the length of the data; *pSignature* points to the location that receives the signature; *pulSignatureLen* points to the location that holds the length of the signature.

**C\_SignRecover** uses the convention described in Section 0 on producing output.

The signing operation must have been initialized with **C\_SignRecoverInit**. A call to **C\_SignRecover** always terminates the active signing operation unless it returns CKR\_BUFFER\_TOO\_SMALL or is a successful call (*i.e.*, one which returns CKR\_OK) to determine the length of the buffer needed to hold the signature.

Return values: CKR\_BUFFER\_TOO\_SMALL, CKR\_CRYPTOKI\_NOT\_INITIALIZED, CKR\_DATA\_INVALID, CKR\_DATA\_LEN\_RANGE, CKR\_DEVICE\_ERROR, CKR\_DEVICE\_MEMORY, CKR\_DEVICE\_REMOVED, CKR\_FUNCTION\_CANCELED, CKR\_FUNCTION\_FAILED, CKR\_GENERAL\_ERROR, CKR\_HOST\_MEMORY, CKR\_OK, CKR\_OPERATION\_NOT\_INITIALIZED, CKR\_SESSION\_CLOSED, CKR\_SESSION\_HANDLE\_INVALID.

#### Example:

# 10.12. Functions for verifying signatures and MACs

Cryptoki provides the following functions for verifying signatures on data (for the purposes of Cryptoki, these operations also encompass message authentication codes):

# **♦** C\_VerifyInit

```
CK_DEFINE_FUNCTION(CK_RV, C_VerifyInit)(
   CK_SESSION_HANDLE hSession,
   CK_MECHANISM_PTR pMechanism,
   CK_OBJECT_HANDLE hKey
);
```

**C\_VerifyInit** initializes a verification operation, where the signature is an appendix to the data. *hSession* is the session's handle; *pMechanism* points to the structure that specifies the verification mechanism; *hKey* is the handle of the verification key.

The **CKA\_VERIFY** attribute of the verification key, which indicates whether the key supports verification where the signature is an appendix to the data, must be TRUE.

After calling C\_VerifyInit, the application can either call C\_Verify to verify a signature on data in a single part; or call C\_VerifyUpdate one or more times, followed by C\_VerifyFinal, to verify a signature on data in multiple parts. The verification operation is active until the application calls C\_Verify or C\_VerifyFinal. To process additional data (in single or multiple parts), the application must call C\_VerifyInit again.

Return values: CKR\_CRYPTOKI\_NOT\_INITIALIZED, CKR\_DEVICE\_ERROR, CKR\_DEVICE\_MEMORY, CKR\_DEVICE\_REMOVED, CKR\_FUNCTION\_CANCELED, CKR\_FUNCTION\_FAILED, CKR\_GENERAL\_ERROR, CKR\_HOST\_MEMORY, CKR\_KEY\_FUNCTION\_NOT\_PERMITTED, CKR\_KEY\_HANDLE\_INVALID, CKR\_KEY\_SIZE\_RANGE, CKR\_KEY\_TYPE\_INCONSISTENT, CKR\_MECHANISM\_INVALID, CKR\_MECHANISM\_PARAM\_INVALID, CKR\_OK, CKR\_OPERATION\_ACTIVE, CKR\_SESSION\_CLOSED, CKR\_SESSION\_HANDLE\_INVALID, CKR\_USER\_NOT\_LOGGED\_IN.

Example: see **C\_VerifyFinal**.

### **♦** C\_Verify

```
CK_DEFINE_FUNCTION(CK_RV, C_Verify)(
   CK_SESSION_HANDLE hSession,
   CK_BYTE_PTR pData,
   CK_ULONG ulDataLen,
   CK_BYTE_PTR pSignature,
   CK_ULONG ulSignatureLen
);
```

**C\_Verify** verifies a signature in a single-part operation, where the signature is an appendix to the data. *hSession* is the session's handle; *pData* points to the data; *ulDataLen* is the length of the data; *pSignature* points to the signature; *ulSignatureLen* is the length of the signature.

The verification operation must have been initialized with C\_VerifyInit. A call to C\_Verify always terminates the active verification operation.

A successful call to **C\_Verify** should return either the value CKR\_OK (indicating that the supplied signature is valid) or CKR\_SIGNATURE\_INVALID (indicating that the supplied signature is invalid). If the signature can be seen to be invalid purely on the basis of its length, then CKR\_SIGNATURE\_LEN\_RANGE should be returned. In any of these cases, the active signing operation is terminated.

For most mechanisms, C\_Verify is equivalent to a sequence of C\_VerifyUpdate operations followed by C\_VerifyFinal.

Return values: CKR\_CRYPTOKI\_NOT\_INITIALIZED, CKR\_DATA\_INVALID, CKR\_DATA\_LEN\_RANGE, CKR\_DEVICE\_ERROR, CKR\_DEVICE\_MEMORY, CKR\_DEVICE\_REMOVED, CKR\_FUNCTION\_CANCELED, CKR\_FUNCTION\_FAILED, CKR\_GENERAL\_ERROR, CKR\_HOST\_MEMORY, CKR\_OK, CKR\_OPERATION\_NOT\_INITIALIZED, CKR\_SESSION\_CLOSED,

CKR\_SESSION\_HANDLE\_INVALID, CKR\_SIGNATURE\_INVALID, CKR\_SIGNATURE\_LEN\_RANGE.

Example: see **C\_VerifyFinal** for an example of similar functions.

### ♦ C\_VerifyUpdate

```
CK_DEFINE_FUNCTION(CK_RV, C_VerifyUpdate)(
   CK_SESSION_HANDLE hSession,
   CK_BYTE_PTR pPart,
   CK_ULONG ulPartLen
);
```

**C\_VerifyUpdate** continues a multiple-part verification operation, processing another data part. *hSession* is the session's handle, *pPart* points to the data part; *ulPartLen* is the length of the data part.

The verification operation must have been initialized with C\_VerifyInit. This function may be called any number of times in succession. A call to C\_VerifyUpdate which results in an error terminates the current verification operation.

Return values: CKR\_CRYPTOKI\_NOT\_INITIALIZED, CKR\_DATA\_LEN\_RANGE, CKR\_DEVICE\_ERROR, CKR\_DEVICE\_MEMORY, CKR\_DEVICE\_REMOVED, CKR\_FUNCTION\_CANCELED, CKR\_FUNCTION\_FAILED, CKR\_GENERAL\_ERROR, CKR\_HOST\_MEMORY, CKR\_OK, CKR\_OPERATION\_NOT\_INITIALIZED, CKR\_SESSION\_CLOSED, CKR\_SESSION\_HANDLE\_INVALID.

Example: see C\_VerifyFinal.

### **♦** C\_VerifyFinal

```
CK_DEFINE_FUNCTION(CK_RV, C_VerifyFinal)(
   CK_SESSION_HANDLE hSession,
   CK_BYTE_PTR pSignature,
   CK_ULONG ulSignatureLen
);
```

**C\_VerifyFinal** finishes a multiple-part verification operation, checking the signature. *hSession* is the session's handle; *pSignature* points to the signature; *ulSignatureLen* is the length of the signature.

The verification operation must have been initialized with **C\_VerifyInit**. A call to **C\_VerifyFinal** always terminates the active verification operation.

A successful call to C\_VerifyFinal should return either the value CKR\_OK (indicating that the supplied signature is valid) or CKR\_SIGNATURE\_INVALID (indicating that the supplied signature is invalid). If the signature can be seen to be invalid purely on the basis of its length, then CKR\_SIGNATURE\_LEN\_RANGE should be returned. In any of these cases, the active verifying operation is terminated.

Return values: CKR\_CRYPTOKI\_NOT\_INITIALIZED, CKR\_DATA\_LEN\_RANGE, CKR\_DEVICE\_ERROR, CKR\_DEVICE\_MEMORY, CKR\_DEVICE\_REMOVED,

CKR\_FUNCTION\_CANCELED, CKR\_FUNCTION\_FAILED, CKR\_GENERAL\_ERROR, CKR\_HOST\_MEMORY, CKR\_OK, CKR\_OPERATION\_NOT\_INITIALIZED, CKR\_SESSION\_CLOSED, CKR\_SESSION\_HANDLE\_INVALID, CKR\_SIGNATURE\_INVALID, CKR\_SIGNATURE\_LEN\_RANGE.

#### Example:

# ♦ C\_VerifyRecoverInit

```
CK_DEFINE_FUNCTION(CK_RV, C_VerifyRecoverInit)(
   CK_SESSION_HANDLE hSession,
   CK_MECHANISM_PTR pMechanism,
   CK_OBJECT_HANDLE hKey
);
```

**C\_VerifyRecoverInit** initializes a signature verification operation, where the data is recovered from the signature. *hSession* is the session's handle; *pMechanism* points to the structure that specifies the verification mechanism; *hKey* is the handle of the verification key.

The **CKA\_VERIFY\_RECOVER** attribute of the verification key, which indicates whether the key supports verification where the data is recovered from the signature, must be TRUE.

After calling **C\_VerifyRecoverInit**, the application may call **C\_VerifyRecover** to verify a signature on data in a single part. The verification operation is active until the application uses a call to **C\_VerifyRecover** to actually obtain the recovered message.

Return values: CKR\_CRYPTOKI\_NOT\_INITIALIZED, CKR\_DEVICE\_ERROR, CKR\_DEVICE\_MEMORY, CKR\_DEVICE\_REMOVED, CKR\_FUNCTION\_CANCELED, CKR\_FUNCTION\_FAILED, CKR\_GENERAL\_ERROR, CKR\_HOST\_MEMORY, CKR\_KEY\_FUNCTION\_NOT\_PERMITTED, CKR\_KEY\_HANDLE\_INVALID, CKR\_KEY\_SIZE\_RANGE, CKR\_KEY\_TYPE\_INCONSISTENT, CKR\_MECHANISM\_INVALID, CKR\_MECHANISM\_PARAM\_INVALID, CKR\_OK, CKR\_OPERATION\_ACTIVE,

CKR\_SESSION\_CLOSED, CKR\_SESSION\_HANDLE\_INVALID, CKR\_USER\_NOT\_LOGGED\_IN.

Example: see **C\_VerifyRecover**.

## **♦** C\_VerifyRecover

```
CK_DEFINE_FUNCTION(CK_RV, C_VerifyRecover)(
   CK_SESSION_HANDLE hSession,
   CK_BYTE_PTR pSignature,
   CK_ULONG ulsignatureLen,
   CK_BYTE_PTR pData,
   CK_ULONG_PTR pulDataLen
);
```

**C\_VerifyRecover** verifies a signature in a single-part operation, where the data is recovered from the signature. *hSession* is the session's handle; *pSignature* points to the signature; *ulSignatureLen* is the length of the signature; *pData* points to the location that receives the recovered data; and *pulDataLen* points to the location that holds the length of the recovered data.

**C\_VerifyRecover** uses the convention described in Section 0 on producing output.

The verification operation must have been initialized with C\_VerifyRecoverInit. A call to C\_VerifyRecover always terminates the active verification operation unless it returns CKR\_BUFFER\_TOO\_SMALL or is a successful call (*i.e.*, one which returns CKR\_OK) to determine the length of the buffer needed to hold the recovered data.

A successful call to **C\_VerifyRecover** should return either the value CKR\_OK (indicating that the supplied signature is valid) or CKR\_SIGNATURE\_INVALID (indicating that the supplied signature is invalid). If the signature can be seen to be invalid purely on the basis of its length, then CKR\_SIGNATURE\_LEN\_RANGE should be returned. The return codes CKR\_SIGNATURE\_INVALID and CKR\_SIGNATURE\_LEN\_RANGE have a higher priority than the return code CKR\_BUFFER\_TOO\_SMALL, *i.e.*, if **C\_VerifyRecover** is supplied with an invalid signature, it will never return CKR\_BUFFER\_TOO\_SMALL.

Return values: CKR\_BUFFER\_TOO\_SMALL, CKR\_CRYPTOKI\_NOT\_INITIALIZED, CKR\_DATA\_INVALID, CKR\_DATA\_LEN\_RANGE, CKR\_DEVICE\_ERROR, CKR\_DEVICE\_MEMORY, CKR\_DEVICE\_REMOVED, CKR\_FUNCTION\_CANCELED, CKR\_FUNCTION\_FAILED, CKR\_GENERAL\_ERROR, CKR\_HOST\_MEMORY, CKR\_OK, CKR\_OPERATION\_NOT\_INITIALIZED, CKR\_SESSION\_CLOSED, CKR\_SESSION\_HANDLE\_INVALID, CKR\_SIGNATURE\_LEN\_RANGE, CKR\_SIGNATURE\_INVALID.

```
CK_SESSION_HANDLE hSession;
CK_OBJECT_HANDLE hKey;
CK_MECHANISM mechanism = {
   CKM_RSA_9796, NULL_PTR, 0
};
CK_BYTE data[] = {...};
CK_ULONG ulDataLen;
CK_BYTE signature[128];
```

```
CK_RV rv;
.
.
.
.
rv = C_VerifyRecoverInit(hSession, &mechanism, hKey);
if (rv == CKR_OK) {
  ulDataLen = sizeof(data);
  rv = C_VerifyRecover(
    hSession, signature, sizeof(signature), data, &ulDataLen);
  .
.
.
.
.
.
.
.
```

## 10.13. Dual-function cryptographic functions

Cryptoki provides the following functions to perform two cryptographic operations "simultaneously" within a session. These functions are provided so as to avoid unnecessarily passing data back and forth to and from a token.

# ♦ C\_DigestEncryptUpdate

```
CK_DEFINE_FUNCTION(CK_RV, C_DigestEncryptUpdate)(
   CK_SESSION_HANDLE hSession,
   CK_BYTE_PTR pPart,
   CK_ULONG ulPartLen,
   CK_BYTE_PTR pEncryptedPart,
   CK_ULONG_PTR pulEncryptedPartLen
);
```

**C\_DigestEncryptUpdate** continues multiple-part digest and encryption operations, processing another data part. *hSession* is the session's handle; *pPart* points to the data part; *ulPartLen* is the length of the data part; *pEncryptedPart* points to the location that receives the digested and encrypted data part; *pulEncryptedPartLen* points to the location that holds the length of the encrypted data part.

**C\_DigestEncryptUpdate** uses the convention described in Section 0 on producing output. If a **C\_DigestEncryptUpdate** call does not produce encrypted output (because an error occurs, or because *pEncryptedPart* has the value NULL\_PTR, or because *pulEncryptedPartLen* is too small to hold the entire encrypted part output), then no plaintext is passed to the active digest operation.

Digest and encryption operations must both be active (they must have been initialized with C\_DigestInit and C\_EncryptInit, respectively). This function may be called any number of times in succession, and may be interspersed with C\_DigestUpdate, C\_DigestKey, and C\_EncryptUpdate calls (it would be somewhat unusual to intersperse calls to C\_DigestEncryptUpdate with calls to C\_DigestKey, however).

Return values: CKR\_BUFFER\_TOO\_SMALL, CKR\_CRYPTOKI\_NOT\_INITIALIZED, CKR\_DATA\_LEN\_RANGE, CKR\_DEVICE\_ERROR, CKR\_DEVICE\_MEMORY, CKR\_DEVICE\_REMOVED, CKR\_FUNCTION\_CANCELED, CKR\_FUNCTION\_FAILED, CKR\_GENERAL\_ERROR, CKR\_HOST\_MEMORY, CKR\_OK,

CKR\_OPERATION\_NOT\_INITIALIZED, CKR\_SESSION\_CLOSED, CKR\_SESSION\_HANDLE\_INVALID.

```
#define BUF_SZ 512
CK_SESSION_HANDLE hSession;
CK_OBJECT_HANDLE hKey;
CK_BYTE iv[8];
CK_MECHANISM digestMechanism = {
 CKM_MD5, NULL_PTR, 0
CK_MECHANISM encryptionMechanism = {
 CKM_DES_ECB, iv, sizeof(iv)
CK_BYTE encryptedData[BUF_SZ];
CK_ULONG ulEncryptedDataLen;
CK_BYTE digest[16];
CK_ULONG ulDigestLen;
CK_BYTE data[(2*BUF_SZ)+8];
CK RV rv;
int i;
memset(iv, 0, sizeof(iv));
memset(data, 'A', ((2*BUF_SZ)+5));
rv = C_EncryptInit(hSession, &encryptionMechanism, hKey);
if (rv != CKR_OK) {
rv = C_DigestInit(hSession, &digestMechanism);
if (rv != CKR_OK) {
ulEncryptedDataLen = sizeof(encryptedData);
rv = C_DigestEncryptUpdate(
 hSession,
  &data[0], BUF_SZ,
  encryptedData, &ulEncryptedDataLen);
ulEncryptedDataLen = sizeof(encryptedData);
rv = C_DigestEncryptUpdate(
 hSession,
 &data[BUF_SZ], BUF_SZ,
  encryptedData, &ulEncryptedDataLen);
```

```
* The last portion of the buffer needs to be handled with
 * separate calls to deal with padding issues in ECB mode
/* First, complete the digest on the buffer */
rv = C_DigestUpdate(hSession, &data[BUF_SZ*2], 5);
ulDigestLen = sizeof(digest);
rv = C_DigestFinal(hSession, digest, &ulDigestLen);
/* Then, pad last part with 3 0x00 bytes, and complete encryption */
for(i=0;i<3;i++)
  data[((BUF SZ*2)+5)+i] = 0x00;
/* Now, get second-to-last piece of ciphertext */
ulEncryptedDataLen = sizeof(encryptedData);
rv = C_EncryptUpdate(
 hSession,
  &data[BUF_SZ*2], 8,
  encryptedData, &ulEncryptedDataLen);
/* Get last piece of ciphertext (should have length 0, here) */
ulEncryptedDataLen = sizeof(encryptedData);
rv = C_EncryptFinal(hSession, encryptedData, &ulEncryptedDataLen);
```

# ♦ C\_DecryptDigestUpdate

```
CK_DEFINE_FUNCTION(CK_RV, C_DecryptDigestUpdate)(
   CK_SESSION_HANDLE hSession,
   CK_BYTE_PTR pEncryptedPart,
   CK_ULONG ulEncryptedPartLen,
   CK_BYTE_PTR pPart,
   CK_ULONG_PTR pulPartLen
);
```

**C\_DecryptDigestUpdate** continues a multiple-part combined decryption and digest operation, processing another data part. *hSession* is the session's handle; *pEncryptedPart* points to the encrypted data part; *ulEncryptedPartLen* is the length of the encrypted data part; *pPart* points to the location that receives the recovered data part; *pulPartLen* points to the location that holds the length of the recovered data part.

**C\_DecryptDigestUpdate** uses the convention described in Section 0 on producing output. If a **C\_DecryptDigestUpdate** call does not produce decrypted output (because an error occurs, or because *pPart* has the value NULL\_PTR, or because *pulPartLen* is too small to hold the entire decrypted part output), then no plaintext is passed to the active digest operation.

Decryption and digesting operations must both be active (they must have been initialized with C\_DecryptInit and C\_DigestInit, respectively). This function may be called any number of times in succession, and may be interspersed with C\_DecryptUpdate, C\_DigestUpdate, and C\_DigestKey calls (it would be somewhat unusual to intersperse calls to C\_DigestEncryptUpdate with calls to C\_DigestKey, however).

Use of C\_DecryptDigestUpdate involves a pipelining issue that does not arise when using C\_DigestEncryptUpdate, the "inverse function" of C\_DecryptDigestUpdate. This is because when C\_DigestEncryptUpdate is called, precisely the same input is passed to both the active digesting operation and the active encryption operation; however, when C\_DecryptDigestUpdate is called, the input passed to the active digesting operation is the output of the active decryption operation. This issue comes up only when the mechanism used for decryption performs padding.

In particular, envision a 24-byte ciphertext which was obtained by encrypting an 18-byte plaintext with DES in CBC mode with PKCS padding. Consider an application which will simultaneously decrypt this ciphertext and digest the original plaintext thereby obtained.

After initializing decryption and digesting operations, the application passes the 24-byte ciphertext (3 DES blocks) into C\_DecryptDigestUpdate. C\_DecryptDigestUpdate returns exactly 16 bytes of plaintext, since at this point, Cryptoki doesn't know if there's more ciphertext coming, or if the last block of ciphertext held any padding. These 16 bytes of plaintext are passed into the active digesting operation.

Since there is no more ciphertext, the application calls **C\_DecryptFinal**. This tells Cryptoki that there's no more ciphertext coming, and the call returns the last 2 bytes of plaintext. However, since the active decryption and digesting operations are linked *only* through the **C\_DecryptDigestUpdate** call, these 2 bytes of plaintext are *not* passed on to be digested.

A call to **C\_DigestFinal**, therefore, would compute the message digest of *the first 16 bytes of the plaintext*, not the message digest of the entire plaintext. It is crucial that, before **C\_DigestFinal** is called, the last 2 bytes of plaintext get passed into the active digesting operation via a **C\_DigestUpdate** call.

Because of this, it is critical that when an application uses a padded decryption mechanism with C\_DecryptDigestUpdate, it knows exactly how much plaintext has been passed into the active digesting operation. Extreme caution is warranted when using a padded decryption mechanism with C\_DecryptDigestUpdate.

Return values: CKR\_BUFFER\_TOO\_SMALL, CKR\_CRYPTOKI\_NOT\_INITIALIZED, CKR\_DEVICE\_ERROR, CKR\_DEVICE\_MEMORY, CKR\_DEVICE\_REMOVED, CKR\_ENCRYPTED\_DATA\_INVALID, CKR\_ENCRYPTED\_DATA\_LEN\_RANGE, CKR\_FUNCTION\_CANCELED, CKR\_FUNCTION\_FAILED, CKR\_GENERAL\_ERROR, CKR\_HOST\_MEMORY, CKR\_OK, CKR\_OPERATION\_NOT\_INITIALIZED, CKR\_SESSION\_CLOSED, CKR\_SESSION\_HANDLE\_INVALID.

#### Example:

#define BUF\_SZ 512
CK\_SESSION\_HANDLE hSession;
CK\_OBJECT\_HANDLE hKey;
CK BYTE iv[8];

```
CK_MECHANISM decryptionMechanism = {
 CKM_DES_ECB, iv, sizeof(iv)
};
CK_MECHANISM digestMechanism = {
 CKM_MD5, NULL_PTR, 0
};
CK_BYTE encryptedData[(2*BUF_SZ)+8];
CK_BYTE digest[16];
CK_ULONG ulDigestLen;
CK_BYTE data[BUF_SZ];
CK_ULONG ulDataLen, ulLastUpdateSize;
CK RV rv;
memset(iv, 0, sizeof(iv));
memset(encryptedData, 'A', ((2*BUF_SZ)+8));
rv = C_DecryptInit(hSession, &decryptionMechanism, hKey);
if (rv != CKR OK) {
rv = C_DigestInit(hSession, &digestMechanism);
if (rv != CKR_OK) {
ulDataLen = sizeof(data);
rv = C_DecryptDigestUpdate(
 hSession,
 &encryptedData[0], BUF_SZ,
 data, &ulDataLen);
ulDataLen = sizeof(data);
rv = C_DecryptDigestUpdate(
 hSession,
 &encryptedData[BUF_SZ], BUF_SZ,
 data, &ulDataLen);
* The last portion of the buffer needs to be handled with
 ^{\star} separate calls to deal with padding issues in ECB mode
/* First, complete the decryption of the buffer */
ulLastUpdateSize = sizeof(data);
rv = C_DecryptUpdate(
 hSession,
 &encryptedData[BUF_SZ*2], 8,
 data, &ulLastUpdateSize);
```

```
..
/* Get last piece of plaintext (should have length 0, here) */
ulDataLen = sizeof(data)-ulLastUpdateSize;
rv = C_DecryptFinal(hSession, &data[ulLastUpdateSize], &ulDataLen);
if (rv != CKR_OK) {
    .
    .
}

/* Digest last bit of plaintext */
rv = C_DigestUpdate(hSession, &data[BUF_SZ*2], 5);
if (rv != CKR_OK) {
    .
    .
}
ulDigestLen = sizeof(digest);
rv = C_DigestFinal(hSession, digest, &ulDigestLen);
if (rv != CKR_OK) {
    .
    .
}
```

# ♦ C\_SignEncryptUpdate

```
CK_DEFINE_FUNCTION(CK_RV, C_SignEncryptUpdate)(
   CK_SESSION_HANDLE hSession,
   CK_BYTE_PTR pPart,
   CK_ULONG ulPartLen,
   CK_BYTE_PTR pEncryptedPart,
   CK_ULONG_PTR pulEncryptedPartLen
);
```

**C\_SignEncryptUpdate** continues a multiple-part combined signature and encryption operation, processing another data part. *hSession* is the session's handle; *pPart* points to the data part; *ulPartLen* is the length of the data part; *pEncryptedPart* points to the location that receives the digested and encrypted data part; and *pulEncryptedPart* points to the location that holds the length of the encrypted data part.

**C\_SignEncryptUpdate** uses the convention described in Section 0 on producing output. If a **C\_SignEncryptUpdate** call does not produce encrypted output (because an error occurs, or because *pEncryptedPart* has the value NULL\_PTR, or because *pulEncryptedPartLen* is too small to hold the entire encrypted part output), then no plaintext is passed to the active signing operation.

Signature and encryption operations must both be active (they must have been initialized with C\_SignInit and C\_EncryptInit, respectively). This function may be called any number of times in succession, and may be interspersed with C\_SignUpdate and C\_EncryptUpdate calls.

Return values: CKR\_BUFFER\_TOO\_SMALL, CKR\_CRYPTOKI\_NOT\_INITIALIZED, CKR\_DATA\_LEN\_RANGE, CKR\_DEVICE\_ERROR, CKR\_DEVICE\_MEMORY, CKR\_DEVICE\_REMOVED, CKR\_FUNCTION\_CANCELED, CKR\_FUNCTION\_FAILED, CKR\_GENERAL\_ERROR, CKR\_HOST\_MEMORY, CKR\_OK,

CKR\_OPERATION\_NOT\_INITIALIZED, CKR\_SESSION\_CLOSED, CKR\_SESSION\_HANDLE\_INVALID.

```
#define BUF_SZ 512
CK_SESSION_HANDLE hSession;
CK_OBJECT_HANDLE hEncryptionKey, hMacKey;
CK_BYTE iv[8];
CK_MECHANISM signMechanism = {
 CKM_DES_MAC, NULL_PTR, 0
CK_MECHANISM encryptionMechanism = {
 CKM_DES_ECB, iv, sizeof(iv)
CK_BYTE encryptedData[BUF_SZ];
CK_ULONG ulEncryptedDataLen;
CK_BYTE MAC[4];
CK_ULONG ulMacLen;
CK_BYTE data[(2*BUF_SZ)+8];
CK RV rv;
int i;
memset(iv, 0, sizeof(iv));
memset(data, 'A', ((2*BUF_SZ)+5));
rv = C_EncryptInit(hSession, &encryptionMechanism, hEncryptionKey);
if (rv != CKR_OK) {
rv = C_SignInit(hSession, &signMechanism, hMacKey);
if (rv != CKR_OK) {
ulEncryptedDataLen = sizeof(encryptedData);
rv = C_SignEncryptUpdate(
 hSession,
  &data[0], BUF_SZ,
  encryptedData, &ulEncryptedDataLen);
ulEncryptedDataLen = sizeof(encryptedData);
rv = C_SignEncryptUpdate(
 hSession,
 &data[BUF_SZ], BUF_SZ,
  encryptedData, &ulEncryptedDataLen);
```

```
* The last portion of the buffer needs to be handled with
 * separate calls to deal with padding issues in ECB mode
/* First, complete the signature on the buffer */
rv = C_SignUpdate(hSession, &data[BUF_SZ*2], 5);
ulMacLen = sizeof(MAC);
rv = C_DigestFinal(hSession, MAC, &ulMacLen);
/* Then pad last part with 3 0x00 bytes, and complete encryption */
for(i=0;i<3;i++)
  data[((BUF SZ*2)+5)+i] = 0x00;
/* Now, get second-to-last piece of ciphertext */
ulEncryptedDataLen = sizeof(encryptedData);
rv = C_EncryptUpdate(
 hSession,
  &data[BUF_SZ*2], 8,
  encryptedData, &ulEncryptedDataLen);
/* Get last piece of ciphertext (should have length 0, here) */
ulEncryptedDataLen = sizeof(encryptedData);
rv = C_EncryptFinal(hSession, encryptedData, &ulEncryptedDataLen);
```

# ♦ C\_DecryptVerifyUpdate

```
CK_DEFINE_FUNCTION(CK_RV, C_DecryptVerifyUpdate)(
   CK_SESSION_HANDLE hSession,
   CK_BYTE_PTR pEncryptedPart,
   CK_ULONG ulEncryptedPartLen,
   CK_BYTE_PTR pPart,
   CK_ULONG_PTR pulPartLen
);
```

**C\_DecryptVerifyUpdate** continues a multiple-part combined decryption and verification operation, processing another data part. *hSession* is the session's handle; *pEncryptedPart* points to the encrypted data; *ulEncryptedPartLen* is the length of the encrypted data; *pPart* points to the location that receives the recovered data; and *pulPartLen* points to the location that holds the length of the recovered data.

**C\_DecryptVerifyUpdate** uses the convention described in Section 0 on producing output. If a **C\_DecryptVerifyUpdate** call does not produce decrypted output (because an error occurs, or because *pPart* has the value NULL\_PTR, or because *pulPartLen* is too small to hold the entire encrypted part output), then no plaintext is passed to the active verification operation.

Decryption and signature operations must both be active (they must have been initialized with C\_DecryptInit and C\_VerifyInit, respectively). This function may be called any number of times in succession, and may be interspersed with C\_DecryptUpdate and C\_VerifyUpdate calls.

Use of C\_DecryptVerifyUpdate involves a pipelining issue that does not arise when using C\_SignEncryptUpdate, the "inverse function" of C\_DecryptVerifyUpdate. This is because when C\_SignEncryptUpdate is called, precisely the same input is passed to both the active signing operation and the active encryption operation; however, when C\_DecryptVerifyUpdate is called, the input passed to the active verifying operation is the *output of* the active decryption operation. This issue comes up only when the mechanism used for decryption performs padding.

In particular, envision a 24-byte ciphertext which was obtained by encrypting an 18-byte plaintext with DES in CBC mode with PKCS padding. Consider an application which will simultaneously decrypt this ciphertext and verify a signature on the original plaintext thereby obtained.

After initializing decryption and verification operations, the application passes the 24-byte ciphertext (3 DES blocks) into **C\_DecryptVerifyUpdate**. **C\_DecryptVerifyUpdate** returns exactly 16 bytes of plaintext, since at this point, Cryptoki doesn't know if there's more ciphertext coming, or if the last block of ciphertext held any padding. These 16 bytes of plaintext are passed into the active verification operation.

Since there is no more ciphertext, the application calls **C\_DecryptFinal**. This tells Cryptoki that there's no more ciphertext coming, and the call returns the last 2 bytes of plaintext. However, since the active decryption and verification operations are linked *only* through the **C\_DecryptVerifyUpdate** call, these 2 bytes of plaintext are *not* passed on to the verification mechanism.

A call to **C\_VerifyFinal**, therefore, would verify whether or not the signature supplied is a valid signature on *the first 16 bytes of the plaintext*, not on the entire plaintext. It is crucial that, before **C\_VerifyFinal** is called, the last 2 bytes of plaintext get passed into the active verification operation via a **C\_VerifyUpdate** call.

Because of this, it is critical that when an application uses a padded decryption mechanism with C\_DecryptVerifyUpdate, it knows exactly how much plaintext has been passed into the active verification operation. Extreme caution is warranted when using a padded decryption mechanism with C\_DecryptVerifyUpdate.

Return values: CKR\_BUFFER\_TOO\_SMALL, CKR\_CRYPTOKI\_NOT\_INITIALIZED, CKR\_DATA\_LEN\_RANGE, CKR\_DEVICE\_ERROR, CKR\_DEVICE\_MEMORY, CKR\_DEVICE\_REMOVED, CKR\_ENCRYPTED\_DATA\_INVALID, CKR\_ENCRYPTED\_DATA\_LEN\_RANGE, CKR\_FUNCTION\_CANCELED, CKR\_FUNCTION\_FAILED, CKR\_GENERAL\_ERROR, CKR\_HOST\_MEMORY, CKR\_OK\_CKR\_OPERATION\_NOT\_INITIALIZED, CKR\_SESSION\_CLOSED, CKR\_SESSION\_HANDLE\_INVALID.

```
#define BUF_SZ 512
CK SESSION HANDLE hSession;
```

```
CK_OBJECT_HANDLE hDecryptionKey, hMacKey;
CK_BYTE iv[8];
CK_MECHANISM decryptionMechanism = {
 CKM_DES_ECB, iv, sizeof(iv)
};
CK_MECHANISM verifyMechanism = {
 CKM_DES_MAC, NULL_PTR, 0
CK_BYTE encryptedData[(2*BUF_SZ)+8];
CK BYTE MAC[4];
CK_ULONG ulMacLen;
CK_BYTE data[BUF_SZ];
CK_ULONG ulDataLen, ulLastUpdateSize;
CK_RV rv;
memset(iv, 0, sizeof(iv));
memset(encryptedData, 'A', ((2*BUF SZ)+8));
rv = C_DecryptInit(hSession, &decryptionMechanism, hDecryptionKey);
if (rv != CKR OK) {
rv = C_VerifyInit(hSession, &verifyMechanism, hMacKey);
if (rv != CKR_OK) {
ulDataLen = sizeof(data);
rv = C_DecryptVerifyUpdate(
 hSession,
 &encryptedData[0], BUF_SZ,
 data, &ulDataLen);
ulDataLen = sizeof(data);
rv = C_DecryptVerifyUpdate(
 hSession,
 &encryptedData[BUF_SZ], BUF_SZ,
 data, &uldataLen);
* The last portion of the buffer needs to be handled with
 * separate calls to deal with padding issues in ECB mode
/* First, complete the decryption of the buffer */
ulLastUpdateSize = sizeof(data);
rv = C_DecryptUpdate(
 hSession,
  &encryptedData[BUF_SZ*2], 8,
```

```
data, &ulLastUpdateSize);
.
.
.
/* Get last little piece of plaintext. Should have length 0 */
ulDataLen = sizeof(data)-ulLastUpdateSize;
rv = C_DecryptFinal(hSession, &data[ulLastUpdateSize], &ulDataLen);
if (rv != CKR_OK) {
.
.
.
}
/* Send last bit of plaintext to verification operation */
rv = C_VerifyUpdate(hSession, &data[BUF_SZ*2], 5);
if (rv != CKR_OK) {
.
.
.
}
rv = C_VerifyFinal(hSession, MAC, ulMacLen);
if (rv == CKR_SIGNATURE_INVALID) {
.
.
.
.
.
.
}
```

## 10.14. Key management functions

Cryptoki provides the following functions for key management:

### **♦** C\_GenerateKey

```
CK_DEFINE_FUNCTION(CK_RV, C_GenerateKey)(
   CK_SESSION_HANDLE hSession
   CK_MECHANISM_PTR pMechanism,
   CK_ATTRIBUTE_PTR pTemplate,
   CK_ULONG ulCount,
   CK_OBJECT_HANDLE_PTR phKey
);
```

**C\_GenerateKey** generates a secret key, creating a new key object. *hSession* is the session's handle; *pMechanism* points to the key generation mechanism; *pTemplate* points to the template for the new key; *ulCount* is the number of attributes in the template; *phKey* points to the location that receives the handle of the new key.

Since the type of key to be generated is implicit in the key generation mechanism, the template does not need to supply a key type. If it does supply a key type which is inconsistent with the key generation mechanism, **C\_GenerateKey** fails and returns the error code CKR\_TEMPLATE\_INCONSISTENT. The CKA\_CLASS attribute is treated similarly.

If a call to **C\_GenerateKey** cannot support the precise template supplied to it, it will fail and return without creating any key object.

The key object created by a successful call to C\_GenerateKey will have its CKA\_LOCAL attribute set to TRUE.

Return values: CKR\_ATTRIBUTE\_READ\_ONLY, CKR\_ATTRIBUTE\_TYPE\_INVALID, CKR\_ATTRIBUTE\_VALUE\_INVALID, CKR\_CRYPTOKI\_NOT\_INITIALIZED, CKR\_DEVICE\_ERROR, CKR\_DEVICE\_MEMORY, CKR\_DEVICE\_REMOVED, CKR\_FUNCTION\_CANCELED, CKR\_FUNCTION\_FAILED, CKR\_GENERAL\_ERROR, CKR\_HOST\_MEMORY, CKR\_MECHANISM\_INVALID, CKR\_MECHANISM\_PARAM\_INVALID, CKR\_OF, CKR\_OPERATION\_ACTIVE, CKR\_SESSION\_CLOSED, CKR\_SESSION\_HANDLE\_INVALID, CKR\_SESSION\_READ\_ONLY, CKR\_TEMPLATE\_INCOMPLETE, CKR\_TEMPLATE\_INCONSISTENT, CKR\_TOKEN\_WRITE\_PROTECTED, CKR\_USER\_NOT\_LOGGED\_IN.

#### Example:

```
CK_SESSION_HANDLE hSession;
CK_OBJECT_HANDLE hKey;
CK_MECHANISM mechanism = {
    CKM_DES_KEY_GEN, NULL_PTR, 0
};
CK_RV rv;

.
.
.
rv = C_GenerateKey(hSession, &mechanism, NULL_PTR, 0, &hKey);
if (rv == CKR_OK) {
    .
.
.
}
```

# **♦** C\_GenerateKeyPair

```
CK_DEFINE_FUNCTION(CK_RV, C_GenerateKeyPair)(
   CK_SESSION_HANDLE hSession,
   CK_MECHANISM_PTR pMechanism,
   CK_ATTRIBUTE_PTR pPublicKeyTemplate,
   CK_ULONG ulPublicKeyAttributeCount,
   CK_ATTRIBUTE_PTR pPrivateKeyTemplate,
   CK_ULONG ulPrivateKeyAttributeCount,
   CK_ULONG ulPrivateKeyAttributeCount,
   CK_OBJECT_HANDLE_PTR phPublicKey,
   CK_OBJECT_HANDLE_PTR phPrivateKey
);
```

**C\_GenerateKeyPair** generates a public/private key pair, creating new key objects. *hSession* is the session's handle; *pMechanism* points to the key generation mechanism; *pPublicKeyTemplate* points to the template for the public key; *ulPublicKeyAttributeCount* is the number of attributes in the public-key template; *pPrivateKeyTemplate* points to the template for the private key; *ulPrivateKeyAttributeCount* is the number of attributes in the private-key template; *phPublicKey* points to the location that receives the handle of the new public key; *phPrivateKey* points to the location that receives the handle of the new private key.

Since the types of keys to be generated are implicit in the key pair generation mechanism, the templates do not need to supply key types. If one of the templates does supply a key type which is inconsistent with the key generation mechanism, **C\_GenerateKeyPair** fails and returns

the error code CKR\_TEMPLATE\_INCONSISTENT. The CKA\_CLASS attribute is treated similarly.

If a call to **C\_GenerateKeyPair** cannot support the precise templates supplied to it, it will fail and return without creating any key objects.

A call to **C\_GenerateKeyPair** will never create just one key and return. A call can fail, and create no keys; or it can succeed, and create a matching public/private key pair.

The key objects created by a successful call to **C\_GenerateKeyPair** will have their **CKA\_LOCAL** attributes set to TRUE.

Note carefully the order of the arguments to **C\_GenerateKeyPair**. The last two arguments do not have the same order as they did in the original Cryptoki Version 1.0 document. The order of these two arguments has caused some unfortunate confusion.

Return values: CKR\_ATTRIBUTE\_READ\_ONLY, CKR\_ATTRIBUTE\_TYPE\_INVALID, CKR\_ATTRIBUTE\_VALUE\_INVALID, CKR\_CRYPTOKI\_NOT\_INITIALIZED, CKR\_DEVICE\_ERROR, CKR\_DEVICE\_MEMORY, CKR\_DEVICE\_REMOVED, CKR\_FUNCTION\_CANCELED, CKR\_FUNCTION\_FAILED, CKR\_GENERAL\_ERROR, CKR\_HOST\_MEMORY, CKR\_MECHANISM\_INVALID, CKR\_MECHANISM\_PARAM\_INVALID, CKR\_OF, CKR\_OPERATION\_ACTIVE, CKR\_SESSION\_CLOSED, CKR\_SESSION\_HANDLE\_INVALID, CKR\_SESSION\_READ\_ONLY, CKR\_TEMPLATE\_INCOMPLETE, CKR\_TEMPLATE\_INCONSISTENT, CKR\_TOKEN\_WRITE\_PROTECTED, CKR\_USER\_NOT\_LOGGED\_IN.

```
CK_SESSION_HANDLE hSession;
CK_OBJECT_HANDLE hPublicKey, hPrivateKey;
CK_MECHANISM mechanism = {
  CKM_RSA_PKCS_KEY_PAIR_GEN, NULL_PTR, 0
CK_ULONG modulusBits = 768;
CK_BYTE publicExponent[] = { 3 };
CK_BYTE subject[] = {...};
CK_BYTE id[] = {123};
CK BBOOL true = TRUE;
CK_ATTRIBUTE publicKeyTemplate[] = {
   CKA_ENCRYPT, &true, sizeof(true)},
   CKA VERIFY, &true, sizeof(true)},
   CKA_WRAP, &true, sizeof(true)},
   CKA MODULUS BITS, &modulusBits, sizeof(modulusBits)},
  {CKA_PUBLIC_EXPONENT, publicExponent, sizeof (publicExponent)}
CK_ATTRIBUTE privateKeyTemplate[] = {
   CKA_TOKEN, &true, sizeof(true)},
   CKA_PRIVATE, &true, sizeof(true)},
   CKA_SUBJECT, subject, sizeof(subject)},
   CKA_ID, id, sizeof(id)},
   CKA_SENSITIVE, &true, sizeof(true)},
   CKA_DECRYPT, &true, sizeof(true)},
   CKA_SIGN, &true, sizeof(true)},
  {CKA_UNWRAP, &true, sizeof(true)}
CK RV rv;
```

```
rv = C_GenerateKeyPair(
   hSession, &mechanism,
   publicKeyTemplate, 5,
   privateKeyTemplate, 8,
   &hPublicKey, &hPrivateKey);
if (rv == CKR_OK) {
   .
   .
}
```

# ♦ C\_WrapKey

```
CK_DEFINE_FUNCTION(CK_RV, C_WrapKey)(
   CK_SESSION_HANDLE hSession,
   CK_MECHANISM_PTR pMechanism,
   CK_OBJECT_HANDLE hWrappingKey,
   CK_OBJECT_HANDLE hKey,
   CK_BYTE_PTR pWrappedKey,
   CK_ULONG_PTR pulWrappedKeyLen
);
```

**C\_WrapKey** wraps (*i.e.*, encrypts) a private or secret key. *hSession* is the session's handle; *pMechanism* points to the wrapping mechanism; *hWrappingKey* is the handle of the wrapping key; *hKey* is the handle of the key to be wrapped; *pWrappedKey* points to the location that receives the wrapped key; and *pulWrappedKeyLen* points to the location that receives the length of the wrapped key.

**C\_WrapKey** uses the convention described in Section 0 on producing output.

The **CKA\_WRAP** attribute of the wrapping key, which indicates whether the key supports wrapping, must be TRUE. The **CKA\_EXTRACTABLE** attribute of the key to be wrapped must also be TRUE.

If the key to be wrapped cannot be wrapped for some token-specific reason, despite its having its **CKA\_EXTRACTABLE** attribute set to TRUE, then **C\_WrapKey** fails with error code CKR\_KEY\_NOT\_WRAPPABLE. If it cannot be wrapped with the specified wrapping key and mechanism solely because of its length, then **C\_WrapKey** fails with error code CKR\_KEY\_SIZE\_RANGE.

**C\_WrapKey** can be used in the following situations:

- To wrap any secret key with an RSA public key.
- To wrap any secret key with any other secret key other than a SKIPJACK, BATON, or JUNIPER key.
- To wrap a SKIPJACK, BATON, or JUNIPER key with another SKIPJACK, BATON, or JUNIPER key (the two keys need not be the same type of key).
- To wrap an RSA, Diffie-Hellman, or DSA private key with any secret key other than a SKIPJACK, BATON, or JUNIPER key.

• To wrap a KEA or DSA private key with a SKIPJACK key.

Of course, tokens vary in which types of keys can actually be wrapped with which mechanisms.

Return Values: CKR\_BUFFER\_TOO\_SMALL, CKR\_CRYPTOKI\_NOT\_INITIALIZED, CKR\_DEVICE\_ERROR, CKR\_DEVICE\_MEMORY, CKR\_DEVICE\_REMOVED, CKR\_FUNCTION\_CANCELED, CKR\_FUNCTION\_FAILED, CKR\_GENERAL\_ERROR, CKR\_HOST\_MEMORY, CKR\_KEY\_HANDLE\_INVALID, CKR\_KEY\_NOT\_WRAPPABLE, CKR\_KEY\_SIZE\_RANGE, CKR\_KEY\_UNEXTRACTABLE, CKR\_MECHANISM\_INVALID, CKR\_MECHANISM\_PARAM\_INVALID, CKR\_OK, CKR\_OPERATION\_ACTIVE, CKR\_SESSION\_CLOSED, CKR\_SESSION\_HANDLE\_INVALID, CKR\_USER\_NOT\_LOGGED\_IN, CKR\_WRAPPING\_KEY\_HANDLE\_INVALID, CKR\_WRAPPING\_KEY\_SIZE\_RANGE, CKR\_WRAPPING\_KEY\_TYPE\_INCONSISTENT.

#### Example:

# ♦ C\_UnwrapKey

```
CK_DEFINE_FUNCTION(CK_RV, C_UnwrapKey)(
   CK_SESSION_HANDLE hSession,
   CK_MECHANISM_PTR pMechanism,
   CK_OBJECT_HANDLE hUnwrappingKey,
   CK_BYTE_PTR pWrappedKey,
   CK_ULONG ulwrappedKeyLen,
   CK_ATTRIBUTE_PTR pTemplate,
   CK_ULONG ulAttributeCount,
   CK_OBJECT_HANDLE_PTR phKey
);
```

**C\_UnwrapKey** unwraps (*i.e.* decrypts) a wrapped key, creating a new private key or secret key object. *hSession* is the session's handle; *pMechanism* points to the unwrapping mechanism; *hUnwrappingKey* is the handle of the unwrapping key; *pWrappedKey* points to the wrapped key; *ulWrappedKeyLen* is the length of the wrapped key; *pTemplate* points to the template for the new

key; *ulAttributeCount* is the number of attributes in the template; *phKey* points to the location that receives the handle of the recovered key.

The **CKA\_UNWRAP** attribute of the unwrapping key, which indicates whether the key supports unwrapping, must be TRUE.

The new key will have the **CKA\_ALWAYS\_SENSITIVE** attribute set to FALSE, and the **CKA\_EXTRACTABLE** attribute set to TRUE.

When C\_UnwrapKey is used to unwrap a key with the CKM\_KEY\_WRAP\_SET\_OAEP mechanism (see Section 0), additional "extra data" is decrypted at the same time that the key is unwrapped. The return of this data follows the convention in Section 0 on producing output. If the extra data is not returned from a call to C\_UnwrapKey (either because the call was only to find out how large the extra data is, or because the buffer provided for the extra data was too small), then C\_UnwrapKey will not create a new key, either.

If a call to **C\_UnwrapKey** cannot support the precise template supplied to it, it will fail and return without creating any key object.

The key object created by a successful call to **C\_UnwrapKey** will have its **CKA\_LOCAL** attribute set to FALSE.

```
Return values: CKR_ATTRIBUTE_READ_ONLY, CKR_ATTRIBUTE_TYPE_INVALID, CKR_ATTRIBUTE_VALUE_INVALID, CKR_BUFFER_TOO_SMALL, CKR_CRYPTOKI_NOT_INITIALIZED, CKR_DEVICE_ERROR, CKR_DEVICE_MEMORY, CKR_DEVICE_REMOVED, CKR_FUNCTION_CANCELED, CKR_FUNCTION_FAILED, CKR_GENERAL_ERROR, CKR_HOST_MEMORY, CKR_MECHANISM_INVALID, CKR_MECHANISM_PARAM_INVALID, CKR_OK, CKR_OPERATION_ACTIVE, CKR_SESSION_CLOSED, CKR_SESSION_HANDLE_INVALID, CKR_SESSION_READ_ONLY, CKR_TEMPLATE_INCOMPLETE, CKR_TEMPLATE_INCONSISTENT, CKR_TOKEN_WRITE_PROTECTED, CKR_UNWRAPPING_KEY_HANDLE_INVALID, CKR_UNWRAPPING_KEY_SIZE_RANGE, CKR_UNWRAPPING_KEY_IYPE_INCONSISTENT, CKR_USER_NOT_LOGGED_IN, CKR_WRAPPED_KEY_INVALID, CKR_WRAPPED_KEY_LEN_RANGE.
```

#### Example:

```
CK_SESSION_HANDLE hSession;
CK_OBJECT_HANDLE hUnwrappingKey, hKey;
CK_MECHANISM mechanism = {
 CKM_DES3_ECB, NULL_PTR, 0
};
CK_BYTE wrappedKey[8] = {...};
CK_OBJECT_CLASS keyClass = CKO_SECRET_KEY;
CK_KEY_TYPE keyType = CKK_DES;
CK_BBOOL true = TRUE;
CK_ATTRIBUTE template[] = {
   CKA_CLASS, &keyClass, sizeof(keyClass)},
   CKA_KEY_TYPE, &keyType, sizeof(keyType)},
  {CKA_ENCRYPT, &true, sizeof(true)},
  {CKA_DECRYPT, &true, sizeof(true)}
};
CK_RV rv;
```

Copyright © 1994-7 RSA Laboratories

Chapdwd Page 167

```
:
rv = C_UnwrapKey(
   hSession, &mechanism, hUnwrappingKey,
   wrappedKey, sizeof(wrappedKey), template, 4, &hKey);
if (rv == CKR_OK) {
   .
   .
}
```

# ♦ C\_DeriveKey

```
CK_DEFINE_FUNCTION(CK_RV, C_DeriveKey)(
    CK_SESSION_HANDLE hSession,
    CK_MECHANISM_PTR pMechanism,
    CK_OBJECT_HANDLE hBaseKey,
    CK_ATTRIBUTE_PTR pTemplate,
    CK_ULONG ulattributeCount,
    CK_OBJECT_HANDLE_PTR phKey
);
```

**C\_DeriveKey** derives a key from a base key, creating a new key object. *hSession* is the session's handle; *pMechanism* points to a structure that specifies the key derivation mechanism; *hBaseKey* is the handle of the base key; *pTemplate* points to the template for the new key; *ulAttributeCount* is the number of attributes in the template; and *phKey* points to the location that receives the handle of the derived key.

The values of the CK\_SENSITIVE, CK\_ALWAYS\_SENSITIVE, CK\_EXTRACTABLE, and CK\_NEVER\_EXTRACTABLE attributes for the base key affect the values that these attributes can hold for the newly-derived key. See the description of each particular key-derivation mechanism in Section 0 for any constraints of this type.

If a call to **C\_DeriveKey** cannot support the precise template supplied to it, it will fail and return without creating any key object.

The key object created by a successful call to C\_DeriveKey will have its CKA\_LOCAL attribute set to FALSE.

```
Return values: CKR_ATTRIBUTE_READ_ONLY, CKR_ATTRIBUTE_TYPE_INVALID, CKR_ATTRIBUTE_VALUE_INVALID, CKR_CRYPTOKI_NOT_INITIALIZED, CKR_DEVICE_ERROR, CKR_DEVICE_MEMORY, CKR_DEVICE_REMOVED, CKR_FUNCTION_CANCELED, CKR_FUNCTION_FAILED, CKR_GENERAL_ERROR, CKR_HOST_MEMORY, CKR_KEY_HANDLE_INVALID, CKR_KEY_SIZE_RANGE, CKR_KEY_TYPE_INCONSISTENT, CKR_MECHANISM_INVALID, CKR_MECHANISM_PARAM_INVALID, CKR_OK, CKR_OPERATION_ACTIVE, CKR_SESSION_CLOSED, CKR_SESSION_HANDLE_INVALID, CKR_SESSION_READ_ONLY, CKR_TEMPLATE_INCOMPLETE, CKR_TEMPLATE_INCONSISTENT, CKR_TOKEN_WRITE_PROTECTED, CKR_USER_NOT_LOGGED_IN.
```

#### Example:

```
CK_SESSION_HANDLE hSession;
CK_OBJECT_HANDLE hPublicKey, hPrivateKey, hKey;
CK_MECHANISM keyPairMechanism = {
```

```
CKM_DH_PKCS_KEY_PAIR_GEN, NULL_PTR, 0
};
CK_BYTE prime[] = {...};
CK_BYTE base[] = {...};
CK_BYTE publicValue[128];
CK_BYTE otherPublicValue[128];
CK_MECHANISM mechanism = {
 CKM_DH_PKCS_DERIVE, otherPublicValue, sizeof(otherPublicValue)
CK ATTRIBUTE pTemplate[] = {
 CKA_VALUE, &publicValue, sizeof(publicValue)}
};
CK_OBJECT_CLASS keyClass = CKO_SECRET_KEY;
CK_KEY_TYPE keyType = CKK_DES;
CK_BBOOL true = TRUE;
CK_ATTRIBUTE publicKeyTemplate[] = {
  {CKA_PRIME, prime, sizeof(prime)},
  {CKA_BASE, base, sizeof(base)}
CK ATTRIBUTE privateKeyTemplate[] = {
  {CKA_DERIVE, &true, sizeof(true)}
CK_ATTRIBUTE template[] = {
  {CKA_CLASS, &keyClass, sizeof(keyClass)},
  [CKA_KEY_TYPE, &keyType, sizeof(keyType)],
  {CKA_ENCRYPT, &true, sizeof(true)},
  {CKA_DECRYPT, &true, sizeof(true)}
};
CK_RV rv;
rv = C_GenerateKeyPair(
 hSession, &keyPairMechanism,
 publicKeyTemplate, 2,
 privateKeyTemplate, 1,
  &hPublicKey, &hPrivateKey);
if (rv == CKR_OK) {
  rv = C_GetAttributeValue(hSession, hPublicKey, &pTemplate, 1);
  if (rv == CKR_OK) {
    /* Put other quy's public value in otherPublicValue */
    rv = C_DeriveKey(
      hSession, &mechanism,
     hPrivateKey, template, 4, &hKey);
    if (rv == CKR OK) {
    }
 }
```

# 10.15. Random number generation functions

Cryptoki provides the following functions for generating random numbers:

## ♦ C\_SeedRandom

```
CK_DEFINE_FUNCTION(CK_RV, C_SeedRandom)(
   CK_SESSION_HANDLE hSession,
   CK_BYTE_PTR pSeed,
   CK_ULONG ulSeedLen
);
```

**C\_SeedRandom** mixes additional seed material into the token's random number generator. *hSession* is the session's handle; *pSeed* points to the seed material; and *ulSeedLen* is the length in bytes of the seed material.

Return values: CKR\_CRYPTOKI\_NOT\_INITIALIZED, CKR\_DEVICE\_ERROR, CKR\_DEVICE\_MEMORY, CKR\_DEVICE\_REMOVED, CKR\_FUNCTION\_CANCELED, CKR\_FUNCTION\_FAILED, CKR\_GENERAL\_ERROR, CKR\_HOST\_MEMORY, CKR\_OK, CKR\_OPERATION\_ACTIVE, CKR\_RANDOM\_SEED\_NOT\_SUPPORTED, CKR\_RANDOM\_NO\_RNG, CKR\_SESSION\_CLOSED, CKR\_SESSION\_HANDLE\_INVALID, CKR\_USER\_NOT\_LOGGED\_IN.

Example: see C\_GenerateRandom.

## ♦ C\_GenerateRandom

```
CK_DEFINE_FUNCTION(CK_RV, C_GenerateRandom)(
   CK_SESSION_HANDLE hSession,
   CK_BYTE_PTR pRandomData,
   CK_ULONG ulRandomLen
);
```

**C\_GenerateRandom** generates random or pseudo-random data. *hSession* is the session's handle; *pRandomData* points to the location that receives the random data; and *ulRandomLen* is the length in bytes of the random or pseudo-random data to be generated.

Return values: CKR\_CRYPTOKI\_NOT\_INITIALIZED, CKR\_DEVICE\_ERROR, CKR\_DEVICE\_MEMORY, CKR\_DEVICE\_REMOVED, CKR\_FUNCTION\_CANCELED, CKR\_FUNCTION\_FAILED, CKR\_GENERAL\_ERROR, CKR\_HOST\_MEMORY, CKR\_OK, CKR\_OPERATION\_ACTIVE, CKR\_RANDOM\_NO\_RNG, CKR\_SESSION\_CLOSED, CKR\_SESSION\_HANDLE\_INVALID, CKR\_USER\_NOT\_LOGGED\_IN.

### Example:

```
CK_SESSION_HANDLE hSession;
CK_BYTE seed[] = {...};
CK_BYTE randomData[] = {...};
CK_RV rv;
.
.
.
rv = C_SeedRandom(hSession, seed, sizeof(seed));
```

```
if (rv != CKR_OK) {
    .
    .
}
rv = C_GenerateRandom(hSession, randomData, sizeof(randomData));
if (rv == CKR_OK) {
    .
    .
}
```

# 10.16. Parallel function management functions

Cryptoki provides the following functions for managing parallel execution of cryptographic functions. These functions exist only for backwards compatibility.

#### **♦** C\_GetFunctionStatus

```
CK_DEFINE_FUNCTION(CK_RV, C_GetFunctionStatus)(
    CK_SESSION_HANDLE hSession
);
```

In previous versions of Cryptoki, C\_GetFunctionStatus obtained the status of a function running in parallel with an application. Now, however, C\_GetFunctionStatus is a legacy function which should simply return the value CKR\_FUNCTION\_NOT\_PARALLEL.

Return values: CKR\_CRYPTOKI\_NOT\_INITIALIZED, CKR\_FUNCTION\_FAILED, CKR\_FUNCTION\_NOT\_PARALLEL, CKR\_GENERAL\_ERROR, CKR\_HOST\_MEMORY.

### ♦ C CancelFunction

```
CK_DEFINE_FUNCTION(CK_RV, C_CancelFunction)(
    CK_SESSION_HANDLE hSession
);
```

In previous versions of Cryptoki, **C\_CancelFunction** cancelled a function running in parallel with an application. Now, however, **C\_CancelFunction** is a legacy function which should simply return the value CKR\_FUNCTION\_NOT\_PARALLEL.

Return values: CKR\_CRYPTOKI\_NOT\_INITIALIZED, CKR\_FUNCTION\_FAILED, CKR\_FUNCTION\_NOT\_PARALLEL, CKR\_GENERAL\_ERROR, CKR\_HOST\_MEMORY.

### 10.17. Callback functions

Cryptoki sessions can use function pointers of type CK\_NOTIFY to notify the application of certain events.

#### 10.17.1. Surrender callbacks

Cryptographic functions (*i.e.*, any functions falling under one of these categories: encryption functions; decryption functions; message digesting functions; signing and MACing functions; functions for verifying signatures and MACs; dual-purpose cryptographic functions; key management functions; random number generation functions) executing in Cryptoki sessions can periodically surrender control to the application who called them if the session they are executing in had a notification callback function associated with it when it was opened. They do this by calling the session's callback with the arguments (hSession, CKN\_SURRENDER, papplication), where hSession is the session's handle and papplication was supplied to C\_OpenSession when the session was opened. Surrender callbacks should return either the value CKR\_OK (to indicate that Cryptoki should continue executing the function) or the value CKR\_CANCEL (to indicate that Cryptoki should abort execution of the function). Of course, before returning one of these values, the callback function can perform some computation, if desired.

A typical use of a surrender callback might be to give an application user feedback during a lengthy key pair generation operation. Each time the application receives a callback, it could display an additional "." to the user. It might also examine the keyboard's activity since the last surrender callback, and abort the key pair generation operation (probably by returning the value CKR\_CANCEL) if the user hit <ESCAPE>.

A Cryptoki library is not *required* to make *any* surrender callbacks.

#### 10.17.2. Vendor-defined callbacks

Library vendors can also define additional types of callbacks. Because of this extension capability, application-supplied notification callback routines should examine each callback they receive, and if they are unfamiliar with the type of that callback, they should immediately give control back to the library by returning with the value CKR\_OK.

## 11.Mechanisms

A mechanism specifies precisely how a certain cryptographic process is to be performed.

The following table shows which Cryptoki mechanisms are supported by different cryptographic operations. For any particular token, of course, a particular operation may well support only a subset of the mechanisms listed. There is also no guarantee that a token which supports one mechanism for some operation supports any other mechanism for any other operation (or even supports that same mechanism for any other operation). For example, even if a token is able to create RSA digital signatures with the CKM\_RSA\_PKCS mechanism, it may or may not be the case that the same token can also perform RSA encryption with CKM\_RSA\_PKCS.

**Table 48, Mechanisms vs. Functions** 

				Function	ns		
	Encrypt	Sign	SR		Gen.	Wrap	
Mechanism	&	&	&	Digest	Key/	&	Derive
	Decrypt	Verify	$VR^1$		Key	Unwrap	
					Pair		
CKM_RSA_PKCS_KEY_PAIR_GEN					✓		
CKM_RSA_PKCS	✓2	✓2	✓			✓	
CKM_RSA_9796		<b>√</b> 2	✓				
CKM_RSA_X_509	<b>√</b> 2	<b>√</b> 2	✓			✓	
CKM_MD2_RSA_PKCS		✓					
CKM_MD5_RSA_PKCS		✓					
CKM_SHA1_RSA_PKCS		✓					
CKM_DSA_KEY_PAIR_GEN					✓		
CKM_DSA		<b>√</b> 2					
CKM_DSA_SHA1		✓					
CKM_FORTEZZA_TIMESTAMP		<b>√</b> 2					
CKM_ECDSA_KEY_PAIR_GEN					✓		
CKM_ECDSA		<b>√</b> 2		1			
CKM_ECDSA_SHA1		✓					
CKM_DH_PKCS_KEY_PAIR_GEN				1	<b>√</b>		
CKM_DH_PKCS_DERIVE							✓
CKM_KEA_KEY_PAIR_GEN					✓		
CKM_KEA_KEY_DERIVE							✓
CKM_GENERIC_SECRET_KEY_GEN					✓		
CKM_RC2_KEY_GEN					✓		
CKM_RC2_ECB	✓					✓	
CKM_RC2_CBC	<b>✓</b>					✓	
CKM_RC2_CBC_PAD	✓					✓	
CKM_RC2_MAC_GENERAL		✓					
CKM_RC2_MAC		✓					
CKM_RC4_KEY_GEN					✓		
CKM_RC4	✓						
CKM_RC5_KEY_GEN					✓		
CKM_RC5_ECB	<b>√</b>					✓	
CKM_RC5_CBC	<b>√</b>					✓	
CKM_RC5_CBC_PAD	✓					✓	
CKM_RC5_MAC_GENERAL		✓					
CKM_RC5_MAC		✓					
CKM_DES_KEY_GEN					✓		
CKM_DES_ECB	<b>√</b>					✓	
CKM_DES_CBC	<b>√</b>					✓	
CKM_DES_CBC_PAD	<b>✓</b>					✓	
CKM_DES_MAC_GENERAL		<b>✓</b>					
CKM_DES_MAC		<b>√</b>					
CKM_DES2_KEY_GEN					<b>√</b>		
CKM_DES3_KEY_GEN					✓		
CKM_DES3_ECB	<b>✓</b>					✓	
CKM_DES3_CBC	<b>✓</b>					✓	
CKM_DES3_CBC_PAD	<b>✓</b>					✓	
CKM_DES3_MAC_GENERAL		<b>√</b>					
	1	l	<u> </u>	1	<u> </u>	l .	

				Function	ns		
	Encrypt	Sign	SR		Gen.	Wrap	
Mechanism	&	&	&	Digest	Key/	&	Derive
	Decrypt	Verify	$\mathbf{V}\mathbf{R}^{1}$		Key	Unwrap	
					Pair	_	
CKM_DES3_MAC		✓					
CKM_CAST_KEY_GEN					✓		
CKM_CAST_ECB	✓					✓	
CKM_CAST_CBC	✓					✓	
CKM_CAST_CBC_PAD	<b>√</b>					<b>√</b>	
CKM_CAST_MAC_GENERAL		✓					
CKM_CAST_MAC		✓					
CKM_CAST3_KEY_GEN					✓		
CKM_CAST3_ECB	✓					✓	
CKM_CAST3_CBC	✓					✓	
CKM_CAST3_CBC_PAD	<b>√</b>					✓	
CKM_CAST3_MAC_GENERAL		✓					
CKM_CAST3_MAC		✓					
CKM_CAST128_KEY_GEN					✓		
(CKM_CAST5_KEY_GEN)							
CKM_CAST128_ECB (CKM_CAST5_ECB)	✓					✓	
CKM_CAST128_CBC (CKM_CAST5_CBC)	✓					✓	
CKM_CAST128_CBC_PAD	✓					✓	
(CKM_CAST5_CBC_PAD)							
CKM_CAST128_MAC_GENERAL		✓					
(CKM_CAST5_MAC_GENERAL)		<b>/</b>					
CKM_CAST128_MAC (CKM_CAST5_MAC)		· ·					
CKM_IDEA_KEY_GEN					✓		
CKM_IDEA_ECB	<b>√</b>					<b>√</b>	
CKM_IDEA_CBC	<b>√</b>					<b>√</b>	
CKM_IDEA_CBC_PAD	<b>✓</b>					<b>√</b>	
CKM_IDEA_MAC_GENERAL		<b>√</b>					
CKM_IDEA_MAC		<b>~</b>					
CKM_CDMF_KEY_GEN					✓		
CKM_CDMF_ECB	<b>√</b>					<b>√</b>	
CKM_CDMF_CBC	<b>√</b>					<b>√</b>	
CKM_CDMF_CBC_PAD	<b>✓</b>					✓	
CKM_CDMF_MAC_GENERAL		<b>√</b>					
CKM_CDMF_MAC		<b>√</b>					
CKM_SKIPJACK_KEY_GEN					✓		
CKM_SKIPJACK_ECB64	<b>√</b>						
CKM_SKIPJACK_CBC64	<b>√</b>						
CKM_SKIPJACK_OFB64	<b>√</b>						
CKM_SKIPJACK_CFB64	<b>√</b>						
CKM_SKIPJACK_CFB32	<b>√</b>						
CKM_SKIPJACK_CFB16	<b>√</b>						
CKM_SKIPJACK_CFB8	<b>√</b>					,	
CKM_SKIPJACK_WRAP						<b>√</b>	
CKM_SKIPJACK_PRIVATE_WRAP						✓	
CKM_SKIPJACK_RELAYX						<b>√</b> 3	
CKM_BATON_KEY_GEN					✓		
CKM_BATON_ECB128	✓						

	Functions						
	Encrypt	Sign	SR		Gen.	Wrap	
Mechanism	& Decrypt	& Verify	& VR <sup>1</sup>	Digest	Key/ Key Pair	& Unwrap	Derive
CKM_BATON_ECB96	✓						
CKM_BATON_CBC128	✓						
CKM_BATON_COUNTER	✓						
CKM_BATON_SHUFFLE	✓						
CKM_BATON_WRAP						✓	
CKM_JUNIPER_KEY_GEN					✓		
CKM_JUNIPER_ECB128	✓						
CKM_JUNIPER_CBC128	✓						
CKM_JUNIPER_COUNTER	✓						
CKM_JUNIPER_SHUFFLE	✓						
CKM_JUNIPER_WRAP						✓	
CKM_MD2				✓			
CKM_MD2_HMAC_GENERAL		<b>√</b>					
CKM_MD2_HMAC		✓					
CKM_MD2_KEY_DERIVATION							✓
CKM_MD5				<b>√</b>			
CKM_MD5_HMAC_GENERAL		<b>✓</b>					
CKM_MD5_HMAC		<b>✓</b>					
CKM_MD5_KEY_DERIVATION							<b>√</b>
CKM_SHA_1				<b>✓</b>			
CKM_SHA_1_HMAC_GENERAL		<b>✓</b>					
CKM_SHA_1_HMAC		<b>√</b>					
CKM_SHA1_KEY_DERIVATION							<b>√</b>
CKM_FASTHASH				<b>✓</b>			
CKM_PBE_MD2_DES_CBC					<b>√</b>		
CKM_PBE_MD5_DES_CBC					<b>√</b>		
CKM_PBE_MD5_CAST_CBC					·		
CKM_PBE_MD5_CAST3_CBC					<b>√</b>		
CKM_PBE_MD5_CAST5_CBC (CKM_PBE_MD5_CAST5_CBC)					✓		
CKM_PBE_SHA1_CAST128_CBC (CKM_PBE_SHA1_CAST5_CBC)					<b>√</b>		
CKM_PBE_SHA1_RC4_128					<b>√</b>		
CKM_PBE_SHA1_RC4_40					<b>√</b>		
CKM_PBE_SHA1_DES3_EDE_CBC					<b>√</b>		
CKM_PBE_SHA1_DES2_EDE_CBC					<b>√</b>		
CKM_PBE_SHA1_RC2_128_CBC					· ·		
CKM_PBE_SHA1_RC2_128_CBC		-		-	· ·		
CKM_PBA_SHA1_WITH_SHA1_HMAC					·		
CKM_KEY_WRAP_SET_OAEP		1		1	· ·	<b>√</b>	
CKM_KEY_WRAP_SET_OAEF  CKM_KEY_WRAP_LYNKS		-		-		· ✓	
CKM_SSL3_PRE_MASTER_KEY_GEN					<b>√</b>	,	
		<del>                                     </del>		-			<b>√</b>
CKM_SSL3_MASTER_KEY_DERIVE		1		1			<b>√</b>
CKM_SSL3_KEY_AND_MAC_DERIVE		<b>✓</b>		-			•
CKM_SSL3_MD5_MAC		<b>✓</b>					
CKM_SSL3_SHA1_MAC		<b>,</b>		ļ			./
CKM_CONCATENATE_BASE_AND_KEY							✓

	Functions						
	Encrypt	Sign	SR		Gen.	Wrap	
Mechanism	&	&	&	Digest	Key/	&	Derive
	Decrypt	Verify	$VR^1$		Key	Unwrap	
					Pair		
CKM_CONCATENATE_BASE_AND_DATA							✓
CKM_CONCATENATE_DATA_AND_BASE							✓
CKM_XOR_BASE_AND_DATA							✓
CKM_EXTRACT_KEY_FROM_KEY							✓

<sup>&</sup>lt;sup>1</sup> SR = SignRecover, VR = VerifyRecover.

The remainder of Section 0 will present in detail the mechanisms supported by Cryptoki Version 2.01 and the parameters which are supplied to them.

In general, if a mechanism makes no mention of the *ulMinKeyLen* and *ulMaxKeyLen* fields of the CK\_MECHANISM\_INFO structure, then those fields have no meaning for that particular mechanism.

#### 11.1. RSA mechanisms

## 11.1.1. PKCS #1 RSA key pair generation

The PKCS #1 RSA key pair generation mechanism, denoted **CKM\_RSA\_PKCS\_KEY\_PAIR\_GEN**, is a key pair generation mechanism based on the RSA public-key cryptosystem, as defined in PKCS #1.

It does not have a parameter.

The mechanism generates RSA public/private key pairs with a particular modulus length in bits and public exponent, as specified in the CKA\_MODULUS\_BITS and CKA\_PUBLIC\_EXPONENT attributes of the template for the public key.

The mechanism contributes the CKA\_CLASS, CKA\_KEY\_TYPE, CKA\_MODULUS, and CKA\_PUBLIC\_EXPONENT attributes to the new public key. It contributes the CKA\_CLASS and CKA\_KEY\_TYPE attributes to the new private key; it may also contribute some of the following attributes to the new private key: CKA\_MODULUS, CKA\_PUBLIC\_EXPONENT, CKA\_PRIVATE\_EXPONENT, CKA\_PRIME\_1, CKA\_PRIME\_2, CKA\_EXPONENT\_1, CKA\_EXPONENT\_2, CKA\_COEFFICIENT (see Section 0). Other attributes supported by the RSA public and private key types (specifically, the flags indicating which functions the keys support) may also be specified in the templates for the keys, or else are assigned default initial values.

Keys generated with this mechanism can be used with the following mechanisms: PKCS #1 RSA; ISO/IEC 9796 RSA; X.509 (raw) RSA; PKCS #1 RSA with MD2; PKCS #1 RSA with MD5; PKCS #1 RSA with SHA-1; and OAEP key wrapping for SET.

<sup>&</sup>lt;sup>2</sup> Single-part operations only.

<sup>&</sup>lt;sup>3</sup> Mechanism can only be used for wrapping, not unwrapping.

Chapdwd Page 177

For this mechanism, the *ulMinKeySize* and *ulMaxKeySize* fields of the **CK\_MECHANISM\_INFO** structure specify the supported range of RSA modulus sizes, in bits.

#### 11.1.2. PKCS #1 RSA

The PKCS #1 RSA mechanism, denoted **CKM\_RSA\_PKCS**, is a multi-purpose mechanism based on the RSA public-key cryptosystem and the block formats defined in PKCS #1. It supports single-part encryption and decryption; single-part signatures and verification with and without message recovery; key wrapping; and key unwrapping. This mechanism corresponds only to the part of PKCS #1 that involves RSA; it does not compute a message digest or a DigestInfo encoding as specified for the md2withRSAEncryption and md5withRSAEncryption algorithms in PKCS #1.

This mechanism does not have a parameter.

This mechanism can wrap and unwrap any secret key of appropriate length. Of course, a particular token may not be able to wrap/unwrap every appropriate-length secret key that it supports. For wrapping, the "input" to the encryption operation is the value of the CKA\_VALUE attribute of the key that is wrapped; similarly for unwrapping. The mechanism does not wrap the key type or any other information about the key, except the key length; the application must convey these separately. In particular, the mechanism contributes only the CKA\_CLASS and CKA\_VALUE (and CKA\_VALUE\_LEN, if the key has it) attributes to the recovered key during unwrapping; other attributes must be specified in the template.

Constraints on key types and the length of the data are summarized in the following table. For encryption, decryption, signatures and signature verification, the input and output data may begin at the same location in memory. In the table, k is the length in bytes of the RSA modulus.

Table 49, PKCS #1 RSA: Key	And Data Length
----------------------------	-----------------

Function	Key type	Input length	Output length	Comments
C_Encrypt <sup>1</sup>	RSA public key	≤ <i>k</i> -11	k	block type 02
C_Decrypt <sup>1</sup>	RSA private key	k	≤ <i>k</i> -11	block type 02
C_Sign <sup>1</sup>	RSA private key	≤ <i>k</i> -11	k	block type 01
C_SignRecover	RSA private key	≤ <i>k</i> -11	k	block type 01
C_Verify <sup>1</sup>	RSA public key	$\leq k$ -11, $k^2$	N/A	block type 01
C_VerifyRecover	RSA public key	k	≤ <i>k</i> -11	block type 01
C_WrapKey	RSA public key	≤ <i>k</i> -11	k	block type 02
C_UnwrapKey	RSA private key	k	≤ <i>k</i> -11	block type 02

<sup>&</sup>lt;sup>1</sup> Single-part operations only.

For this mechanism, the *ulMinKeySize* and *ulMaxKeySize* fields of the **CK\_MECHANISM\_INFO** structure specify the supported range of RSA modulus sizes, in bits.

<sup>&</sup>lt;sup>2</sup> Data length, signature length.

# 11.1.3. ISO/IEC 9796 RSA

The ISO/IEC 9796 RSA mechanism, denoted CKM\_RSA\_9796, is a mechanism for single-part signatures and verification with and without message recovery based on the RSA public-key cryptosystem and the block formats defined in ISO/IEC 9796 and its annex A. This mechanism is compatible with the draft ANSI X9.31 (assuming the length in bits of the X9.31 hash value is a multiple of 8).

This mechanism processes only byte strings, whereas ISO/IEC 9796 operates on bit strings. Accordingly, the following transformations are performed:

- Data is converted between byte and bit string formats by interpreting the most-significant bit of the leading byte of the byte string as the leftmost bit of the bit string, and the least-significant bit of the trailing byte of the byte string as the rightmost bit of the bit string (this assumes the length in bits of the data is a multiple of 8).
- A signature is converted from a bit string to a byte string by padding the bit string on the left with 0 to 7 zero bits so that the resulting length in bits is a multiple of 8, and converting the resulting bit string as above; it is converted from a byte string to a bit string by converting the byte string as above, and removing bits from the left so that the resulting length in bits is the same as that of the RSA modulus.

This mechanism does not have a parameter.

Constraints on key types and the length of input and output data are summarized in the following table. In the table, *k* is the length in bytes of the RSA modulus.

Table 50, ISO/IEC 9796 RSA: Key And Data Length

Function	Key type	Input length	Output length
C_Sign <sup>1</sup>	RSA private key	≤[ <i>k</i> /2]	k
C_SignRecover	RSA private key	≤[ <i>k</i> /2]	k
C_Verify <sup>1</sup>	RSA public key	$\leq \lfloor k/2 \rfloor, k^2$	N/A
C_VerifyRecover	RSA public key	k	≤[ <i>k</i> /2]

<sup>&</sup>lt;sup>1</sup> Single-part operations only.

For this mechanism, the *ulMinKeySize* and *ulMaxKeySize* fields of the **CK\_MECHANISM\_INFO** structure specify the supported range of RSA modulus sizes, in bits.

### 11.1.4. X.509 (raw) RSA

The X.509 (raw) RSA mechanism, denoted **CKM\_RSA\_X\_509**, is a multi-purpose mechanism based on the RSA public-key cryptosystem. It supports single-part encryption and decryption; single-part signatures and verification with and without message recovery; key wrapping; and key unwrapping. All these operations are based on so-called "raw" RSA, as assumed in X.509.

<sup>&</sup>lt;sup>2</sup> Data length, signature length.

"Raw" RSA as defined here encrypts a byte string by converting it to an integer, most-significant byte first, applying "raw" RSA exponentiation, and converting the result to a byte string, most-significant byte first. The input string, considered as an integer, must be less than the modulus; the output string is also less than the modulus.

This mechanism does not have a parameter.

This mechanism can wrap and unwrap any secret key of appropriate length. Of course, a particular token may not be able to wrap/unwrap every appropriate-length secret key that it supports. For wrapping, the "input" to the encryption operation is the value of the CKA\_VALUE attribute of the key that is wrapped; similarly for unwrapping. The mechanism does not wrap the key type, key length, or any other information about the key; the application must convey these separately, and supply them when unwrapping the key.

Unfortunately, X.509 does not specify how to perform padding for RSA encryption. For this mechanism, padding should be performed by prepending plaintext data with 0-valued bytes. In effect, to encrypt the sequence of plaintext bytes  $b_1$   $b_2$  ...  $b_n$  ( $n \le k$ ), Cryptoki forms  $P=2^{n-1}b_1+2^{n-2}b_2+...+b_n$ . This number must be less than the RSA modulus. The k-byte ciphertext (k is the length in bytes of the RSA modulus) is produced by raising P to the RSA public exponent modulo the RSA modulus. Decryption of a k-byte ciphertext P0 is accomplished by raising P1 to the RSA private exponent modulo the RSA modulus, and returning the resulting value as a sequence of exactly P2 bytes. If the resulting plaintext is to be used to produce an unwrapped key, then however many bytes are specified in the template for the length of the key are taken from the end of this sequence of bytes.

Technically, the above procedures may differ very slightly from certain details of what is specified in X.509.

Executing cryptographic operations using this mechanism can result in the error returns CKR\_DATA\_INVALID (if plaintext is supplied which has the same length as the RSA modulus and is numerically at least as large as the modulus) and CKR\_ENCRYPTED\_DATA\_INVALID (if ciphertext is supplied which has the same length as the RSA modulus and is numerically at least as large as the modulus).

Constraints on key types and the length of input and output data are summarized in the following table. In the table, *k* is the length in bytes of the RSA modulus.

Table 51, X.509 (Raw) RSA: Key And Data Leng	;th
--	-----

Function	Key type	Input length	Output length
C_Encrypt <sup>1</sup>	RSA public key	$\leq k$	k
C_Decrypt1	RSA private key	k	k
C_Sign <sup>1</sup>	RSA private key	$\leq k$	k
C_SignRecover	RSA private key	≤ <i>k</i>	k
C_Verify <sup>1</sup>	RSA public key	$\leq k, k^2$	N/A
C_VerifyRecover	RSA public key	k	k
C_WrapKey	RSA public key	$\leq k$	k
C_UnwrapKey	RSA private key	k	$\leq k$ (specified in template)

<sup>&</sup>lt;sup>1</sup> Single-part operations only.

<sup>2</sup> Data length, signature length.

For this mechanism, the *ulMinKeySize* and *ulMaxKeySize* fields of the **CK\_MECHANISM\_INFO** structure specify the supported range of RSA modulus sizes, in bits.

This mechanism is intended for compatibility with applications that do not follow the PKCS #1 or ISO/IEC 9796 block formats.

# 11.1.5. PKCS #1 RSA signature with MD2, MD5, or SHA-1

The PKCS #1 RSA signature with MD2 mechanism, denoted **CKM\_MD2\_RSA\_PKCS**, performs single- and multiple-part digital signatures and verification operations without message recovery. The operations performed are as described in PKCS #1 with the object identifier md2WithRSAEncryption.

Similarly, the PKCS #1 RSA signature with MD5 mechanism, denoted **CKM\_MD5\_RSA\_PKCS**, performs the same operations described in PKCS #1 with the object identifier md5WithRSAEncryption. The PKCS #1 RSA signature with SHA-1 mechanism, denoted **CKM\_SHA1\_RSA\_PKCS**, performs the same operations, except that it uses the hash function SHA-1, instead of MD2 or MD5.

None of these mechanisms has a parameter.

Constraints on key types and the length of the data for these mechanisms are summarized in the following table. In the table, *k* is the length in bytes of the RSA modulus. For the PKCS #1 RSA signature with MD2 and PKCS #1 RSA signature with MD5 mechanisms, *k* must be at least 27; for the PKCS #1 RSA signature with SHA-1 mechanism, *k* must be at least 31.

Table 52, PKCS #1 RSA Signatures with MD2, MD5, or SHA-1: Key And Data Length

Function	Key type	Input length	Output length	Comments
C_Sign	RSA private key	any	k	block type 01
C_Verify	RSA public key	any, k²	N/A	block type 01

<sup>&</sup>lt;sup>2</sup> Data length, signature length.

For these mechanisms, the *ulMinKeySize* and *ulMaxKeySize* fields of the **CK\_MECHANISM\_INFO** structure specify the supported range of RSA modulus sizes, in bits.

#### 11.2. DSA mechanisms

### 11.2.1. DSA key pair generation

The DSA key pair generation mechanism, denoted **CKM\_DSA\_KEY\_PAIR\_GEN**, is a key pair generation mechanism based on the Digital Signature Algorithm defined in FIPS PUB 186.

This mechanism does not have a parameter.

The mechanism generates DSA public/private key pairs with a particular prime, subprime and base, as specified in the CKA\_PRIME, CKA\_SUBPRIME, and CKA\_BASE attributes of the template for the public key. Note that this version of Cryptoki does not include a mechanism for generating these DSA parameters.

The mechanism contributes the CKA\_CLASS, CKA\_KEY\_TYPE, and CKA\_VALUE attributes to the new public key and the CKA\_CLASS, CKA\_KEY\_TYPE, CKA\_PRIME, CKA\_SUBPRIME, CKA\_BASE, and CKA\_VALUE attributes to the new private key. Other attributes supported by the DSA public and private key types (specifically, the flags indicating which functions the keys support) may also be specified in the templates for the keys, or else are assigned default initial values.

For this mechanism, the *ulMinKeySize* and *ulMaxKeySize* fields of the **CK\_MECHANISM\_INFO** structure specify the supported range of DSA prime sizes, in bits.

# 11.2.2. DSA without hashing

The DSA without hashing mechanism, denoted **CKM\_DSA**, is a mechanism for single-part signatures and verification based on the Digital Signature Algorithm defined in FIPS PUB 186. (This mechanism corresponds only to the part of DSA that processes the 20-byte hash value; it does not compute the hash value.)

For the purposes of this mechanism, a DSA signature is a 40-byte string, corresponding to the concatenation of the DSA values *r* and *s*, each represented most-significant byte first.

It does not have a parameter.

Constraints on key types and the length of data are summarized in the following table:

Table 53, DSA: Key And Data Length

Function	Key type	Input length	Output length
C_Sign <sup>1</sup>	DSA private key	20	40
C_Verify <sup>1</sup>	DSA public key	20, 402	N/A

<sup>&</sup>lt;sup>1</sup> Single-part operations only.

For this mechanism, the *ulMinKeySize* and *ulMaxKeySize* fields of the **CK\_MECHANISM\_INFO** structure specify the supported range of DSA prime sizes, in bits.

#### 11.2.3. DSA with SHA-1

The DSA with SHA-1 mechanism, denoted **CKM\_DSA\_SHA1**, is a mechanism for single- and multiple-part signatures and verification based on the Digital Signature Algorithm defined in FIPS PUB 186. This mechanism computes the entire DSA specification, including the hashing with SHA-1.

<sup>&</sup>lt;sup>2</sup> Data length, signature length.

For the purposes of this mechanism, a DSA signature is a 40-byte string, corresponding to the concatenation of the DSA values *r* and *s*, each represented most-significant byte first.

This mechanism does not have a parameter.

Constraints on key types and the length of data are summarized in the following table:

Table 54, DSA with SHA-1: Key And Data Length

Function	Key type	Input length	Output length
C_Sign	DSA private key	any	40
C_Verify	DSA public key	any, 40 <sup>2</sup>	N/A

<sup>&</sup>lt;sup>2</sup> Data length, signature length.

For this mechanism, the *ulMinKeySize* and *ulMaxKeySize* fields of the **CK\_MECHANISM\_INFO** structure specify the supported range of DSA prime sizes, in bits.

# 11.2.4. FORTEZZA timestamp

The FORTEZZA timestamp mechanism, denoted **CKM\_FORTEZZA\_TIMESTAMP**, is a mechanism for single-part signatures and verification. The signatures it produces and verifies are DSA digital signatures over the provided hash value and the current time.

It has no parameters.

Constraints on key types and the length of data are summarized in the following table. The input and output data may begin at the same location in memory.

Table 55, FORTEZZA Timestamp: Key And Data Length

Function	Key type	Input length	Output length
C_Sign <sup>1</sup>	DSA private key	20	40
C_Verify <sup>1</sup>	DSA public key	20, 402	N/A

<sup>&</sup>lt;sup>1</sup> Single-part operations only.

For this mechanism, the *ulMinKeySize* and *ulMaxKeySize* fields of the **CK\_MECHANISM\_INFO** structure specify the supported range of DSA prime sizes, in bits.

#### 11.3. About ECDSA

The ECDSA (Elliptic Curve Digital Signature Algorithm) in this document is the one described in the ANSI X9.62 working draft specification of November 17, 1997. It is hoped that the parts of this document that Cryptoki references will not change in the final ANSI X9.62 document, but there is no guarantee that this will be the case.

<sup>&</sup>lt;sup>2</sup> Data length, signature length.

Chapdwd Page 183

In this working draft, there are 3 different varieties of ECDSA defined:

- 1. ECDSA using a field with an odd prime number of elements.
- 2. ECDSA using a field of characteristic 2 whose elements are represented using a polynomial basis.
- 3. ECDSA using a field of characteristic 2 whose elements are represented using an optimal normal basis.

An ECDSA key in Cryptoki contains information about which variety of ECDSA it is suited for. It is preferable that a Cryptoki library which can perform ECDSA mechanisms be capable of performing operations with all 3 varieties of ECDSA; however, this is not required.

If an attempt to create, generate, derive, or unwrap an ECDSA key of an unsupported variety (or of an unsupported size of a supported variety) is made, that attempt should fail with the error code CKR\_TEMPLATE\_INCONSISTENT.

#### 11.4. ECDSA mechanisms

# 11.4.1. ECDSA key pair generation

The ECDSA key pair generation mechanism, denoted **CKM\_DSA\_KEY\_PAIR\_GEN**, is a key pair generation mechanism for ECDSA.

This mechanism does not have a parameter.

The mechanism generates ECDSA public/private key pairs with particular ECDSA parameters, as specified in the **CKA\_ECDSA\_PARAMS** attribute of the template for the public key. Note that this version of Cryptoki does not include a mechanism for generating these ECDSA parameters.

The mechanism contributes the CKA\_CLASS, CKA\_KEY\_TYPE, and CKA\_EC\_POINT attributes to the new public key and the CKA\_CLASS, CKA\_KEY\_TYPE, CKA\_ECDSA\_PARAMS and CKA\_CKA\_VALUE attributes to the new private key. Other attributes supported by the ECDSA public and private key types (specifically, the flags indicating which functions the keys support) may also be specified in the templates for the keys, or else are assigned default initial values.

For this mechanism, the *ulMinKeySize* and *ulMaxKeySize* fields of the **CK\_MECHANISM\_INFO** structure specify the minimum and maximum supported number of bits in the field sizes, respectively. For example, if a Cryptoki library supports only ECDSA using a field of characteristic 2 which has between  $2^{200}$  and  $2^{300}$  elements, then *ulMinKeySize* = 201 and *ulMaxKeySize* = 301 (when written in binary notation, the number  $2^{200}$  consists of a 1 bit followed by 200 0 bits. It is therefore a 201-bit number. Similarly,  $2^{300}$  is a 301-bit number).

# 11.4.2. ECDSA without hashing

The ECDSA without hashing mechanism, denoted **CKM\_ECDSA**, is a mechanism for single-part signatures and verification for ECDSA. (This mechanism corresponds only to the part of ECDSA that processes the 20-byte hash value; it does not compute the hash value.)

For the purposes of this mechanism, an ECDSA signature is a 40-byte string, corresponding to the concatenation of the ECDSA values *r* and *s*, each represented most-significant byte first.

This mechanism does not have a parameter.

Constraints on key types and the length of data are summarized in the following table:

Table 56, ECDSA: Key And Data Length

Function	Key type	Input length	Output length
C_Sign <sup>1</sup>	ECDSA private key	20	40
C_Verify <sup>1</sup>	ECDSA public key	20, 402	N/A

<sup>&</sup>lt;sup>1</sup> Single-part operations only.

For this mechanism, the ulMinKeySize and ulMaxKeySize fields of the **CK\_MECHANISM\_INFO** structure specify the minimum and maximum supported number of bits in the field sizes, respectively. For example, if a Cryptoki library supports only ECDSA using a field of characteristic 2 which has between  $2^{200}$  and  $2^{300}$  elements (inclusive), then ulMinKeySize = 201 and ulMaxKeySize = 301 (when written in binary notation, the number  $2^{200}$  consists of a 1 bit followed by 200 0 bits. It is therefore a 201-bit number. Similarly,  $2^{300}$  is a 301-bit number).

### 11.4.3. ECDSA with SHA-1

The ECDSA with SHA-1 mechanism, denoted **CKM\_ECDSA\_SHA1**, is a mechanism for singleand multiple-part signatures and verification for ECDSA. This mechanism computes the entire ECDSA specification, including the hashing with SHA-1.

For the purposes of this mechanism, an ECDSA signature is a 40-byte string, corresponding to the concatenation of the ECDSA values *r* and *s*, each represented most-significant byte first.

This mechanism does not have a parameter.

Constraints on key types and the length of data are summarized in the following table:

<sup>&</sup>lt;sup>2</sup>Data length, signature length.

Table 57, ECDS	A with	SHA-1: Key	And Data	Length

Function	Key type	Input length	Output length
C_Sign	ECDSA private key	any	40
C_Verify	ECDSA public key	any, 40 <sup>2</sup>	N/A

<sup>&</sup>lt;sup>2</sup> Data length, signature length.

For this mechanism, the ulMinKeySize and ulMaxKeySize fields of the **CK\_MECHANISM\_INFO** structure specify the minimum and maximum supported number of bits in the field sizes, respectively. For example, if a Cryptoki library supports only ECDSA using a field of characteristic 2 which has between  $2^{200}$  and  $2^{300}$  elements, then ulMinKeySize = 201 and ulMaxKeySize = 301 (when written in binary notation, the number  $2^{200}$  consists of a 1 bit followed by 200 0 bits. It is therefore a 201-bit number. Similarly,  $2^{300}$  is a 301-bit number).

### 11.5. Diffie-Hellman mechanisms

# 11.5.1. PKCS #3 Diffie-Hellman key pair generation

The PKCS #3 Diffie-Hellman key pair generation mechanism, denoted CKM\_DH\_PKCS\_KEY\_PAIR\_GEN, is a key pair generation mechanism based on Diffie-Hellman key agreement, as defined in PKCS #3. This is what PKCS #3 calls "phase I".

It does not have a parameter.

The mechanism generates Diffie-Hellman public/private key pairs with a particular prime and base, as specified in the **CKA\_PRIME** and **CKA\_BASE** attributes of the template for the public key. If the **CKA\_VALUE\_BITS** attribute of the private key is specified, the mechanism limits the length in bits of the private value, as described in PKCS #3. Note that this version of Cryptoki does not include a mechanism for generating a prime and base.

The mechanism contributes the CKA\_CLASS, CKA\_KEY\_TYPE, and CKA\_VALUE attributes to the new public key and the CKA\_CLASS, CKA\_KEY\_TYPE, CKA\_PRIME, CKA\_BASE, and CKA\_VALUE (and the CKA\_VALUE\_BITS attribute, if it is not already provided in the template) attributes to the new private key; other attributes required by the Diffie-Hellman public and private key types must be specified in the templates.

For this mechanism, the *ulMinKeySize* and *ulMaxKeySize* fields of the **CK\_MECHANISM\_INFO** structure specify the supported range of Diffie-Hellman prime sizes, in bits.

## 11.5.2. PKCS #3 Diffie-Hellman key derivation

The PKCS #3 Diffie-Hellman key derivation mechanism, denoted **CKM\_DH\_PKCS\_DERIVE**, is a mechanism for key derivation based on Diffie-Hellman key agreement, as defined in PKCS #3. This is what PKCS #3 calls "phase II".

It has a parameter, which is the public value of the other party in the key agreement protocol, represented as a Cryptoki "Big integer" (*i.e.*, a sequence of bytes, most-significant byte first).

This mechanism derives a secret key from a Diffie-Hellman private key and the public value of the other party. It computes a Diffie-Hellman secret value from the public value and private key according to PKCS #3, and truncates the result according to the CKA\_KEY\_TYPE attribute of the template and, if it has one and the key type supports it, the CKA\_VALUE\_LEN attribute of the template. (The truncation removes bytes from the leading end of the secret value.) The mechanism contributes the result as the CKA\_VALUE attribute of the new key; other attributes required by the key type must be specified in the template.

The derived key inherits the values of the CKA\_SENSITIVE, CKA\_ALWAYS\_SENSITIVE, CKA\_EXTRACTABLE, and CKA\_NEVER\_EXTRACTABLE attributes from the base key. The values of the CKA\_SENSITIVE and CKA\_EXTRACTABLE attributes may be overridden in the template for the derived key, however. Of course, if the base key has the CKA\_ALWAYS\_SENSITIVE attribute set to TRUE, then the template may not specify that the derived key should have the CKA\_SENSITIVE attribute set to FALSE; similarly, if the base key has the CKA\_NEVER\_EXTRACTABLE attribute set to TRUE, then the template may not specify that the derived key should have the CKA\_EXTRACTABLE attribute set to TRUE.

For this mechanism, the *ulMinKeySize* and *ulMaxKeySize* fields of the **CK\_MECHANISM\_INFO** structure specify the supported range of Diffie-Hellman prime sizes, in bits.

# 11.6. KEA mechanism parameters

# ♦ CK\_KEA\_DERIVE\_PARAMS; CK\_KEA\_DERIVE\_PARAMS\_PTR

**CK\_KEA\_DERIVE\_PARAMS** is a structure that provides the parameters to the **CKM\_KEA\_DERIVE** mechanism. It is defined as follows:

```
typedef struct CK_KEA_DERIVE_PARAMS {
   CK_BBOOL isSender;
   CK_ULONG ulRandomLen;
   CK_BYTE_PTR pRandomA;
   CK_BYTE_PTR pRandomB;
   CK_ULONG ulPublicDataLen;
   CK_BYTE_PTR pPublicData;
} CK_KEA_DERIVE_PARAMS;
```

The fields of the structure have the following meanings:

isSender Option for generating the key (called a TEK). The value is TRUE if the sender (originator) generates the TEK, FALSE if the recipient is regenerating the TEK.

ulRandomLen size of random Ra and Rb, in bytes

*pRandomA* pointer to Ra data

*pRandomB* pointer to Rb data

ulPublicDataLen other party's KEA public key size

pPublicData pointer to other party's KEA public key value

#### CK\_KEA\_DERIVE\_PARAMS\_PTR is a pointer to a CK\_KEA\_DERIVE\_PARAMS.

#### 11.7. KEA mechanisms

# 11.7.1. KEA key pair generation

The KEA key pair generation mechanism, denoted **CKM\_KEA\_KEY\_PAIR\_GEN**, is a key pair generation mechanism

It does not have a parameter.

The mechanism generates KEA public/private key pairs with a particular prime, subprime and base, as specified in the CKA\_PRIME, CKA\_SUBPRIME, and CKA\_BASE attributes of the template for the public key. Note that this version of Cryptoki does not include a mechanism for generating these KEA parameters.

The mechanism contributes the CKA\_CLASS, CKA\_KEY\_TYPE and CKA\_VALUE attributes to the new public key and the CKA\_CLASS, CKA\_KEY\_TYPE, CKA\_PRIME, CKA\_SUBPRIME, CKA\_BASE, and CKA\_VALUE attributes to the new private key. Other attributes supported by the KEA public and private key types (specifically, the flags indicating which functions the keys support) may also be specified in the templates for the keys, or else are assigned default initial values.

For this mechanism, the *ulMinKeySize* and *ulMaxKeySize* fields of the **CK\_MECHANISM\_INFO** structure specify the supported range of KEA prime sizes, in bits.

# 11.7.2. KEA key derivation

The KEA key derivation mechanism, denoted **CKM\_KEA\_DERIVE**, is a mechanism for key derivation based on KEA, the Key Exchange Algorithm.

It has a parameter, a **CK\_KEA\_DERIVE\_PARAMS** structure.

This mechanism derives a secret value, and truncates the result according to the CKA\_KEY\_TYPE attribute of the template and, if it has one and the key type supports it, the CKA\_VALUE\_LEN attribute of the template. (The truncation removes bytes from the leading end of the secret value.) The mechanism contributes the result as the CKA\_VALUE attribute of the new key; other attributes required by the key type must be specified in the template.

The derived key inherits the values of the CKA\_SENSITIVE, CKA\_ALWAYS\_SENSITIVE, CKA\_EXTRACTABLE, and CKA\_NEVER\_EXTRACTABLE attributes from the base key. The values of the CKA\_SENSITIVE and CKA\_EXTRACTABLE attributes may be overridden in the template for the derived key, however. Of course, if the base key has the CKA\_ALWAYS\_SENSITIVE attribute set to TRUE, then the template may not specify that the derived key should have the CKA\_SENSITIVE attribute set to FALSE; similarly, if the base key has the CKA\_NEVER\_EXTRACTABLE attribute set to TRUE, then the template may not specify that the derived key should have the CKA\_EXTRACTABLE attribute set to TRUE.

For this mechanism, the *ulMinKeySize* and *ulMaxKeySize* fields of the **CK\_MECHANISM\_INFO** structure specify the supported range of KEA prime sizes, in bits.

## 11.8. Generic secret key mechanisms

### 11.8.1. Generic secret key generation

The generic secret key generation mechanism, denoted CKM\_GENERIC\_SECRET\_KEY\_GEN, is used to generate generic secret keys. The generated keys take on any attributes provided in the template passed to the C\_GenerateKey call, and the CKA\_VALUE\_LEN attribute specifies the length of the key to be generated.

It does not have a parameter.

The template supplied must specify a value for the **CKA\_VALUE\_LEN** attribute. If the template specifies an object type and a class, they must have the following values:

```
CK_OBJECT_CLASS = CKO_SECRET_KEY;
CK_KEY_TYPE = CKK_GENERIC_SECRET;
```

For this mechanism, the *ulMinKeySize* and *ulMaxKeySize* fields of the **CK\_MECHANISM\_INFO** structure specify the supported range of key sizes, in bits.

# 11.9. Wrapping/unwrapping private keys (RSA, Diffie-Hellman, and DSA)

Cryptoki Version 2.01 allows the use of secret keys for wrapping and unwrapping RSA private keys, Diffie-Hellman private keys, and DSA private keys. For wrapping, a private key is BER-encoded according to PKCS #8's PrivateKeyInfo ASN.1 type. PKCS #8 requires an algorithm identifier for the type of the secret key. The object identifiers for the required algorithm identifiers are as follows:

```
rsaEncryption OBJECT IDENTIFIER ::= { pkcs-1 1 }

dhKeyAgreement OBJECT IDENTIFIER ::= { pkcs-3 1 }

id-dsa OBJECT IDENTIFIER ::= {
   iso(1) member-body(2) us(840) x9-57(10040) x9cm(4) 1 }

where

pkcs-1 OBJECT IDENTIFIER ::= {
   iso(1) member-body(2) US(840) rsadsi(113549) pkcs(1) 1 }

pkcs-3 OBJECT IDENTIFIER ::= {
   iso(1) member-body(2) US(840) rsadsi(113549) pkcs(1) 3 }
```

These parameters for the algorithm identifiers have the following types, respectively:

NULL

```
DHParameter ::= SEQUENCE {
   prime INTEGER, -- p
   base INTEGER, -- g
   privateValueLength INTEGER OPTIONAL
}

Dss-Parms ::= SEQUENCE {
   p INTEGER,
   q INTEGER,
   g INTEGER
}
```

### Within the PrivateKeyInfo type:

- RSA private keys are BER-encoded according to PKCS #1's RSAPrivateKey ASN.1 type. This type requires values to be present for *all* the attributes specific to Cryptoki's RSA private key objects. In other words, if a Cryptoki library does not have values for an RSA private key's CKA\_MODULUS, CKA\_PUBLIC\_EXPONENT, CKA\_PRIVATE\_EXPONENT, CKA\_PRIME\_1, CKA\_PRIME\_2, CKA\_EXPONENT\_1, CKA\_EXPONENT2, and CKA\_COEFFICIENT values, it cannot create an RSAPrivateKey BER-encoding of the key, and so it cannot prepare it for wrapping.
- Diffie-Hellman private keys are represented as BER-encoded ASN.1 type INTEGER.
- DSA private keys are represented as BER-encoded ASN.1 type INTEGER.

Once a private key has been BER-encoded as a PrivateKeyInfo type, the resulting string of bytes is encrypted with the secret key. This encryption must be done in CBC mode with PKCS padding.

Unwrapping a wrapped private key undoes the above procedure. The CBC-encrypted ciphertext is decrypted, and the PKCS padding is removed. The data thereby obtained are parsed as a PrivateKeyInfo type, and the wrapped key is produced. An error will result if the original wrapped key does not decrypt properly, or if the decrypted unpadded data does not parse properly, or its type does not match the key type specified in the template for the new key. The unwrapping mechanism contributes only those attributes specified in the PrivateKeyInfo type to the newly-unwrapped key; other attributes must be specified in the template, or will take their default values.

Earlier drafts of PKCS #11 Version 2.0 and Version 2.01 used the object identifier

```
DSA OBJECT IDENTIFIER ::= { algorithm 12 }
algorithm OBJECT IDENTIFIER ::= {
   iso(1) identifier-organization(3) oiw(14) secsig(3) algorithm(2) }

with associated parameters

DSAParameters ::= SEQUENCE {
   primel INTEGER, -- modulus p
   prime2 INTEGER, -- modulus q
   base INTEGER -- base g
}
```

for wrapping DSA private keys. Note that although the two structures for holding DSA parameters appear identical when instances of them are encoded, the two corresponding object identifiers are different.

#### 11.10. About RC2

RC2 is a block cipher which is trademarked by RSA Data Security. It has a variable keysize and an additional parameter, the "effective number of bits in the RC2 search space", which can take on values in the range 1-1024, inclusive. The effective number of bits in the RC2 search space is sometimes specified by an RC2 "version number"; this "version number" is *not* the same thing as the "effective number of bits", however. There is a canonical way to convert from one to the other.

# 11.11. RC2 mechanism parameters

# ♦ CK\_RC2\_PARAMS; CK\_RC2\_PARAMS\_PTR

CK\_RC2\_PARAMS provides the parameters to the CKM\_RC2\_ECB and CKM\_RC2\_MAC mechanisms. It holds the effective number of bits in the RC2 search space. It is defined as follows:

```
typedef CK_ULONG CK_RC2_PARAMS;
```

CK\_RC2\_PARAMS\_PTR is a pointer to a CK\_RC2\_PARAMS.

### ♦ CK\_RC2\_CBC\_PARAMS; CK\_RC2\_CBC\_PARAMS\_PTR

CK\_RC2\_CBC\_PARAMS is a structure that provides the parameters to the CKM\_RC2\_CBC and CKM\_RC2\_CBC\_PAD mechanisms. It is defined as follows:

```
typedef struct CK_RC2_CBC_PARAMS {
   CK_ULONG ulEffectiveBits;
   CK_BYTE iv[8];
} CK_RC2_CBC_PARAMS;
```

The fields of the structure have the following meanings:

ulEffectiveBits the effective number of bits in the RC2 search space

*iv* the initialization vector (IV) for cipher block chaining mode

CK\_RC2\_CBC\_PARAMS\_PTR is a pointer to a CK\_RC2\_CBC\_PARAMS.

# ♦ CK\_RC2\_MAC\_GENERAL\_PARAMS; CK\_RC2\_MAC\_GENERAL\_PARAMS\_PTR

CK\_RC2\_MAC\_GENERAL\_PARAMS is a structure that provides the parameters to the CKM\_RC2\_MAC\_GENERAL mechanism. It is defined as follows:

```
typedef struct CK_RC2_MAC_GENERAL_PARAMS {
   CK_ULONG uleffectiveBits;
   CK_ULONG ulMacLength;
} CK_RC2_MAC_GENERAL_PARAMS;
```

The fields of the structure have the following meanings:

ulEffectiveBits the effective number of bits in the RC2 search space

ulMacLength length of the MAC produced, in bytes

CK\_RC2\_MAC\_GENERAL\_PARAMS\_PTR is a pointer to a CK\_RC2\_MAC\_GENERAL\_PARAMS.

#### 11.12. RC2 mechanisms

# 11.12.1. RC2 key generation

The RC2 key generation mechanism, denoted **CKM\_RC2\_KEY\_GEN**, is a key generation mechanism for RSA Data Security's block cipher RC2.

It does not have a parameter.

The mechanism generates RC2 keys with a particular length in bytes, as specified in the CKA\_VALUE\_LEN attribute of the template for the key.

The mechanism contributes the CKA\_CLASS, CKA\_KEY\_TYPE, and CKA\_VALUE attributes to the new key. Other attributes supported by the RC2 key type (specifically, the flags indicating which functions the key supports) may be specified in the template for the key, or else are assigned default initial values.

For this mechanism, the *ulMinKeySize* and *ulMaxKeySize* fields of the **CK\_MECHANISM\_INFO** structure specify the supported range of RC2 key sizes, in bits.

#### 11.12.2. RC2-ECB

RC2-ECB, denoted **CKM\_RC2\_ECB**, is a mechanism for single- and multiple-part encryption and decryption; key wrapping; and key unwrapping, based on RSA Data Security's block cipher RC2 and electronic codebook mode as defined in FIPS PUB 81.

It has a parameter, a CK\_RC2\_PARAMS, which indicates the effective number of bits in the RC2 search space.

This mechanism can wrap and unwrap any secret key. Of course, a particular token may not be able to wrap/unwrap every secret key that it supports. For wrapping, the mechanism encrypts the value of the CKA\_VALUE attribute of the key that is wrapped, padded on the trailing end with up to seven null bytes so that the resulting length is a multiple of eight. The output data is the same length as the padded input data. It does not wrap the key type, key length, or any other information about the key; the application must convey these separately.

For unwrapping, the mechanism decrypts the wrapped key, and truncates the result according to the CKA\_KEY\_TYPE attribute of the template and, if it has one, and the key type supports it, the CKA\_VALUE\_LEN attribute of the template. The mechanism contributes the result as the CKA\_VALUE attribute of the new key; other attributes required by the key type must be specified in the template.

Constraints on key types and the length of data are summarized in the following table:

Function	Key type	Input length	Output length	Comments
C_Encrypt	RC2	multiple of 8	same as input length	no final part
C_Decrypt	RC2	multiple of 8	same as input length	no final part
C_WrapKey	RC2	any	input length rounded up to multiple of 8	
C_UnwrapKey	RC2	multiple of 8	determined by type of key being unwrapped or CKA VALUE LEN	

Table 58, RC2-ECB: Key And Data Length

For this mechanism, the *ulMinKeySize* and *ulMaxKeySize* fields of the **CK\_MECHANISM\_INFO** structure specify the supported range of RC2 effective number of bits.

### 11.12.3. RC2-CBC

RC2-CBC, denoted **CKM\_RC2\_CBC**, is a mechanism for single- and multiple-part encryption and decryption; key wrapping; and key unwrapping, based on RSA Data Security's block cipher RC2 and cipher-block chaining mode as defined in FIPS PUB 81.

It has a parameter, a CK\_RC2\_CBC\_PARAMS structure, where the first field indicates the effective number of bits in the RC2 search space, and the next field is the initialization vector for cipher block chaining mode.

This mechanism can wrap and unwrap any secret key. Of course, a particular token may not be able to wrap/unwrap every secret key that it supports. For wrapping, the mechanism encrypts the value of the CKA\_VALUE attribute of the key that is wrapped, padded on the trailing end with up to seven null bytes so that the resulting length is a multiple of eight. The output data is the same length as the padded input data. It does not wrap the key type, key length, or any other information about the key; the application must convey these separately.

For unwrapping, the mechanism decrypts the wrapped key, and truncates the result according to the CKA\_KEY\_TYPE attribute of the template and, if it has one, and the key type supports it,

Chapdwd Page 193

the CKA\_VALUE\_LEN attribute of the template. The mechanism contributes the result as the CKA\_VALUE attribute of the new key; other attributes required by the key type must be specified in the template.

Constraints on key types and the length of data are summarized in the following table:

Table 59, RC2-CBC: Key And Data Length

Function	Key type	Input length	Output length	Comments
C_Encrypt	RC2	multiple of 8	same as input length	no final part
C_Decrypt	RC2	multiple of 8	same as input length	no final part
C_WrapKey	RC2	any	input length rounded up to multiple of 8	
C_UnwrapKey	RC2	multiple of 8	determined by type of key being unwrapped or CKA_VALUE_LEN	

For this mechanism, the *ulMinKeySize* and *ulMaxKeySize* fields of the **CK\_MECHANISM\_INFO** structure specify the supported range of RC2 effective number of bits.

# 11.12.4. RC2-CBC with PKCS padding

RC2-CBC with PKCS padding, denoted **CKM\_RC2\_CBC\_PAD**, is a mechanism for single- and multiple-part encryption and decryption; key wrapping; and key unwrapping, based on RSA Data Security's block cipher RC2; cipher-block chaining mode as defined in FIPS PUB 81; and the block cipher padding method detailed in PKCS #7.

It has a parameter, a CK\_RC2\_CBC\_PARAMS structure, where the first field indicates the effective number of bits in the RC2 search space, and the next field is the initialization vector.

The PKCS padding in this mechanism allows the length of the plaintext value to be recovered from the ciphertext value. Therefore, when unwrapping keys with this mechanism, no value should be specified for the CKA\_VALUE\_LEN attribute.

In addition to being able to wrap and unwrap secret keys, this mechanism can wrap and unwrap RSA, Diffie-Hellman, and DSA private keys (see Section 0 for details). The entries in Table 60 for data length constraints when wrapping and unwrapping keys do not apply to wrapping and unwrapping private keys.

Constraints on key types and the length of data are summarized in the following table:

Function	Key type	Input length	Output length
C_Encrypt	RC2	any	input length rounded up to multiple of 8
C_Decrypt	RC2	multiple of 8	between 1 and 8 bytes shorter than input length
C_WrapKey	RC2	any	input length rounded up to multiple of 8
C_UnwrapKey	RC2	multiple of 8	between 1 and 8 bytes shorter than input length

Table 60, RC2-CBC with PKCS Padding: Key And Data Length

For this mechanism, the *ulMinKeySize* and *ulMaxKeySize* fields of the **CK\_MECHANISM\_INFO** structure specify the supported range of RC2 effective number of bits.

# 11.12.5. General-length RC2-MAC

General-length RC2-MAC, denoted **CKM\_RC2\_MAC\_GENERAL**, is a mechanism for single-and multiple-part signatures and verification, based on RSA Data Security's block cipher RC2 and data authentication as defined in FIPS PUB 113.

It has a parameter, a CK\_RC2\_MAC\_GENERAL\_PARAMS structure, which specifies the effective number of bits in the RC2 search space and the output length desired from the mechanism.

The output bytes from this mechanism are taken from the start of the final RC2 cipher block produced in the MACing process.

Constraints on key types and the length of data are summarized in the following table:

Table 61, General-length RC2-MAC: Key And Data Length

Function	Key type	Data length	Signature length
C_Sign	RC2	any	0-8, as specified in parameters
C_Verify	RC2	any	0-8, as specified in parameters

For this mechanism, the *ulMinKeySize* and *ulMaxKeySize* fields of the **CK\_MECHANISM\_INFO** structure specify the supported range of RC2 effective number of bits.

### 11.12.6. RC2-MAC

RC2-MAC, denoted by CKM\_RC2\_MAC, is a special case of the general-length RC2-MAC mechanism (see Section 0). Instead of taking a CK\_RC2\_MAC\_GENERAL\_PARAMS parameter, it takes a CK\_RC2\_PARAMS parameter, which only contains the effective number of bits in the RC2 search space. RC2-MAC always produces and verifies 4-byte MACs.

Chapdwd Page 195

Constraints on key types and the length of data are summarized in the following table:

Table 62, RC2-MAC: Key And Data Length

Function	Key type	Data length	Signature length
C_Sign	RC2	any	4
C_Verify	RC2	any	4

For this mechanism, the *ulMinKeySize* and *ulMaxKeySize* fields of the **CK\_MECHANISM\_INFO** structure specify the supported range of RC2 effective number of bits.

#### 11.13. RC4 mechanisms

# 11.13.1. RC4 key generation

The RC4 key generation mechanism, denoted **CKM\_RC4\_KEY\_GEN**, is a key generation mechanism for RSA Data Security's proprietary stream cipher RC4.

It does not have a parameter.

The mechanism generates RC4 keys with a particular length in bytes, as specified in the CKA\_VALUE\_LEN attribute of the template for the key.

The mechanism contributes the CKA\_CLASS, CKA\_KEY\_TYPE, and CKA\_VALUE attributes to the new key. Other attributes supported by the RC4 key type (specifically, the flags indicating which functions the key supports) may be specified in the template for the key, or else are assigned default initial values.

For this mechanism, the *ulMinKeySize* and *ulMaxKeySize* fields of the **CK\_MECHANISM\_INFO** structure specify the supported range of RC4 key sizes, in bits.

#### 11.13.2. RC4

RC4, denoted **CKM\_RC4**, is a mechanism for single- and multiple-part encryption and decryption based on RSA Data Security's proprietary stream cipher RC4.

It does not have a parameter.

Constraints on key types and the length of input and output data are summarized in the following table:

Table 63, RC4: Key And Data Length

Function	Key type	Input length	Output length	Comments
C_Encrypt	RC4	any	same as input length	no final part
C_Decrypt	RC4	any	same as input length	no final part

For this mechanism, the *ulMinKeySize* and *ulMaxKeySize* fields of the **CK\_MECHANISM\_INFO** structure specify the supported range of RC4 key sizes, in bits.

### 11.14. About RC5

RC5 is a parametrizable block cipher for which RSA Data Security has patent pending. It has a variable wordsize, a variable keysize, and a variable number of rounds. The blocksize of RC5 is always equal to twice its wordsize.

## 11.15. RC5 mechanism parameters

## ♦ CK RC5 PARAMS; CK RC5 PARAMS PTR

CK\_RC5\_PARAMS provides the parameters to the CKM\_RC5\_ECB and CKM\_RC5\_MAC mechanisms. It is defined as follows:

```
typedef struct CK_RC5_PARAMS {
   CK_ULONG ulWordsize;
   CK_ULONG ulRounds;
} CK_RC5_PARAMS;
```

The fields of the structure have the following meanings:

ulWordsize wordsize of RC5 cipher in bytes

ulRounds number of rounds of RC5 encipherment

CK\_RC5\_PARAMS\_PTR is a pointer to a CK\_RC5\_PARAMS.

### ♦ CK\_RC5\_CBC\_PARAMS; CK\_RC5\_CBC\_PARAMS\_PTR

CK\_RC5\_CBC\_PARAMS is a structure that provides the parameters to the CKM\_RC5\_CBC and CKM\_RC5\_CBC\_PAD mechanisms. It is defined as follows:

```
typedef struct CK_RC5_CBC_PARAMS {
   CK_ULONG ulWordsize;
   CK_ULONG ulRounds;
   CK_BYTE_PTR pIv;
   CK_ULONG ulIvLen;
} CK_RC5_CBC_PARAMS;
```

The fields of the structure have the following meanings:

ulWordsize wordsize of RC5 cipher in bytes

ulRounds number of rounds of RC5 encipherment

plv pointer to initialization vector (IV) for CBC encryption

*ullvLen* length of initialization vector (must be same as blocksize)

CK\_RC5\_CBC\_PARAMS\_PTR is a pointer to a CK\_RC5\_CBC\_PARAMS.

# ♦ CK\_RC5\_MAC\_GENERAL\_PARAMS; CK\_RC5\_MAC\_GENERAL\_PARAMS\_PTR

CK\_RC5\_MAC\_GENERAL\_PARAMS is a structure that provides the parameters to the CKM\_RC5\_MAC\_GENERAL mechanism. It is defined as follows:

```
typedef struct CK_RC5_MAC_GENERAL_PARAMS {
   CK_ULONG ulWordsize;
   CK_ULONG ulRounds;
   CK_ULONG ulMacLength;
} CK_RC5_MAC_GENERAL_PARAMS;
```

The fields of the structure have the following meanings:

ulWordsize wordsize of RC5 cipher in bytes

ulRounds number of rounds of RC5 encipherment

ulMacLength length of the MAC produced, in bytes

CK\_RC5\_MAC\_GENERAL\_PARAMS\_PTR is a pointer to a CK\_RC5\_MAC\_GENERAL\_PARAMS.

#### 11.16. RC5 mechanisms

## 11.16.1. RC5 key generation

The RC5 key generation mechanism, denoted **CKM\_RC5\_KEY\_GEN**, is a key generation mechanism for RSA Data Security's block cipher RC5.

It does not have a parameter.

The mechanism generates RC5 keys with a particular length in bytes, as specified in the CKA\_VALUE\_LEN attribute of the template for the key.

The mechanism contributes the CKA\_CLASS, CKA\_KEY\_TYPE, and CKA\_VALUE attributes to the new key. Other attributes supported by the RC5 key type (specifically, the flags indicating

which functions the key supports) may be specified in the template for the key, or else are assigned default initial values.

For this mechanism, the *ulMinKeySize* and *ulMaxKeySize* fields of the **CK\_MECHANISM\_INFO** structure specify the supported range of RC5 key sizes, in bytes.

### 11.16.2. RC5-ECB

RC5-ECB, denoted **CKM\_RC5\_ECB**, is a mechanism for single- and multiple-part encryption and decryption; key wrapping; and key unwrapping, based on RSA Data Security's block cipher RC5 and electronic codebook mode as defined in FIPS PUB 81.

It has a parameter, a **CK\_RC5\_PARAMS**, which indicates the wordsize and number of rounds of encryption to use.

This mechanism can wrap and unwrap any secret key. Of course, a particular token may not be able to wrap/unwrap every secret key that it supports. For wrapping, the mechanism encrypts the value of the CKA\_VALUE attribute of the key that is wrapped, padded on the trailing end with null bytes so that the resulting length is a multiple of the cipher blocksize (twice the wordsize). The output data is the same length as the padded input data. It does not wrap the key type, key length, or any other information about the key; the application must convey these separately.

For unwrapping, the mechanism decrypts the wrapped key, and truncates the result according to the CKA\_KEY\_TYPE attributes of the template and, if it has one, and the key type supports it, the CKA\_VALUE\_LEN attribute of the template. The mechanism contributes the result as the CKA\_VALUE attribute of the new key; other attributes required by the key type must be specified in the template.

Constraints on key types and the length of data are summarized in the following table:

Table 64, RC5-ECB: Key And Data Length

Function	Key type	Input length	Output length	Comments
C_Encrypt	RC5	multiple of blocksize	same as input length	no final part
C_Decrypt	RC5	multiple of blocksize	same as input length	no final part
C_WrapKey	RC5	any	input length rounded up to multiple of blocksize	
C_UnwrapKey	RC5	multiple of blocksize	determined by type of key being unwrapped or CKA_VALUE_LEN	

### 11.16.3. RC5-CBC

RC5-CBC, denoted **CKM\_RC5\_CBC**, is a mechanism for single- and multiple-part encryption and decryption; key wrapping; and key unwrapping, based on RSA Data Security's block cipher RC5 and cipher-block chaining mode as defined in FIPS PUB 81.

It has a parameter, a CK\_RC5\_CBC\_PARAMS structure, which specifies the wordsize and number of rounds of encryption to use, as well as the initialization vector for cipher block chaining mode.

This mechanism can wrap and unwrap any secret key. Of course, a particular token may not be able to wrap/unwrap every secret key that it supports. For wrapping, the mechanism encrypts the value of the CKA\_VALUE attribute of the key that is wrapped, padded on the trailing end with up to seven null bytes so that the resulting length is a multiple of eight. The output data is the same length as the padded input data. It does not wrap the key type, key length, or any other information about the key; the application must convey these separately.

For unwrapping, the mechanism decrypts the wrapped key, and truncates the result according to the CKA\_KEY\_TYPE attribute of the template and, if it has one, and the key type supports it, the CKA\_VALUE\_LEN attribute of the template. The mechanism contributes the result as the CKA\_VALUE attribute of the new key; other attributes required by the key type must be specified in the template.

Constraints on key types and the length of data are summarized in the following table:

	_	_		
Function	Key type	Input length	Output length	Comments
C_Encrypt	RC5	multiple of blocksize	same as input length	no final part
C_Decrypt	RC5	multiple of blocksize	same as input length	no final part
C_WrapKey	RC5	any	input length rounded up to multiple of blocksize	
C_UnwrapKey	RC5	multiple of blocksize	determined by type of key being unwrapped or CKA VALUE LEN	

Table 65, RC5-CBC: Key And Data Length

## 11.16.4. RC5-CBC with PKCS padding

RC5-CBC with PKCS padding, denoted **CKM\_RC5\_CBC\_PAD**, is a mechanism for single- and multiple-part encryption and decryption; key wrapping; and key unwrapping, based on RSA Data Security's block cipher RC5; cipher-block chaining mode as defined in FIPS PUB 81; and the block cipher padding method detailed in PKCS #7.

It has a parameter, a CK\_RC5\_CBC\_PARAMS structure, which specifies the wordsize and number of rounds of encryption to use, as well as the initialization vector for cipher block chaining mode.

The PKCS padding in this mechanism allows the length of the plaintext value to be recovered from the ciphertext value. Therefore, when unwrapping keys with this mechanism, no value should be specified for the CKA\_VALUE\_LEN attribute.

In addition to being able to wrap and unwrap secret keys, this mechanism can wrap and unwrap RSA, Diffie-Hellman, and DSA private keys (see Section0 for details). The entries in

Table 66 for data length constraints when wrapping and unwrapping keys do not apply to wrapping and unwrapping private keys.

Constraints on key types and the length of data are summarized in the following table:

Table 66, RC5-CBC with PKCS Padding: Key And Data Length

Function	Key type	Input length	Output length
C_Encrypt	RC5	any	input length rounded up to multiple of blocksize
C_Decrypt	RC5	multiple of blocksize	between 1 and blocksize bytes shorter than input length
C_WrapKey	RC5	any	input length rounded up to multiple of blocksize
C_UnwrapKey	RC5	multiple of blocksize	between 1 and blocksize bytes shorter than input length

# 11.16.5. General-length RC5-MAC

General-length RC5-MAC, denoted **CKM\_RC5\_MAC\_GENERAL**, is a mechanism for single-and multiple-part signatures and verification, based on RSA Data Security's block cipher RC5 and data authentication as defined in FIPS PUB 113.

It has a parameter, a CK\_RC5\_MAC\_GENERAL\_PARAMS structure, which specifies the wordsize and number of rounds of encryption to use and the output length desired from the mechanism.

The output bytes from this mechanism are taken from the start of the final RC5 cipher block produced in the MACing process.

Constraints on key types and the length of data are summarized in the following table:

Table 67, General-length RC2-MAC: Key And Data Length

Function	Key type	Data length	Signature length
C_Sign	RC2	any	0-blocksize, as specified in parameters
C_Verify	RC2	any	0-blocksize, as specified in parameters

#### 11.16.6. RC5-MAC

RC5-MAC, denoted by **CKM\_RC5\_MAC**, is a special case of the general-length RC5-MAC mechanism (see Section 0). Instead of taking a **CK\_RC5\_MAC\_GENERAL\_PARAMS** parameter, it takes a **CK\_RC5\_PARAMS** parameter. RC5-MAC always produces and verifies MACs half as large as the RC5 blocksize.

Constraints on key types and the length of data are summarized in the following table:

Table 68.	RC5-MAC:	<b>Kev And</b>	Data	Length

Function	Key type	Data length	Signature length
C_Sign	RC5	any	RC5 wordsize = [blocksize/2]
C_Verify	RC5	any	RC5 wordsize = [blocksize/2]

# 11.17. General block cipher mechanism parameters

### ◆ CK\_MAC\_GENERAL\_PARAMS; CK\_MAC\_GENERAL\_PARAMS\_PTR

CK\_MAC\_GENERAL\_PARAMS provides the parameters to the general-length MACing mechanisms of the DES, DES3 (triple-DES), CAST, CAST3, CAST128 (CAST5), IDEA, and CDMF ciphers. It holds the length of the MAC that these mechanisms will produce. It is defined as follows:

typedef CK\_ULONG CK\_MAC\_GENERAL\_PARAMS;

CK\_MAC\_GENERAL\_PARAMS\_PTR is a pointer to a CK\_MAC\_GENERAL\_PARAMS.

## 11.18. General block cipher mechanisms

For brevity's sake, the mechanisms for the DES, DES3 (triple-DES), CAST, CAST3, CAST128 (CAST5), IDEA, and CDMF block ciphers will be described together here. Each of these ciphers has the following mechanisms, which will be described in a templatized form:

### 11.18.1. General block cipher key generation

Cipher <NAME> has a key generation mechanism, "<NAME> key generation", denoted CKM\_<NAME>\_KEY\_GEN.

This mechanism does not have a parameter.

The mechanism contributes the CKA\_CLASS, CKA\_KEY\_TYPE, and CKA\_VALUE attributes to the new key. Other attributes supported by the key type (specifically, the flags indicating which functions the key supports) may be specified in the template for the key, or else are assigned default initial values.

When DES keys or CDMF keys are generated, their parity bits are set properly, as specified in FIPS PUB 46-2. Similarly, when a triple-DES key is generated, each of the DES keys comprising it has its parity bits set properly.

When DES or CDMF keys are generated, it is token-dependent whether or not it is possible for "weak" or "semi-weak" keys to be generated. Similarly, when triple-DES keys are generated, it is token dependent whether or not it is possible for any of the component DES keys to be "weak" or "semi-weak" keys.

When CAST, CAST3, or CAST128 (CAST5) keys are generated, the template for the secret key must specify a **CKA\_VALUE\_LEN** attribute.

For this mechanism, the *ulMinKeySize* and *ulMaxKeySize* fields of the **CK\_MECHANISM\_INFO** structure may or may not be used. The CAST, CAST3, and CAST128 (CAST5) ciphers have variable key sizes, and so for the key generation mechanisms for these ciphers, the *ulMinKeySize* and *ulMaxKeySize* fields of the **CK\_MECHANISM\_INFO** structure specify the supported range of key sizes, in bytes. For the DES, DES3 (triple-DES), IDEA, and CDMF ciphers, these fields are not used.

# 11.18.2. General block cipher ECB

Cipher <NAME> has an electronic codebook mechanism, "<NAME>-ECB", denoted CKM\_<NAME>\_ECB. It is a mechanism for single- and multiple-part encryption and decryption; key wrapping; and key unwrapping with <NAME>.

It does not have a parameter.

This mechanism can wrap and unwrap any secret key. Of course, a particular token may not be able to wrap/unwrap every secret key that it supports. For wrapping, the mechanism encrypts the value of the CKA\_VALUE attribute of the key that is wrapped, padded on the trailing end with null bytes so that the resulting length is a multiple of <NAME>'s blocksize. The output data is the same length as the padded input data. It does not wrap the key type, key length or any other information about the key; the application must convey these separately.

For unwrapping, the mechanism decrypts the wrapped key, and truncates the result according to the CKA\_KEY\_TYPE attribute of the template and, if it has one, and the key type supports it, the CKA\_VALUE\_LEN attribute of the template. The mechanism contributes the result as the CKA\_VALUE attribute of the new key; other attributes required by the key type must be specified in the template.

Constraints on key types and the length of data are summarized in the following table:

Function	Key type	Input length	Output length	Comments
C_Encrypt	<name></name>	multiple of blocksize	same as input length	no final part
C_Decrypt	<name></name>	multiple of blocksize	same as input length	no final part
C_WrapKey	<name></name>	any	input length rounded up to multiple of blocksize	
C_UnwrapKey	<name></name>	any	determined by type of key being unwrapped or CKA VALUE LEN	

Table 69, General Block Cipher ECB: Key And Data Length

# 11.18.3. General block cipher CBC

Cipher <NAME> has a cipher-block chaining mode, "<NAME>-CBC", denoted CKM\_<NAME>\_CBC. It is a mechanism for single- and multiple-part encryption and decryption; key wrapping; and key unwrapping with <NAME>.

Chapdwd Page 203

It has a parameter, an initialization vector for cipher block chaining mode. The initialization vector has the same length as <NAME>'s blocksize.

Constraints on key types and the length of data are summarized in the following table:

Table 70, General Block Cipher CBC: Key And Data Length

Function	Key type	Input length	Output length	Comments
C_Encrypt	<name></name>	multiple of blocksize	same as input length	no final part
C_Decrypt	<name></name>	multiple of blocksize	same as input length	no final part
C_WrapKey	<name></name>	any	input length rounded up to multiple of blocksize	
C_UnwrapKey	<name></name>	any	determined by type of key being unwrapped or CKA_VALUE_LEN	

## 11.18.4. General block cipher CBC with PKCS padding

Cipher <NAME> has a cipher-block chaining mode with PKCS padding, "<NAME>-CBC with PKCS padding", denoted CKM\_<NAME>\_CBC\_PAD. It is a mechanism for single- and multiple-part encryption and decryption; key wrapping; and key unwrapping with <NAME>. All ciphertext is padded with PKCS padding.

It has a parameter, an initialization vector for cipher block chaining mode. The initialization vector has the same length as <NAME>'s blocksize.

The PKCS padding in this mechanism allows the length of the plaintext value to be recovered from the ciphertext value. Therefore, when unwrapping keys with this mechanism, no value should be specified for the CKA\_VALUE\_LEN attribute.

In addition to being able to wrap and unwrap secret keys, this mechanism can wrap and unwrap RSA, Diffie-Hellman, and DSA private keys (see Section 0 for details). The entries in Table 71 for data length constraints when wrapping and unwrapping keys do not apply to wrapping and unwrapping private keys.

Constraints on key types and the length of data are summarized in the following table:

C\_UnwrapKey

multiple of blocksize

between 1 and blocksize bytes

shorter than input length

**Function** Key type Input length **Output length** C\_Encrypt <NAME> any input length rounded up to multiple of blocksize <NAME> multiple of C\_Decrypt between 1 and blocksize bytes blocksize shorter than input length C\_WrapKey <NAME> any input length rounded up to

multiple of

blocksize

Table 71, General Block Cipher CBC with PKCS Padding: Key And Data Length

## 11.18.5. General-length general block cipher MAC

<NAME>

Cipher <NAME> has a general-length MACing mode, "General-length <NAME>-MAC", denoted **CKM\_<NAME>\_MAC\_GENERAL**. It is a mechanism for single- and multiple-part signatures and verification.

It has a parameter, a CK\_MAC\_GENERAL\_PARAMS, which specifies the size of the output.

The output bytes from this mechanism are taken from the start of the final cipher block produced in the MACing process.

Constraints on key types and the length of input and output data are summarized in the following table:

Table 72, General-length General Block Cipher MAC: Key And Data Length

Function	Key type	Data length	Signature length
C_Sign	<name></name>	any	0-blocksize, depending on parameters
C_Verify	<name></name>	any	0-blocksize, depending on parameters

### 11.18.6. General block cipher MAC

Cipher <NAME> has a MACing mechanism, "<NAME>-MAC", denoted CKM <NAME> MAC. This mechanism is special case of CKM\_<NAME>\_MAC\_GENERAL mechanism described in Section 0. It always produces an output of size half as large as <NAME>'s blocksize.

This mechanism has no parameters.

Constraints on key types and the length of data are summarized in the following table:

Chapdwd Page 205

Table 73, General Block Cipher MAC: Key And Data Length

Function	Key type	Data length	Signature length
C_Sign	<name></name>	any	[blocksize/2]
C_Verify	<name></name>	any	[blocksize/2]

## 11.19. Double-length DES mechanisms

### 11.19.1. Double-length DES key generation

The double-length DES key generation mechanism, denoted **CKM\_DES2\_KEY\_GEN**, is a key generation mechanism for double-length DES keys. The DES keys making up a double-length DES key both have their parity bits set properly, as specified in FIPS PUB 46-2.

It does not have a parameter.

The mechanism contributes the CKA\_CLASS, CKA\_KEY\_TYPE, and CKA\_VALUE attributes to the new key. Other attributes supported by the double-length DES key type (specifically, the flags indicating which functions the key supports) may be specified in the template for the key, or else are assigned default initial values.

Double-length DES keys can be used with all the same mechanisms as triple-DES keys: CKM\_DES\_ECB, CKM\_DES\_CBC, CKM\_DES\_CBC\_PAD, CKM\_DES\_MAC\_GENERAL, and CKM\_DES\_MAC (these mechanisms are described in templatized form in Section 0). Triple-DES encryption with a double-length DES key consists of three steps: encryption with the first DES key; decryption with the second DES key; and encryption with the first DES key.

When double-length DES keys are generated, it is token-dependent whether or not it is possible for either of the component DES keys to be "weak" or "semi-weak" keys.

### 11.20. SKIPJACK mechanism parameters

# ♦ CK\_SKIPJACK\_PRIVATE\_WRAP\_PARAMS; CK\_SKIPJACK\_PRIVATE\_WRAP\_PARAMS\_PTR

CK\_SKIPJACK\_PRIVATE\_WRAP\_PARAMS is a structure that provides the parameters to the CKM\_SKIPJACK\_PRIVATE\_WRAP mechanism. It is defined as follows:

```
typedef struct CK_SKIPJACK_PRIVATE_WRAP_PARAMS {
   CK_ULONG ulPasswordLen;
   CK_BYTE_PTR pPassword;
   CK_ULONG ulPublicDataLen;
   CK_BYTE_PTR pPublicData;
   CK_ULONG ulPandGLen;
   CK_ULONG ulPandGLen;
   CK_ULONG ulQLen;
   CK_ULONG ulRandomLen;
   CK_BYTE_PTR pRandomA;
```

```
CK_BYTE_PTR pPrimeP;
CK_BYTE_PTR pBaseG;
CK_BYTE_PTR pSubprimeQ;
} CK_SKIPJACK_PRIVATE_WRAP_PARAMS;
```

The fields of the structure have the following meanings:

ulPasswordLen length of the password *pPassword* pointer to the buffer which contains the user-supplied password ulPublicDataLen other party's key exchange public key size *pPublicData* pointer to other party's key exchange public key value ulPandGLen length of prime and base values ulQLen length of subprime value ulRandomLen size of random Ra, in bytes *pRandomA* pointer to Ra data pPrimeP pointer to Prime, p, value pBaseG pointer to Base, g, value

CK\_SKIPJACK\_PRIVATE\_WRAP\_PARAMS\_PTR is a pointer to a CK\_PRIVATE\_WRAP\_PARAMS.

pointer to Subprime, q, value

# ◆ CK\_SKIPJACK\_RELAYX\_PARAMS; CK\_SKIPJACK\_RELAYX\_PARAMS\_PTR

*pSubprimeQ* 

CK\_SKIPJACK\_RELAYX\_PARAMS is a structure that provides the parameters to the CKM\_SKIPJACK\_RELAYX mechanism. It is defined as follows:

```
typedef struct CK_SKIPJACK_RELAYX_PARAMS {
   CK_ULONG uloldWrappedXLen;
   CK_BYTE_PTR pOldWrappedX;
   CK_ULONG uloldPasswordLen;
   CK_BYTE_PTR pOldPassword;
   CK_ULONG uloldPublicDataLen;
   CK_BYTE_PTR pOldPublicData;
   CK_ULONG uloldRandomLen;
   CK_BYTE_PTR pOldRandomA;
   CK_ULONG uloldRandomA;
   CK_ULONG ulnewPasswordLen;
   CK_BYTE_PTR pNewPassword;
   CK_ULONG ulnewPublicDataLen;
   CK_BYTE_PTR pNewPublicData;
   CK_ULONG ulnewRandomLen;
```

Chapdwd Page 207

```
CK_BYTE_PTR pNewRandomA;
} CK_SKIPJACK_RELAYX_PARAMS;
```

The fields of the structure have the following meanings:

ulOldWrappedXLen length of old wrapped key in bytes

pOldWrappedX pointer to old wrapper key

ulOldPasswordLen length of the old password

pOldPassword pointer to the buffer which contains the old user-supplied

password

ulOldPublicDataLen old key exchange public key size

pOldPublicData pointer to old key exchange public key value

*ulOldRandomLen* size of old random Ra in bytes

pOldRandomA pointer to old Ra data

ulNewPasswordLen length of the new password

pNewPassword pointer to the buffer which contains the new user-supplied

password

ulNewPublicDataLen new key exchange public key size

pNewPublicData pointer to new key exchange public key value

ulNewRandomLen size of new random Ra in bytes

pNewRandomA pointer to new Ra data

CK\_SKIPJACK\_RELAYX\_PARAMS\_PTR is a pointer to a CK\_SKIPJACK\_RELAYX\_PARAMS.

### 11.21. SKIPJACK mechanisms

## 11.21.1. SKIPJACK key generation

The SKIPJACK key generation mechanism, denoted **CKM\_SKIPJACK\_KEY\_GEN**, is a key generation mechanism for SKIPJACK. The output of this mechanism is called a Message Encryption Key (MEK).

It does not have a parameter.

The mechanism contributes the CKA\_CLASS, CKA\_KEY\_TYPE, and CKA\_VALUE attributes to the new key.

### 11.21.2. SKIPJACK-ECB64

SKIPJACK-ECB64, denoted **CKM\_SKIPJACK\_ECB64**, is a mechanism for single- and multiple-part encryption and decryption with SKIPJACK in 64-bit electronic codebook mode as defined in FIPS PUB 185.

It has a parameter, a 24-byte initialization vector. During an encryption operation, this IV is set to some value generated by the token—in other words, the application cannot specify a particular IV when encrypting. It can, of course, specify a particular IV when decrypting.

Constraints on key types and the length of data are summarized in the following table:

Table 74, SKIPJACK-ECB64: Data and Length

Function	Key type	Input length	Output length	Comments
C_Encrypt	SKIPJACK	multiple of 8	same as input length	no final part
C_Decrypt	SKIPJACK	multiple of 8	same as input length	no final part

## 11.21.3. SKIPJACK-CBC64

SKIPJACK-CBC64, denoted **CKM\_SKIPJACK\_CBC64**, is a mechanism for single- and multiple-part encryption and decryption with SKIPJACK in 64-bit cipher-block chaining mode as defined in FIPS PUB 185.

It has a parameter, a 24-byte initialization vector. During an encryption operation, this IV is set to some value generated by the token—in other words, the application cannot specify a particular IV when encrypting. It can, of course, specify a particular IV when decrypting.

Constraints on key types and the length of data are summarized in the following table:

Table 75, SKIPJACK-CBC64: Data and Length

Function	Key type	Input length	Output length	Comments
C_Encrypt	SKIPJACK	multiple of 8	same as input length	no final part
C_Decrypt	SKIPJACK	multiple of 8	same as input length	no final part

### 11.21.4. SKIPJACK-OFB64

SKIPJACK-OFB64, denoted **CKM\_SKIPJACK\_OFB64**, is a mechanism for single- and multiple-part encryption and decryption with SKIPJACK in 64-bit output feedback mode as defined in FIPS PUB 185.

It has a parameter, a 24-byte initialization vector. During an encryption operation, this IV is set to some value generated by the token—in other words, the application cannot specify a particular IV when encrypting. It can, of course, specify a particular IV when decrypting.

Constraints on key types and the length of data are summarized in the following table:

Table 76, SKIPJACK-OFB64: Data and Length

Function	Key type	Input length	Output length	Comments
C_Encrypt	SKIPJACK	multiple of 8	same as input length	no final part
C_Decrypt	SKIPJACK	multiple of 8	same as input length	no final part

## 11.21.5. SKIPJACK-CFB64

SKIPJACK-CFB64, denoted **CKM\_SKIPJACK\_CFB64**, is a mechanism for single- and multiple-part encryption and decryption with SKIPJACK in 64-bit cipher feedback mode as defined in FIPS PUB 185.

It has a parameter, a 24-byte initialization vector. During an encryption operation, this IV is set to some value generated by the token—in other words, the application cannot specify a particular IV when encrypting. It can, of course, specify a particular IV when decrypting.

Constraints on key types and the length of data are summarized in the following table:

Table 77, SKIPJACK-CFB64: Data and Length

Function	Key type	Input length	Output length	Comments
C_Encrypt	SKIPJACK	multiple of 8	same as input length	no final part
C_Decrypt	SKIPJACK	multiple of 8	same as input length	no final part

# 11.21.6. SKIPJACK-CFB32

SKIPJACK-CFB32, denoted **CKM\_SKIPJACK\_CFB32**, is a mechanism for single- and multiple-part encryption and decryption with SKIPJACK in 32-bit cipher feedback mode as defined in FIPS PUB 185.

It has a parameter, a 24-byte initialization vector. During an encryption operation, this IV is set to some value generated by the token—in other words, the application cannot specify a particular IV when encrypting. It can, of course, specify a particular IV when decrypting.

Constraints on key types and the length of data are summarized in the following table:

Table 78, SKIPJACK-CFB32: Data and Length

Function	Key type	Input length	Output length	Comments
C_Encrypt	SKIPJACK	multiple of 4	same as input length	no final part
C_Decrypt	SKIPJACK	multiple of 4	same as input length	no final part

### 11.21.7. SKIPJACK-CFB16

SKIPJACK-CFB16, denoted CKM\_SKIPJACK\_CFB16, is a mechanism for single- and multiple-part encryption and decryption with SKIPJACK in 16-bit cipher feedback mode as defined in FIPS PUB 185.

It has a parameter, a 24-byte initialization vector. During an encryption operation, this IV is set to some value generated by the token—in other words, the application cannot specify a particular IV when encrypting. It can, of course, specify a particular IV when decrypting.

Constraints on key types and the length of data are summarized in the following table:

Table 79, SKIPJACK-CFB16: Data and Length

Function	Key type	Input length	Output length	Comments
C_Encrypt	SKIPJACK	multiple of 4	same as input length	no final part
C_Decrypt	SKIPJACK	multiple of 4	same as input length	no final part

## 11.21.8. SKIPJACK-CFB8

SKIPJACK-CFB8, denoted **CKM\_SKIPJACK\_CFB8**, is a mechanism for single- and multiple-part encryption and decryption with SKIPJACK in 8-bit cipher feedback mode as defined in FIPS PUB 185.

It has a parameter, a 24-byte initialization vector. During an encryption operation, this IV is set to some value generated by the token—in other words, the application cannot specify a particular IV when encrypting. It can, of course, specify a particular IV when decrypting.

Constraints on key types and the length of data are summarized in the following table:

Table 80, SKIPJACK-CFB8: Data and Length

Function	Key type	Input length	Output length	Comments
C_Encrypt	SKIPJACK	multiple of 4	same as input length	no final part
C_Decrypt	SKIPJACK	multiple of 4	same as input length	no final part

## 11.21.9. SKIPJACK-WRAP

The SKIPJACK-WRAP mechanism, denoted **CKM\_SKIPJACK\_WRAP**, is used to wrap and unwrap a secret key (MEK). It can wrap or unwrap SKIPJACK, BATON, and JUNIPER keys.

It does not have a parameter.

## 11.21.10. SKIPJACK-PRIVATE-WRAP

The SKIPJACK-PRIVATE-WRAP mechanism, denoted **CKM\_SKIPJACK\_PRIVATE\_WRAP**, is used to wrap and unwrap a private key. It can wrap KEA and DSA private keys.

It has a parameter, a CK\_SKIPJACK\_PRIVATE\_WRAP\_PARAMS structure.

### 11.21.11. SKIPJACK-RELAYX

The SKIPJACK-RELAYX mechanism, denoted **CKM\_SKIPJACK\_RELAYX**, is used with the **C\_WrapKey** function to "change the wrapping" on a private key which was wrapped with the SKIPJACK-PRIVATE-WRAP mechanism (see Section 0).

It has a parameter, a **CK\_SKIPJACK\_RELAYX\_PARAMS** structure.

Although the SKIPJACK-RELAYX mechanism is used with C\_WrapKey, it differs from other key-wrapping mechanisms. Other key-wrapping mechanisms take a key handle as one of the arguments to C\_WrapKey; however, for the SKIPJACK\_RELAYX mechanism, the [always invalid] value 0 should be passed as the key handle for C\_WrapKey, and the already-wrapped key should be passed in as part of the CK\_SKIPJACK\_RELAYX\_PARAMS structure.

#### 11.22. BATON mechanisms

# 11.22.1. BATON key generation

The BATON key generation mechanism, denoted **CKM\_BATON\_KEY\_GEN**, is a key generation mechanism for BATON. The output of this mechanism is called a Message Encryption Key (MEK).

It does not have a parameter.

This mechanism contributes the CKA\_CLASS, CKA\_KEY\_TYPE, and CKA\_VALUE attributes to the new key.

#### 11.22.2. BATON-ECB128

BATON-ECB128, denoted **CKM\_BATON\_ECB128**, is a mechanism for single- and multiple-part encryption and decryption with BATON in 128-bit electronic codebook mode.

It has a parameter, a 24-byte initialization vector. During an encryption operation, this IV is set to some value generated by the token—in other words, the application cannot specify a particular IV when encrypting. It can, of course, specify a particular IV when decrypting.

Constraints on key types and the length of data are summarized in the following table:

Table 81, BATON-ECB128: Data and Length

Function	Key type	Input length	Output length	Comments
C_Encrypt	BATON	multiple of 16	same as input length	no final part
C_Decrypt	BATON	multiple of 16	same as input length	no final part

#### 11.22.3. BATON-ECB96

BATON-ECB96, denoted **CKM\_BATON\_ECB96**, is a mechanism for single- and multiple-part encryption and decryption with BATON in 96-bit electronic codebook mode.

It has a parameter, a 24-byte initialization vector. During an encryption operation, this IV is set to some value generated by the token—in other words, the application cannot specify a particular IV when encrypting. It can, of course, specify a particular IV when decrypting.

Constraints on key types and the length of data are summarized in the following table:

Table 82, BATON-ECB96: Data and Length

Function	Key type	Input length	Output length	Comments
C_Encrypt	BATON	multiple of 12	same as input length	no final part
C_Decrypt	BATON	multiple of 12	same as input length	no final part

#### 11.22.4. BATON-CBC128

BATON-CBC128, denoted **CKM\_BATON\_CBC128**, is a mechanism for single- and multiple-part encryption and decryption with BATON in 128-bit cipher-block chaining mode.

It has a parameter, a 24-byte initialization vector. During an encryption operation, this IV is set to some value generated by the token—in other words, the application cannot specify a particular IV when encrypting. It can, of course, specify a particular IV when decrypting.

Constraints on key types and the length of data are summarized in the following table:

Table 83, BATON-CBC128: Data and Length

Function	Key type	Input length	Output length	Comments
C_Encrypt	BATON	multiple of 16	same as input length	no final part
C_Decrypt	BATON	multiple of 16	same as input length	no final part

#### 11.22.5. BATON-COUNTER

BATON-COUNTER, denoted **CKM\_BATON\_COUNTER**, is a mechanism for single- and multiple-part encryption and decryption with BATON in counter mode.

It has a parameter, a 24-byte initialization vector. During an encryption operation, this IV is set to some value generated by the token—in other words, the application cannot specify a particular IV when encrypting. It can, of course, specify a particular IV when decrypting.

Constraints on key types and the length of data are summarized in the following table:

Table 84, BATON-COUNTER: Data and Length

Function	Key type	Input length	Output length	Comments
C_Encrypt	BATON	multiple of 16	same as input length	no final part
C_Decrypt	BATON	multiple of 16	same as input length	no final part

#### 11.22.6. BATON-SHUFFLE

BATON-SHUFFLE, denoted **CKM\_BATON\_SHUFFLE**, is a mechanism for single- and multiple-part encryption and decryption with BATON in shuffle mode.

It has a parameter, a 24-byte initialization vector. During an encryption operation, this IV is set to some value generated by the token—in other words, the application cannot specify a particular IV when encrypting. It can, of course, specify a particular IV when decrypting.

Constraints on key types and the length of data are summarized in the following table:

Table 85, BATON-SHUFFLE: Data and Length

Function	Key type	Input length	Output length	Comments
C_Encrypt	BATON	multiple of 16	same as input length	no final part
C_Decrypt	BATON	multiple of 16	same as input length	no final part

#### **11.22.7. BATON WRAP**

The BATON wrap and unwrap mechanism, denoted **CKM\_BATON\_WRAP**, is a function used to wrap and unwrap a secret key (MEK). It can wrap and unwrap SKIPJACK, BATON, and JUNIPER keys.

It has no parameters.

When used to unwrap a key, this mechanism contributes the CKA\_CLASS, CKA\_KEY\_TYPE, and CKA\_VALUE attributes to it.

## 11.23. JUNIPER mechanisms

# 11.23.1. JUNIPER key generation

The JUNIPER key generation mechanism, denoted **CKM\_JUNIPER\_KEY\_GEN**, is a key generation mechanism for JUNIPER. The output of this mechanism is called a Message Encryption Key (MEK).

It does not have a parameter.

The mechanism contributes the CKA\_CLASS, CKA\_KEY\_TYPE, and CKA\_VALUE attributes to the new key.

### 11.23.2. **JUNIPER-ECB128**

JUNIPER-ECB128, denoted **CKM\_JUNIPER\_ECB128**, is a mechanism for single- and multiple-part encryption and decryption with JUNIPER in 128-bit electronic codebook mode.

It has a parameter, a 24-byte initialization vector. During an encryption operation, this IV is set to some value generated by the token—in other words, the application cannot specify a particular IV when encrypting. It can, of course, specify a particular IV when decrypting.

Constraints on key types and the length of data are summarized in the following table. For encryption and decryption, the input and output data (parts) may begin at the same location in memory.

Table 86, JUNIPER-ECB128: Data and Length

Function	Key type	Input length	Output length	Comments
C_Encrypt	JUNIPER	multiple of 16	same as input length	no final part
C_Decrypt	JUNIPER	multiple of 16	same as input length	no final part

## 11.23.3. **JUNIPER-CBC128**

JUNIPER-CBC128, denoted **CKM\_JUNIPER\_CBC128**, is a mechanism for single- and multiple-part encryption and decryption with JUNIPER in 128-bit cipher-block chaining mode.

It has a parameter, a 24-byte initialization vector. During an encryption operation, this IV is set to some value generated by the token—in other words, the application cannot specify a particular IV when encrypting. It can, of course, specify a particular IV when decrypting.

Constraints on key types and the length of data are summarized in the following table. For encryption and decryption, the input and output data (parts) may begin at the same location in memory.

Table 87, JUNIPER-CBC128: Data and Length

Function	Key type	Input length	Output length	Comments
C_Encrypt	JUNIPER	multiple of 16	same as input length	no final part
C_Decrypt	JUNIPER	multiple of 16	same as input length	no final part

#### 11.23.4. JUNIPER-COUNTER

JUNIPER COUNTER, denoted **CKM\_JUNIPER\_COUNTER**, is a mechanism for single- and multiple-part encryption and decryption with JUNIPER in counter mode.

It has a parameter, a 24-byte initialization vector. During an encryption operation, this IV is set to some value generated by the token—in other words, the application cannot specify a particular IV when encrypting. It can, of course, specify a particular IV when decrypting.

Constraints on key types and the length of data are summarized in the following table. For encryption and decryption, the input and output data (parts) may begin at the same location in memory.

Table 88, JUNIPER-COUNTER: Data and Length

Function	Key type	Input length	Output length	Comments
C_Encrypt	JUNIPER	multiple of 16	same as input length	no final part
C_Decrypt	JUNIPER	multiple of 16	same as input length	no final part

## 11.23.5. JUNIPER-SHUFFLE

JUNIPER-SHUFFLE, denoted **CKM\_JUNIPER\_SHUFFLE**, is a mechanism for single- and multiple-part encryption and decryption with JUNIPER in shuffle mode.

It has a parameter, a 24-byte initialization vector. During an encryption operation, this IV is set to some value generated by the token—in other words, the application cannot specify a particular IV when encrypting. It can, of course, specify a particular IV when decrypting.

Constraints on key types and the length of data are summarized in the following table. For encryption and decryption, the input and output data (parts) may begin at the same location in memory.

Table 89, JUNIPER-SHUFFLE: Data and Length

Function	Key type	Input length	Output length	Comments
C_Encrypt	JUNIPER	multiple of 16	same as input length	no final part
C_Decrypt	JUNIPER	multiple of 16	same as input length	no final part

## 11.23.6. JUNIPER WRAP

The JUNIPER wrap and unwrap mechanism, denoted **CKM\_JUNIPER\_WRAP**, is a function used to wrap and unwrap an MEK. It can wrap or unwrap SKIPJACK, BATON, and JUNIPER keys.

It has no parameters.

When used to unwrap a key, this mechanism contributes the CKA\_CLASS, CKA\_KEY\_TYPE, and CKA\_VALUE attributes to it.

#### 11.24. MD2 mechanisms

#### 11.24.1. MD2

The MD2 mechanism, denoted **CKM\_MD2**, is a mechanism for message digesting, following the MD2 message-digest algorithm defined in RFC 1319.

It does not have a parameter.

Constraints on the length of data are summarized in the following table:

Table 90, MD2: Data Length

Function	Data length	Digest length
C_Digest	any	16

## 11.24.2. General-length MD2-HMAC

The general-length MD2-HMAC mechanism, denoted **CKM\_MD2\_HMAC\_GENERAL**, is a mechanism for signatures and verification. It uses the HMAC construction, based on the MD2 hash function. The keys it uses are generic secret keys.

It has a parameter, a **CK\_MAC\_GENERAL\_PARAMS**, which holds the length in bytes of the desired output. This length should be in the range 0-16 (the output size of MD2 is 16 bytes). Signatures (MACs) produced by this mechanism will be taken from the start of the full 16-byte HMAC output.

Table 91, General-length MD2-HMAC: Key And Data Length

Function	Key type	Data length	Signature length
C_Sign	generic secret	any	0-16, depending on parameters
C_Verify	generic secret	any	0-16, depending on parameters

#### 11.24.3. MD2-HMAC

The MD2-HMAC mechanism, denoted **CKM\_MD2\_HMAC**, is a special case of the general-length MD2-HMAC mechanism in Section 0.

It has no parameter, and always produces an output of length 16.

### 11.24.4. MD2 key derivation

MD2 key derivation, denoted **CKM\_MD2\_KEY\_DERIVATION**, is a mechanism which provides the capability of deriving a secret key by digesting the value of another secret key with MD2.

The value of the base key is digested once, and the result is used to make the value of derived secret key.

- If no length or key type is provided in the template, then the key produced by this mechanism will be a generic secret key. Its length will be 16 bytes (the output size of MD2).
- If no key type is provided in the template, but a length is, then the key produced by this mechanism will be a generic secret key of the specified length.
- If no length was provided in the template, but a key type is, then that key type must have a well-defined length. If it does, then the key produced by this mechanism will be of the type specified in the template. If it doesn't, an error will be returned.

• If both a key type and a length are provided in the template, the length must be compatible with that key type. The key produced by this mechanism will be of the specified type and length.

If a DES, DES2, DES3, or CDMF key is derived with this mechanism, the parity bits of the key will be set properly.

If the requested type of key requires more than 16 bytes, an error is generated.

This mechanism has the following rules about key sensitivity and extractability:

- The CKA\_SENSITIVE and CKA\_EXTRACTABLE attributes in the template for the new key can both be specified to be either TRUE or FALSE. If omitted, these attributes each take on some default value.
- If the base key has its CKA\_ALWAYS\_SENSITIVE attribute set to FALSE, then the derived
  key will as well. If the base key has its CKA\_ALWAYS\_SENSITIVE attribute set to TRUE,
  then the derived key has its CKA\_ALWAYS\_SENSITIVE attribute set to the same value as
  its CKA\_SENSITIVE attribute.
- Similarly, if the base key has its CKA\_NEVER\_EXTRACTABLE attribute set to FALSE, then the derived key will, too. If the base key has its CKA\_NEVER\_EXTRACTABLE attribute set to TRUE, then the derived key has its CKA\_NEVER\_EXTRACTABLE attribute set to the *opposite* value from its CKA\_EXTRACTABLE attribute.

#### 11.25. MD5 mechanisms

#### 11.25.1. MD5

The MD5 mechanism, denoted **CKM\_MD5**, is a mechanism for message digesting, following the MD5 message-digest algorithm defined in RFC 1321.

It does not have a parameter.

Constraints on the length of input and output data are summarized in the following table. For single-part digesting, the data and the digest may begin at the same location in memory.

Table 92, MD5: Data Length

Function	Data length	Digest length
C_Digest	any	16

### 11.25.2. General-length MD5-HMAC

The general-length MD5-HMAC mechanism, denoted **CKM\_MD5\_HMAC\_GENERAL**, is a mechanism for signatures and verification. It uses the HMAC construction, based on the MD5 hash function. The keys it uses are generic secret keys.

It has a parameter, a **CK\_MAC\_GENERAL\_PARAMS**, which holds the length in bytes of the desired output. This length should be in the range 0-16 (the output size of MD5 is 16 bytes). Signatures (MACs) produced by this mechanism will be taken from the start of the full 16-byte HMAC output.

Table 93, General-length MD5-HMAC: Key And Data Length

Function	Key type	Data length	Signature length
C_Sign	generic secret	any	0-16, depending on parameters
C_Verify	generic secret	any	0-16, depending on parameters

#### 11.25.3. MD5-HMAC

The MD5-HMAC mechanism, denoted **CKM\_MD5\_HMAC**, is a special case of the general-length MD5-HMAC mechanism in Section 0.

It has no parameter, and always produces an output of length 16.

## 11.25.4. MD5 key derivation

MD5 key derivation, denoted **CKM\_MD5\_KEY\_DERIVATION**, is a mechanism which provides the capability of deriving a secret key by digesting the value of another secret key with MD5.

The value of the base key is digested once, and the result is used to make the value of derived secret key.

- If no length or key type is provided in the template, then the key produced by this mechanism will be a generic secret key. Its length will be 16 bytes (the output size of MD5).
- If no key type is provided in the template, but a length is, then the key produced by this mechanism will be a generic secret key of the specified length.
- If no length was provided in the template, but a key type is, then that key type must have a well-defined length. If it does, then the key produced by this mechanism will be of the type specified in the template. If it doesn't, an error will be returned.
- If both a key type and a length are provided in the template, the length must be compatible
  with that key type. The key produced by this mechanism will be of the specified type and
  length.

If a DES, DES2, DES3, or CDMF key is derived with this mechanism, the parity bits of the key will be set properly.

If the requested type of key requires more than 16 bytes, an error is generated.

• The CKA\_SENSITIVE and CKA\_EXTRACTABLE attributes in the template for the new key can both be specified to be either TRUE or FALSE. If omitted, these attributes each take on some default value.

- If the base key has its CKA\_ALWAYS\_SENSITIVE attribute set to FALSE, then the derived
  key will as well. If the base key has its CKA\_ALWAYS\_SENSITIVE attribute set to TRUE,
  then the derived key has its CKA\_ALWAYS\_SENSITIVE attribute set to the same value as
  its CKA\_SENSITIVE attribute.
- Similarly, if the base key has its CKA\_NEVER\_EXTRACTABLE attribute set to FALSE, then the derived key will, too. If the base key has its CKA\_NEVER\_EXTRACTABLE attribute set to TRUE, then the derived key has its CKA\_NEVER\_EXTRACTABLE attribute set to the *opposite* value from its CKA\_EXTRACTABLE attribute.

#### 11.26. SHA-1 mechanisms

#### 11.26.1. SHA-1

The SHA-1 mechanism, denoted **CKM\_SHA\_1**, is a mechanism for message digesting, following the Secure Hash Algorithm defined in FIPS PUB 180-1.

It does not have a parameter.

Constraints on the length of input and output data are summarized in the following table. For single-part digesting, the data and the digest may begin at the same location in memory.

Table 94, SHA-1: Data Length

Function	Input length	Digest length
C_Digest	any	20

#### 11.26.2. General-length SHA-1-HMAC

The general-length SHA-1-HMAC mechanism, denoted **CKM\_SHA\_1\_HMAC\_GENERAL**, is a mechanism for signatures and verification. It uses the HMAC construction, based on the SHA-1 hash function. The keys it uses are generic secret keys.

It has a parameter, a **CK\_MAC\_GENERAL\_PARAMS**, which holds the length in bytes of the desired output. This length should be in the range 0-20 (the output size of SHA-1 is 20 bytes). Signatures (MACs) produced by this mechanism will be taken from the start of the full 20-byte HMAC output.

Table 95, General-length SHA-1-HMAC: Key And Data Length

Function	Key type	Data length	Signature length
C_Sign	generic secret	any	0-20, depending on parameters
C_Verify	generic secret	any	0-20, depending on parameters

#### 11.26.3. SHA-1-HMAC

The SHA-1-HMAC mechanism, denoted **CKM\_SHA\_1\_HMAC**, is a special case of the general-length SHA-1-HMAC mechanism in Section 0.

It has no parameter, and always produces an output of length 20.

## 11.26.4. SHA-1 key derivation

SHA-1 key derivation, denoted **CKM\_SHA1\_KEY\_DERIVATION**, is a mechanism which provides the capability of deriving a secret key by digesting the value of another secret key with SHA-1.

The value of the base key is digested once, and the result is used to make the value of derived secret key.

- If no length or key type is provided in the template, then the key produced by this mechanism will be a generic secret key. Its length will be 20 bytes (the output size of SHA-1).
- If no key type is provided in the template, but a length is, then the key produced by this mechanism will be a generic secret key of the specified length.
- If no length was provided in the template, but a key type is, then that key type must have a well-defined length. If it does, then the key produced by this mechanism will be of the type specified in the template. If it doesn't, an error will be returned.
- If both a key type and a length are provided in the template, the length must be compatible with that key type. The key produced by this mechanism will be of the specified type and length.

If a DES, DES2, DES3, or CDMF key is derived with this mechanism, the parity bits of the key will be set properly.

If the requested type of key requires more than 20 bytes, an error is generated.

- The CKA\_SENSITIVE and CKA\_EXTRACTABLE attributes in the template for the new key can both be specified to be either TRUE or FALSE. If omitted, these attributes each take on some default value.
- If the base key has its **CKA\_ALWAYS\_SENSITIVE** attribute set to FALSE, then the derived key will as well. If the base key has its **CKA\_ALWAYS\_SENSITIVE** attribute set to TRUE,

then the derived key has its **CKA\_ALWAYS\_SENSITIVE** attribute set to the same value as its **CKA\_SENSITIVE** attribute.

• Similarly, if the base key has its CKA\_NEVER\_EXTRACTABLE attribute set to FALSE, then the derived key will, too. If the base key has its CKA\_NEVER\_EXTRACTABLE attribute set to TRUE, then the derived key has its CKA\_NEVER\_EXTRACTABLE attribute set to the *opposite* value from its CKA\_EXTRACTABLE attribute.

#### 11.27. FASTHASH mechanisms

#### 11.27.1. FASTHASH

The FASTHASH mechanism, denoted **CKM\_FASTHASH**, is a mechanism for message digesting, following the U. S. government's algorithm.

It does not have a parameter.

Constraints on the length of input and output data are summarized in the following table:

Table 96, FASTHASH: Data Length

Function	Input length	Digest length
C_Digest	any	40

### 11.28. Password-based encryption/authentication mechanism parameters

### ♦ CK\_PBE\_PARAMS; CK\_PBE\_PARAMS\_PTR

CK\_PBE\_PARAMS is a structure which provides all of the necessary information required by the CKM\_PBE mechanisms (see PKCS #5 and PKCS #12 for information on the PBE generation mechanisms) and the CKM\_PBA\_SHA1\_WITH\_SHA1\_HMAC mechanism. It is defined as follows:

```
typedef struct CK_PBE_PARAMS {
   CK_CHAR_PTR pInitVector;
   CK_CHAR_PTR pPassword;
   CK_ULONG ulPasswordLen;
   CK_CHAR_PTR pSalt;
   CK_ULONG ulSaltLen;
   CK_ULONG ulIteration;
} CK_PBE_PARAMS;
```

The fields of the structure have the following meanings:

pInitVector pointer to the location that receives the 8-byte initialization vector (IV), if an IV is required;

*pPassword* points to the password to be used in the PBE key generation;

ulPasswordLen length in bytes of the password information;

*pSalt* points to the salt to be used in the PBE key generation;

ulSaltLen length in bytes of the salt information;

*ullteration* number of iterations required for the generation.

CK\_PBE\_PARAMS\_PTR is a pointer to a CK\_PBE\_PARAMS.

## 11.29. PKCS #5 and PKCS #5-style password-based encryption mechanisms

The mechanisms in this section are for generating keys and IVs for performing password-based encryption. The method used to generate keys and IVs is specified in PKCS #5.

#### 11.29.1. MD2-PBE for DES-CBC

MD2-PBE for DES-CBC, denoted **CKM\_PBE\_MD2\_DES\_CBC**, is a mechanism used for generating a DES secret key and an IV from a password and a salt value by using the MD2 digest algorithm and an iteration count. This functionality is defined in PKCS#5.

It has a parameter, a **CK\_PBE\_PARAMS** structure. The parameter specifies the input information for the key generation process and the location of the application-supplied buffer which will receive the 8-byte IV generated by the mechanism.

#### 11.29.2. MD5-PBE for DES-CBC

MD5-PBE for DES-CBC, denoted **CKM\_PBE\_MD5\_DES\_CBC**, is a mechanism used for generating a DES secret key and an IV from a password and a salt value by using the MD5 digest algorithm and an iteration count. This functionality is defined in PKCS#5.

It has a parameter, a **CK\_PBE\_PARAMS** structure. The parameter specifies the input information for the key generation process and the location of the application-supplied buffer which will receive the 8-byte IV generated by the mechanism.

#### 11.29.3. MD5-PBE for CAST-CBC

MD5-PBE for CAST-CBC, denoted **CKM\_PBE\_MD5\_CAST\_CBC**, is a mechanism used for generating a CAST secret key and an IV from a password and a salt value by using the MD5 digest algorithm and an iteration count. This functionality is analogous to that defined in PKCS#5 for MD5 and DES.

It has a parameter, a **CK\_PBE\_PARAMS** structure. The parameter specifies the input information for the key generation process and the location of the application-supplied buffer which will receive the 8-byte IV generated by the mechanism.

The length of the CAST key generated by this mechanism may be specified in the supplied template; if it is not present in the template, it defaults to 8 bytes.

## 11.29.4. MD5-PBE for CAST3-CBC

MD5-PBE for CAST3-CBC, denoted **CKM\_PBE\_MD5\_CAST3\_CBC**, is a mechanism used for generating a CAST3 secret key and an IV from a password and a salt value by using the MD5 digest algorithm and an iteration count. This functionality is analogous to that defined in PKCS#5 for MD5 and DES.

It has a parameter, a **CK\_PBE\_PARAMS** structure. The parameter specifies the input information for the key generation process and the location of the application-supplied buffer which will receive the 8-byte IV generated by the mechanism.

The length of the CAST3 key generated by this mechanism may be specified in the supplied template; if it is not present in the template, it defaults to 8 bytes.

### 11.29.5. MD5-PBE for CAST128-CBC (CAST5-CBC)

MD5-PBE for CAST128-CBC (CAST5-CBC), denoted **CKM\_PBE\_MD5\_CAST128\_CBC** or **CKM\_PBE\_MD5\_CAST5\_CBC**, is a mechanism used for generating a CAST128 (CAST5) secret key and an IV from a password and a salt value by using the MD5 digest algorithm and an iteration count. This functionality is analogous to that defined in PKCS#5 for MD5 and DES.

It has a parameter, a **CK\_PBE\_PARAMS** structure. The parameter specifies the input information for the key generation process and the location of the application-supplied buffer which will receive the 8-byte IV generated by the mechanism.

The length of the CAST128 (CAST5) key generated by this mechanism may be specified in the supplied template; if it is not present in the template, it defaults to 8 bytes.

## 11.29.6. SHA-1-PBE for CAST128-CBC (CAST5-CBC)

SHA-1-PBE for CAST128-CBC (CAST5-CBC), denoted **CKM\_PBE\_SHA1\_CAST128\_CBC** or **CKM\_PBE\_SHA1\_CAST5\_CBC**, is a mechanism used for generating a CAST128 (CAST5) secret key and an IV from a password and a salt value by using the SHA-1 digest algorithm and an iteration count. This functionality is analogous to that defined in PKCS#5 for MD5 and DES.

It has a parameter, a **CK\_PBE\_PARAMS** structure. The parameter specifies the input information for the key generation process and the location of the application-supplied buffer which will receive the 8-byte IV generated by the mechanism.

The length of the CAST128 (CAST5) key generated by this mechanism may be specified in the supplied template; if it is not present in the template, it defaults to 8 bytes.

## 11.30. PKCS #12 password-based encryption/authentication mechanisms

The mechanisms in this section are for generating keys and IVs for performing password-based encryption or authentication. The method used to generate keys and IVs is based on a method that was specified in the original draft of PKCS #12.

We specify here a general method for producing various types of pseudo-random bits from a password, p; a string of salt bits, s; and an iteration count, c. The "type" of pseudo-random bits to be produced is identified by an identification byte, ID, the meaning of which will be discussed later.

Let H be a hash function built around a compression function  $f: \mathbb{Z}_2^u \cap \mathbb{Z}_2^v \otimes \mathbb{Z}_2^u$  (that is, H has a chaining variable and output of length u bits, and the message input to the compression function of H is v bits). For MD2 and MD5, u=128 and v=512; for SHA-1, u=160 and v=512.

We assume here that u and v are both multiples of 8, as are the lengths in bits of the password and salt strings and the number v of pseudo-random bits required. In addition, v and v are of course nonzero.

- 1. Construct a string, D (the "diversifier"), by concatenating v/8 copies of ID.
- 2. Concatenate copies of the salt together to create a string S of length  $v \cdot \lceil s/v \rceil$  bits (the final copy of the salt may be truncated to create S). Note that if the salt is the empty string, then so is S.
- 3. Concatenate copies of the password together to create a string P of length  $v \cdot \lceil p/v \rceil$  bits (the final copy of the password may be truncated to create P). Note that if the password is the empty string, then so is P.
- 4. Set  $I=S \mid P$  to be the concatenation of S and P.
- 5. Set  $j = \lceil n/u \rceil$ .
- 6. For i=1, 2, ..., j, do the following:
  - a) Set  $A_i$ =H<sup>c</sup>( $D \mid \mid I$ ), the c<sup>th</sup> hash of  $D \mid \mid I$ . That is, compute the hash of  $D \mid \mid I$ ; compute the hash of that hash; etc.; continue in this fashion until a total of c hashes have been computed, each on the result of the previous hash.
  - b) Concatenate copies of  $A_i$  to create a string B of length v bits (the final copy of  $A_i$  may be truncated to create B).
  - c) Treating I as a concatenation  $I_0$ ,  $I_1$ , ...,  $I_{k-1}$  of v-bit blocks, where k = |s/v| + |p/v|, modify I by setting  $I_j = (I_j + B + 1) \mod 2^v$  for each j. To perform this addition, treat each v-bit block as a binary number represented most-significant bit first.
- 7. Concatenate  $A_1$ ,  $A_2$ , ...,  $A_j$  together to form a pseudo-random bit string, A.
- 8. Use the first *n* bits of *A* as the output of this entire process.

When the password-based encryption mechanisms presented in this section are used to generate a key and IV (if needed) from a password, salt, and an iteration count, the above algorithm is used. To generate a key, the identifier byte *ID* is set to the value 1; to generate an IV, the identifier byte *ID* is set to the value 2.

When the password based authentication mechanism presented in this section is used to generate a key from a password, salt, and an iteration count, the above algorithm is used. The identifier byte *ID* is set to the value 3.

#### 11.30.1. SHA-1-PBE for 128-bit RC4

SHA-1-PBE for 128-bit RC4, denoted **CKM\_PBE\_SHA1\_RC4\_128**, is a mechanism used for generating a 128-bit RC4 secret key from a password and a salt value by using the SHA-1 digest algorithm and an iteration count. The method used to generate the key is described above on page 217.

It has a parameter, a **CK\_PBE\_PARAMS** structure. The parameter specifies the input information for the key generation process. The parameter also has a field to hold the location of an application-supplied buffer which will receive an IV; for this mechanism, the contents of this field are ignored, since RC4 does not require an IV.

The key produced by this mechanism will typically be used for performing password-based encryption.

#### 11.30.2. SHA-1-PBE for 40-bit RC4

SHA-1-PBE for 40-bit RC4, denoted **CKM\_PBE\_SHA1\_RC4\_40**, is a mechanism used for generating a 40-bit RC4 secret key from a password and a salt value by using the SHA-1 digest algorithm and an iteration count. The method used to generate the key is described above on page 217.

It has a parameter, a **CK\_PBE\_PARAMS** structure. The parameter specifies the input information for the key generation process. The parameter also has a field to hold the location of an application-supplied buffer which will receive an IV; for this mechanism, the contents of this field are ignored, since RC4 does not require an IV.

The key produced by this mechanism will typically be used for performing password-based encryption.

### 11.30.3. SHA-1-PBE for 3-key triple-DES-CBC

SHA-1-PBE for 3-key triple-DES-CBC, denoted **CKM\_PBE\_SHA1\_DES3\_EDE\_CBC**, is a mechanism used for generating a 3-key triple-DES secret key and IV from a password and a salt value by using the SHA-1 digest algorithm and an iteration count. The method used to generate the key and IV is described above on page 217. Each byte of the key produced will have its low-order bit adjusted, if necessary, so that a valid 3-key triple-DES key with proper parity bits is obtained.

It has a parameter, a **CK\_PBE\_PARAMS** structure. The parameter specifies the input information for the key generation process and the location of the application-supplied buffer which will receive the 8-byte IV generated by the mechanism.

The key and IV produced by this mechanism will typically be used for performing password-based encryption.

# 11.30.4. SHA-1-PBE for 2-key triple-DES-CBC

SHA-1-PBE for 2-key triple-DES-CBC, denoted **CKM\_PBE\_SHA1\_DES2\_EDE\_CBC**, is a mechanism used for generating a 2-key triple-DES secret key and IV from a password and a salt value by using the SHA-1 digest algorithm and an iteration count. The method used to generate the key and IV is described above on page 217. Each byte of the key produced will have its low-order bit adjusted, if necessary, so that a valid 2-key triple-DES key with proper parity bits is obtained.

It has a parameter, a CK\_PBE\_PARAMS structure. The parameter specifies the input information for the key generation process and the location of the application-supplied buffer which will receive the 8-byte IV generated by the mechanism.

The key and IV produced by this mechanism will typically be used for performing password-based encryption.

#### 11.30.5. SHA-1-PBE for 128-bit RC2-CBC

SHA-1-PBE for 128-bit RC2-CBC, denoted **CKM\_PBE\_SHA1\_RC2\_128\_CBC**, is a mechanism used for generating a 128-bit RC2 secret key and IV from a password and a salt value by using the SHA-1 digest algorithm and an iteration count. The method used to generate the key and IV is described above on page 217.

It has a parameter, a **CK\_PBE\_PARAMS** structure. The parameter specifies the input information for the key generation process and the location of the application-supplied buffer which will receive the 8-byte IV generated by the mechanism.

When the key and IV generated by this mechanism are used to encrypt or decrypt, the effective number of bits in the RC2 search space should be set to 128. This ensures compatibility with the ASN.1 Object Identifier pbeWithSHA1And128BitRC2-CBC.

The key and IV produced by this mechanism will typically be used for performing password-based encryption.

#### 11.30.6. SHA-1-PBE for 40-bit RC2-CBC

SHA-1-PBE for 40-bit RC2-CBC, denoted **CKM\_PBE\_SHA1\_RC2\_40\_CBC**, is a mechanism used for generating a 40-bit RC2 secret key and IV from a password and a salt value by using the SHA-1 digest algorithm and an iteration count. The method used to generate the key and IV is described above on page 217.

It has a parameter, a **CK\_PBE\_PARAMS** structure. The parameter specifies the input information for the key generation process and the location of the application-supplied buffer which will receive the 8-byte IV generated by the mechanism.

When the key and IV generated by this mechanism are used to encrypt or decrypt, the effective number of bits in the RC2 search space should be set to 40. This ensures compatibility with the ASN.1 Object Identifier pbeWithSHA1And40BitRC2-CBC.

The key and IV produced by this mechanism will typically be used for performing password-based encryption.

#### 11.30.7. SHA-1-PBA for SHA-1-HMAC

SHA-1-PBA for SHA-1-HMAC, denoted **CKM\_PBA\_SHA1\_WITH\_SHA1\_HMAC**, is a mechanism used for generating a 160-bit generic secret key from a password and a salt value by using the SHA-1 digest algorithm and an iteration count. The method used to generate the key is described above on page 217.

It has a parameter, a **CK\_PBE\_PARAMS** structure. The parameter specifies the input information for the key generation process. The parameter also has a field to hold the location of an application-supplied buffer which will receive an IV; for this mechanism, the contents of this field are ignored, since authentication with SHA-1-HMAC does not require an IV.

The key generated by this mechanism will typically be used for computing a SHA-1 HMAC to perform password-based authentication (not *password-based encryption*). At the time of this writing, this is primarily done to ensure the integrity of a PKCS #12 PDU.

### 11.31. SET mechanism parameters

◆ CK\_KEY\_WRAP\_SET\_OAEP\_PARAMS; CK\_KEY\_WRAP\_SET\_OAEP\_PARAMS\_PTR

CK\_KEY\_WRAP\_SET\_OAEP\_PARAMS is a structure that provides the parameters to the CKM\_KEY\_WRAP\_SET\_OAEP mechanism. It is defined as follows:

```
typedef struct CK_KEY_WRAP_SET_OAEP_PARAMS {
   CK_BYTE bBC;
   CK_BYTE_PTR pX;
   CK_ULONG ulXLen;
} CK_KEY_WRAP_SET_OAEP_PARAMS;
```

The fields of the structure have the following meanings:

```
bBC block contents byte
```

*pX* concatenation of hash of plaintext data (if present) and extra data (if present)

ulXLen length in bytes of concatenation of hash of plaintext data (if present) and extra data (if present). 0 if neither is present

CK\_KEY\_WRAP\_SET\_OAEP\_PARAMS\_PTR is a pointer to a CK\_KEY\_WRAP\_SET\_OAEP\_PARAMS.

#### 11.32. SET mechanisms

## 11.32.1. OAEP key wrapping for SET

The OAEP key wrapping for SET mechanism, denoted **CKM\_KEY\_WRAP\_SET\_OAEP**, is a mechanism for wrapping and unwrapping a DES key with an RSA key. The hash of some plaintext data and/or some extra data may optionally be wrapped together with the DES key. This mechanism is defined in the SET protocol specifications.

It takes a parameter, a **CK\_KEY\_WRAP\_SET\_OAEP\_PARAMS** structure. This structure holds the "Block Contents" byte of the data and the concatenation of the hash of plaintext data (if present) and the extra data to be wrapped (if present). If neither the hash nor the extra data is present, this is indicated by the *ulXLen* field having the value 0.

When this mechanism is used to unwrap a key, the concatenation of the hash of plaintext data (if present) and the extra data (if present) is returned following the convention described in Section 0 on producing output. Note that if the inputs to **C\_UnwrapKey** are such that the extra data is not returned (*e.g.*, the buffer supplied in the **CK\_KEY\_WRAP\_SET\_OAEP\_PARAMS** structure is NULL\_PTR), then the unwrapped key object will not be created, either.

Be aware that when this mechanism is used to unwrap a key, the bBC and pX fields of the parameter supplied to the mechanism may be modified.

If an application uses C\_UnwrapKey with CKM\_KEY\_WRAP\_SET\_OAEP, it may be preferable for it simply to allocate a 128-byte buffer for the concatenation of the hash of plaintext data and the extra data (this concatenation is never larger than 128 bytes), rather than calling C\_UnwrapKey twice. Each call of C\_UnwrapKey with CKM\_KEY\_WRAP\_SET\_OAEP requires an RSA decryption operation to be performed, and this computational overhead can be avoided by this means.

### 11.33. LYNKS mechanisms

## 11.33.1. LYNKS key wrapping

The LYNKS key wrapping mechanism, denoted **CKM\_WRAP\_LYNKS**, is a mechanism for wrapping and unwrapping secret keys with DES keys. It can wrap any 8-byte secret key, and it produces a 10-byte wrapped key, containing a cryptographic checksum.

It does not have a parameter.

To wrap a 8-byte secret key *K* with a DES key *W*, this mechanism performs the following steps:

- 1. Initialize two 16-bit integers,  $sum_1$  and  $sum_2$ , to 0.
- 2. Loop through the bytes of *K* from first to last.
  - 3. Set  $sum_1 = sum_1 + the$  key byte (treat the key byte as a number in the range 0-255).
  - 4. Set  $sum_2 = sum_2 + sum_1$ .
- 5. Encrypt *K* with *W* in ECB mode, obtaining an encrypted key, *E*.
- 6. Concatenate the last 6 bytes of *E* with *sum*<sub>2</sub>, representing *sum*<sub>2</sub> most-significant bit first. The result is an 8-byte block, *T*.
- 7. Encrypt T with W in ECB mode, obtaining an encrypted checksum, C.
- 8. Concatenate *E* with the last 2 bytes of *C* to obtain the wrapped key.

When unwrapping a key with this mechanism, if the cryptographic checksum does not check out properly, an error is returned. In addition, if a DES key or CDMF key is unwrapped with this mechanism, the parity bits on the wrapped key must be set appropriately. If they are not set properly, an error is returned.

### 11.34. SSL mechanism parameters

### ♦ CK\_SSL3\_RANDOM\_DATA

CK\_SSL3\_RANDOM\_DATA is a structure which provides information about the random data of a client and a server in an SSL context. This structure is used by both the CKM\_SSL3\_MASTER\_KEY\_DERIVE and the CKM\_SSL3\_KEY\_AND\_MAC\_DERIVE mechanisms. It is defined as follows:

```
typedef struct CK_SSL3_RANDOM_DATA {
   CK_BYTE_PTR pClientRandom;
   CK_ULONG ulClientRandomLen;
   CK_BYTE_PTR pServerRandom;
   CK_ULONG ulServerRandomLen;
} CK_SSL3_RANDOM_DATA;
```

The fields of the structure have the following meanings:

pClientRandom pointer to the client's random data

ulClientRandomLen length in bytes of the client's random data

*pServerRandom* pointer to the server's random data

ulServerRandomLen length in bytes of the server's random data

# ♦ CK\_SSL3\_MASTER\_KEY\_DERIVE\_PARAMS; CK\_SSL3\_MASTER\_KEY\_DERIVE\_PARAMS\_PTR

CK\_SSL3\_MASTER\_KEY\_DERIVE\_PARAMS is a structure that provides the parameters to the CKM\_SSL3\_MASTER\_KEY\_DERIVE mechanism. It is defined as follows:

```
typedef struct CK_SSL3_MASTER_KEY_DERIVE_PARAMS {
   CK_SSL3_RANDOM_DATA RandomInfo;
   CK_VERSION_PTR pVersion;
} CK_SSL3_MASTER_KEY_DERIVE_PARAMS;
```

The fields of the structure have the following meanings:

RandomInfo client's and server's random data information.

pVersion pointer to a CK\_VERSION structure which receives the

SSL protocol version information

CK\_SSL3\_MASTER\_KEY\_DERIVE\_PARAMS\_PTR is a pointer to a CK\_SSL3\_MASTER\_KEY\_DERIVE\_PARAMS.

### CK\_SSL3\_KEY\_MAT\_OUT; CK\_SSL3\_KEY\_MAT\_OUT\_PTR

CK\_SSL3\_KEY\_MAT\_OUT is a structure that contains the resulting key handles and initialization vectors after performing a C\_DeriveKey function with the CKM SSL3 KEY AND MAC DERIVE mechanism. It is defined as follows:

```
typedef struct CK_SSL3_KEY_MAT_OUT {
   CK_OBJECT_HANDLE hClientMacSecret;
   CK_OBJECT_HANDLE hServerMacSecret;
   CK_OBJECT_HANDLE hClientKey;
   CK_OBJECT_HANDLE hServerKey;
   CK_BYTE_PTR pIVClient;
   CK_BYTE_PTR pIVServer;
} CK_SSL3_KEY_MAT_OUT;
```

The fields of the structure have the following meanings:

hClientMacSecret key handle for the resulting Client MAC Secret key
 hServerMacSecret key handle for the resulting Server MAC Secret key
 hClientKey key handle for the resulting Client Secret key
 hServerKey key handle for the resulting Server Secret key
 pIVClient pointer to a location which receives the initialization vector (IV) created for the client (if any)
 pIVServer pointer to a location which receives the initialization vector (IV) created for the server (if any)

CK SSL3 KEY MAT OUT PTR is a pointer to a CK SSL3 KEY MAT OUT.

### ◆ CK\_SSL3\_KEY\_MAT\_PARAMS; CK\_SSL3\_KEY\_MAT\_PARAMS\_PTR

CK\_SSL3\_KEY\_MAT\_PARAMS is a structure that provides the parameters to the CKM\_SSL3\_KEY\_AND\_MAC\_DERIVE mechanism. It is defined as follows:

```
typedef struct CK_SSL3_KEY_MAT_PARAMS {
   CK_ULONG ulMacSizeInBits;
   CK_ULONG ulKeySizeInBits;
   CK_ULONG ulIVSizeInBits;
   CK_BBOOL blsExport;
   CK_SSL3_RANDOM_DATA RandomInfo;
   CK_SSL3_KEY_MAT_OUT_PTR pReturnedKeyMaterial;
} CK_SSL3_KEY_MAT_PARAMS;
```

The fields of the structure have the following meanings:

ulMacSizeInBits the length (in bits) of the MACing keys agreed upon during

the protocol handshake phase

ulKeySizeInBits the length (in bits) of the secret keys agreed upon during

the protocol handshake phase

ulIVSizeInBits the length (in bits) of the IV agreed upon during the

protocol handshake phase. If no IV is required, the length

should be set to 0

blsExport a Boolean value which indicates whether the keys have to

be derived for an export version of the protocol

RandomInfo client's and server's random data information.

pReturnedKeyMaterial points to a CK\_SSL3\_KEY\_MAT\_OUT structures which

receives the handles for the keys generated and the IVs

CK\_SSL3\_KEY\_MAT\_PARAMS\_PTR is a pointer to a CK\_SSL3\_KEY\_MAT\_PARAMS.

#### 11.35. SSL mechanisms

### 11.35.1. Pre\_master key generation

Pre\_master key generation in SSL 3.0, denoted **CKM\_SSL3\_PRE\_MASTER\_KEY\_GEN**, is a mechanism which generates a 48-byte generic secret key. It is used to produce the "pre\_master" key used in SSL version 3.0.

It has one parameter, a **CK\_VERSION** structure, which provides the client's SSL version number.

The mechanism contributes the CKA\_CLASS, CKA\_KEY\_TYPE, and CKA\_VALUE attributes to the new key (as well as the CKA\_VALUE\_LEN attribute, if it is not supplied in the template). Other attributes may be specified in the template, or else are assigned default values.

The template sent along with this mechanism during a C\_GenerateKey call may indicate that the object class is CKO\_SECRET\_KEY, the key type is CKK\_GENERIC\_SECRET, and the CKA\_VALUE\_LEN attribute has value 48. However, since these facts are all implicit in the mechanism, there is no need to specify any of them.

For this mechanism, the ulMinKeySize and ulMaxKeySize fields of the CK\_MECHANISM\_INFO structure both indicate 48 bytes.

### 11.35.2. Master key derivation

Master key derivation in SSL 3.0, denoted **CKM\_SSL3\_MASTER\_KEY\_DERIVE**, is a mechanism used to derive one 48-byte generic secret key from another 48-byte generic secret key. It is used to produce the "master\_secret" key used in the SSL protocol from the "pre\_master" key. This mechanism returns the value of the client version which is built into the "pre\_master" key as well as a handle to the derived "master\_secret" key.

It has a parameter, a CK\_SSL3\_MASTER\_KEY\_DERIVE\_PARAMS structure, which allows for the passing of random data to the token as well as the returning of the protocol version number which is part of the pre-master key. This structure is defined in Section 0.

The mechanism contributes the CKA\_CLASS, CKA\_KEY\_TYPE, and CKA\_VALUE attributes to the new key (as well as the CKA\_VALUE\_LEN attribute, if it is not supplied in the template). Other attributes may be specified in the template, or else are assigned default values.

The template sent along with this mechanism during a C\_GenerateKey call may indicate that the object class is CKO\_SECRET\_KEY, the key type is CKK\_GENERIC\_SECRET, and the CKA\_VALUE\_LEN attribute has value 48. However, since these facts are all implicit in the mechanism, there is no need to specify any of them.

This mechanism has the following rules about key sensitivity and extractability:

- The CKA\_SENSITIVE and CKA\_EXTRACTABLE attributes in the template for the new key can both be specified to be either TRUE or FALSE. If omitted, these attributes each take on some default value.
- If the base key has its CKA\_ALWAYS\_SENSITIVE attribute set to FALSE, then the derived
  key will as well. If the base key has its CKA\_ALWAYS\_SENSITIVE attribute set to TRUE,
  then the derived key has its CKA\_ALWAYS\_SENSITIVE attribute set to the same value as
  its CKA\_SENSITIVE attribute.
- Similarly, if the base key has its CKA\_NEVER\_EXTRACTABLE attribute set to FALSE, then the derived key will, too. If the base key has its CKA\_NEVER\_EXTRACTABLE attribute set to TRUE, then the derived key has its CKA\_NEVER\_EXTRACTABLE attribute set to the *opposite* value from its CKA\_EXTRACTABLE attribute.

For this mechanism, the ulMinKeySize and ulMaxKeySize fields of the CK\_MECHANISM\_INFO structure both indicate 48 bytes.

Chapdwd Page 233

Note that the **CK\_VERSION** structure pointed to by the **CK\_SSL3\_MASTER\_KEY\_DERIVE\_PARAMS** structure's *pVersion* field will be modified by the **C\_DeriveKey** call. In particular, when the call returns, this structure will hold the SSL version associated with the supplied pre\_master key.

## 11.35.3. Key and MAC derivation

Key, MAC and IV derivation in SSL 3.0, denoted **CKM\_SSL3\_KEY\_AND\_MAC\_DERIVE**, is a mechanism is used to derive the appropriate cryptographic keying material used by a "CipherSuite" from the "master\_secret" key and random data. This mechanism returns the key handles for the keys generated in the process, as well as the IVs created.

It has a parameter, a **CK\_SSL3\_KEY\_MAT\_PARAMS** structure, which allows for the passing of random data as well as the characteristic of the cryptographic material for the given CipherSuite and a pointer to a structure which receives the handles and IVs which were generated. This structure is defined in Section 0.

This mechanism contributes to the creation of four distinct keys on the token and returns two IVs (if IVs are requested by the caller) back to the caller. The keys are all given an object class of CKO\_SECRET\_KEY.

The two MACing keys ("client\_write\_MAC\_secret" and "server\_write\_MAC\_secret") are always given a type of **CKK\_GENERIC\_SECRET**. They are flagged as valid for signing, verification, and derivation operations.

The other two keys ("client\_write\_key" and "server\_write\_key") are typed according to information found in the template sent along with this mechanism during a C\_DeriveKey function call. By default, they are flagged as valid for encryption, decryption, and derivation operations.

IVs will be generated and returned if the *ullVSizeInBits* field of the CK\_SSL\_KEY\_MAT\_PARAMS field has a nonzero value. If they are generated, their length in bits will agree with the value in the *ullVSizeInBits* field.

All four keys inherit the values of the CKA\_SENSITIVE, CKA\_ALWAYS\_SENSITIVE, CKA\_EXTRACTABLE, and CKA\_NEVER\_EXTRACTABLE attributes from the base key. The template provided to C\_DeriveKey may not specify values for any of these attributes which differ from those held by the base key.

Note that the CK\_SSL3\_KEY\_MAT\_OUT structure pointed to by the CK\_SSL3\_KEY\_MAT\_PARAMS structure's <code>pReturnedKeyMaterial</code> field will by modified by the C\_DeriveKey call. In particular, the four key handle fields in the CK\_SSL3\_KEY\_MAT\_OUT structure will be modified to hold handles to the newly-created keys; in addition, the buffers pointed to by the CK\_SSL3\_KEY\_MAT\_OUT structure's <code>pIVClient</code> and <code>pIVServer</code> fields will have IVs returned in them (if IVs are requested by the caller). Therefore, these two fields must point to buffers with sufficient space to hold any IVs that will be returned.

This mechanism departs from the other key derivation mechanisms in Cryptoki in its returned information. For most key-derivation mechanisms, C\_DeriveKey returns a single key handle as a result of a successful completion. However, since the CKM\_SSL3\_KEY\_AND\_MAC\_DERIVE mechanism returns all of its key handles in the CK\_SSL3\_KEY\_MAT\_OUT structure pointed to

by the CK\_SSL3\_KEY\_MAT\_PARAMS structure specified as the mechanism parameter, the parameter *phKey* passed to C\_DeriveKey is unnecessary, and should be a NULL\_PTR.

If a call to **C\_DeriveKey** with this mechanism fails, then *none* of the four keys will be created on the token.

## 11.35.4. MD5 MACing in SSL 3.0

MD5 MACing in SSL3.0, denoted **CKM\_SSL3\_MD5\_MAC**, is a mechanism for single- and multiple-part signatures (data authentication) and verification using MD5, based on the SSL 3.0 protocol. This technique is very similar to the HMAC technique.

It has a parameter, a **CK\_MAC\_GENERAL\_PARAMS**, which specifies the length in bytes of the signatures produced by this mechanism.

Constraints on key types and the length of input and output data are summarized in the following table:

Table 97, MD5 MACing in SSL 3.0: Key And Data Length

Function	Key type	Data length	Signature length
C_Sign	generic secret	any	4-8, depending on parameters
C_Verify	generic secret	any	4-8, depending on parameters

For this mechanism, the *ulMinKeySize* and *ulMaxKeySize* fields of the **CK\_MECHANISM\_INFO** structure specify the supported range of generic secret key sizes, in bits.

## 11.35.5. SHA-1 MACing in SSL 3.0

SHA-1 MACing in SSL3.0, denoted **CKM\_SSL3\_SHA1\_MAC**, is a mechanism for single- and multiple-part signatures (data authentication) and verification using SHA-1, based on the SSL 3.0 protocol. This technique is very similar to the HMAC technique.

It has a parameter, a **CK\_MAC\_GENERAL\_PARAMS**, which specifies the length in bytes of the signatures produced by this mechanism.

Constraints on key types and the length of input and output data are summarized in the following table:

Chapdwd Page 235

Table 98, SHA-1	MACing in	SSL 3.0: Kev	And Data Length
,		,	

Function	Key type	Data length	Signature length
C_Sign	generic secret	any	4-8, depending on parameters
C_Verify	generic secret	any	4-8, depending on parameters

For this mechanism, the *ulMinKeySize* and *ulMaxKeySize* fields of the **CK\_MECHANISM\_INFO** structure specify the supported range of generic secret key sizes, in bits.

## 11.36. Parameters for miscellaneous simple key derivation mechanisms

# ♦ CK\_KEY\_DERIVATION\_STRING\_DATA; CK\_KEY\_DERIVATION\_STRING\_DATA\_PTR

CK\_KEY\_DERIVATION\_STRING\_DATA is a structure that holds a pointer to a byte string and the byte string's length. It provides the parameters for the CKM\_CONCATENATE\_BASE\_AND\_DATA, CKM\_CONCATENATE\_DATA\_AND\_BASE, and CKM\_XOR\_BASE\_AND\_DATA mechanisms. It is defined as follows:

```
typedef struct CK_KEY_DERIVATION_STRING_DATA {
   CK_BYTE_PTR pData;
   CK_ULONG ullen;
} CK_KEY_DERIVATION_STRING_DATA;
```

The fields of the structure have the following meanings:

ulLen

*pData* pointer to the byte string

CK\_KEY\_DERIVATION\_STRING\_DATA\_PTR is a pointer to a CK\_KEY\_DERIVATION\_STRING\_DATA.

length of the byte string

#### CK\_EXTRACT\_PARAMS; CK\_EXTRACT\_PARAMS\_PTR

**CK\_KEY\_EXTRACT\_PARAMS** provides the parameter to the **CKM\_EXTRACT\_KEY\_FROM\_KEY** mechanism. It specifies which bit of the base key should be used as the first bit of the derived key. It is defined as follows:

```
typedef CK_ULONG CK_EXTRACT_PARAMS;
```

CK\_EXTRACT\_PARAMS\_PTR is a pointer to a CK\_EXTRACT\_PARAMS.

### 11.37. Miscellaneous simple key derivation mechanisms

## 11.37.1. Concatenation of a base key and another key

This mechanism, denoted CKM\_CONCATENATE\_BASE\_AND\_KEY, derives a secret key from the concatenation of two existing secret keys. The two keys are specified by handles; the values of the keys specified are concatenated together in a buffer.

This mechanism takes a parameter, a **CK\_OBJECT\_HANDLE**. This handle produces the key value information which is appended to the end of the base key's value information (the base key is the key whose handle is supplied as an argument to **C\_DeriveKey**).

For example, if the value of the base key is 0x01234567, and the value of the other key is 0x89ABCDEF, then the value of the derived key will be taken from a buffer containing the string 0x0123456789ABCDEF.

- If no length or key type is provided in the template, then the key produced by this mechanism will be a generic secret key. Its length will be equal to the sum of the lengths of the values of the two original keys.
- If no key type is provided in the template, but a length is, then the key produced by this mechanism will be a generic secret key of the specified length.
- If no length is provided in the template, but a key type is, then that key type must have a well-defined length. If it does, then the key produced by this mechanism will be of the type specified in the template. If it doesn't, an error will be returned.
- If both a key type and a length are provided in the template, the length must be compatible
  with that key type. The key produced by this mechanism will be of the specified type and
  length.

If a DES, DES2, DES3, or CDMF key is derived with this mechanism, the parity bits of the key will be set properly.

If the requested type of key requires more bytes than are available by concatenating the two original keys' values, an error is generated.

- If either of the two original keys has its **CKA\_SENSITIVE** attribute set to TRUE, so does the derived key. If not, then the derived key's **CKA\_SENSITIVE** attribute is set either from the supplied template or from a default value.
- Similarly, if either of the two original keys has its **CKA\_EXTRACTABLE** attribute set to FALSE, so does the derived key. If not, then the derived key's **CKA\_EXTRACTABLE** attribute is set either from the supplied template or from a default value.
- The derived key's **CKA\_ALWAYS\_SENSITIVE** attribute is set to TRUE if and only if both of the original keys have their **CKA\_ALWAYS\_SENSITIVE** attributes set to TRUE.

Chapdwd Page 237

• Similarly, the derived key's **CKA\_NEVER\_EXTRACTABLE** attribute is set to TRUE if and only if both of the original keys have their **CKA\_NEVER\_EXTRACTABLE** attributes set to TRUE.

## 11.37.2. Concatenation of a base key and data

This mechanism, denoted **CKM\_CONCATENATE\_BASE\_AND\_DATA**, derives a secret key by concatenating data onto the end of a specified secret key.

This mechanism takes a parameter, a CK\_KEY\_DERIVATION\_STRING\_DATA structure, which specifies the length and value of the data which will be appended to the base key to derive another key.

For example, if the value of the base key is 0x01234567, and the value of the data is 0x89ABCDEF, then the value of the derived key will be taken from a buffer containing the string 0x0123456789ABCDEF.

- If no length or key type is provided in the template, then the key produced by this mechanism will be a generic secret key. Its length will be equal to the sum of the lengths of the value of the original key and the data.
- If no key type is provided in the template, but a length is, then the key produced by this mechanism will be a generic secret key of the specified length.
- If no length is provided in the template, but a key type is, then that key type must have a well-defined length. If it does, then the key produced by this mechanism will be of the type specified in the template. If it doesn't, an error will be returned.
- If both a key type and a length are provided in the template, the length must be compatible with that key type. The key produced by this mechanism will be of the specified type and length.

If a DES, DES2, DES3, or CDMF key is derived with this mechanism, the parity bits of the key will be set properly.

If the requested type of key requires more bytes than are available by concatenating the original key's value and the data, an error is generated.

- If the base key has its **CKA\_SENSITIVE** attribute set to TRUE, so does the derived key. If not, then the derived key's **CKA\_SENSITIVE** attribute is set either from the supplied template or from a default value.
- Similarly, if the base key has its **CKA\_EXTRACTABLE** attribute set to FALSE, so does the derived key. If not, then the derived key's **CKA\_EXTRACTABLE** attribute is set either from the supplied template or from a default value.
- The derived key's **CKA\_ALWAYS\_SENSITIVE** attribute is set to TRUE if and only if the base key has its **CKA\_ALWAYS\_SENSITIVE** attribute set to TRUE.

• Similarly, the derived key's **CKA\_NEVER\_EXTRACTABLE** attribute is set to TRUE if and only if the base key has its **CKA\_NEVER\_EXTRACTABLE** attribute set to TRUE.

### 11.37.3. Concatenation of data and a base key

This mechanism, denoted **CKM\_CONCATENATE\_DATA\_AND\_BASE**, derives a secret key by prepending data to the start of a specified secret key.

This mechanism takes a parameter, a **CK\_KEY\_DERIVATION\_STRING\_DATA** structure, which specifies the length and value of the data which will be prepended to the base key to derive another key.

For example, if the value of the base key is 0x01234567, and the value of the data is 0x89ABCDEF, then the value of the derived key will be taken from a buffer containing the string 0x89ABCDEF01234567.

- If no length or key type is provided in the template, then the key produced by this mechanism will be a generic secret key. Its length will be equal to the sum of the lengths of the data and the value of the original key.
- If no key type is provided in the template, but a length is, then the key produced by this mechanism will be a generic secret key of the specified length.
- If no length is provided in the template, but a key type is, then that key type must have a well-defined length. If it does, then the key produced by this mechanism will be of the type specified in the template. If it doesn't, an error will be returned.
- If both a key type and a length are provided in the template, the length must be compatible with that key type. The key produced by this mechanism will be of the specified type and length.

If a DES, DES2, DES3, or CDMF key is derived with this mechanism, the parity bits of the key will be set properly.

If the requested type of key requires more bytes than are available by concatenating the data and the original key's value, an error is generated.

- If the base key has its CKA\_SENSITIVE attribute set to TRUE, so does the derived key. If not, then the derived key's CKA\_SENSITIVE attribute is set either from the supplied template or from a default value.
- Similarly, if the base key has its CKA\_EXTRACTABLE attribute set to FALSE, so does the derived key. If not, then the derived key's CKA\_EXTRACTABLE attribute is set either from the supplied template or from a default value.
- The derived key's **CKA\_ALWAYS\_SENSITIVE** attribute is set to TRUE if and only if the base key has its **CKA\_ALWAYS\_SENSITIVE** attribute set to TRUE.

Chapdwd Page 239

• Similarly, the derived key's **CKA\_NEVER\_EXTRACTABLE** attribute is set to TRUE if and only if the base key has its **CKA\_NEVER\_EXTRACTABLE** attribute set to TRUE.

### 11.37.4. XORing of a key and data

XORing key derivation, denoted CKM\_XOR\_BASE\_AND\_DATA, is a mechanism which provides the capability of deriving a secret key by performing a bit XORing of a key pointed to by a base key handle and some data.

This mechanism takes a parameter, a **CK\_KEY\_DERIVATION\_STRING\_DATA** structure, which specifies the data with which to XOR the original key's value.

For example, if the value of the base key is 0x01234567, and the value of the data is 0x89ABCDEF, then the value of the derived key will be taken from a buffer containing the string 0x888888888.

- If no length or key type is provided in the template, then the key produced by this mechanism will be a generic secret key. Its length will be equal to the minimum of the lengths of the data and the value of the original key.
- If no key type is provided in the template, but a length is, then the key produced by this mechanism will be a generic secret key of the specified length.
- If no length is provided in the template, but a key type is, then that key type must have a well-defined length. If it does, then the key produced by this mechanism will be of the type specified in the template. If it doesn't, an error will be returned.
- If both a key type and a length are provided in the template, the length must be compatible with that key type. The key produced by this mechanism will be of the specified type and length.

If a DES, DES2, DES3, or CDMF key is derived with this mechanism, the parity bits of the key will be set properly.

If the requested type of key requires more bytes than are available by taking the shorter of the data and the original key's value, an error is generated.

This mechanism has the following rules about key sensitivity and extractability:

- If the base key has its **CKA\_SENSITIVE** attribute set to TRUE, so does the derived key. If not, then the derived key's **CKA\_SENSITIVE** attribute is set either from the supplied template or from a default value.
- Similarly, if the base key has its **CKA\_EXTRACTABLE** attribute set to FALSE, so does the derived key. If not, then the derived key's **CKA\_EXTRACTABLE** attribute is set either from the supplied template or from a default value.
- The derived key's **CKA\_ALWAYS\_SENSITIVE** attribute is set to TRUE if and only if the base key has its **CKA\_ALWAYS\_SENSITIVE** attribute set to TRUE.

• Similarly, the derived key's **CKA\_NEVER\_EXTRACTABLE** attribute is set to TRUE if and only if the base key has its **CKA\_NEVER\_EXTRACTABLE** attribute set to TRUE.

#### 11.37.5. Extraction of one key from another key

Extraction of one key from another key, denoted **CKM\_EXTRACT\_KEY\_FROM\_KEY**, is a mechanism which provides the capability of creating one secret key from the bits of another secret key.

This mechanism has a parameter, a **CK\_EXTRACT\_PARAMS**, which specifies which bit of the original key should be used as the first bit of the newly-derived key.

We give an example of how this mechanism works. Suppose a token has a secret key with the 4-byte value 0x329F84A9. We will derive a 2-byte secret key from this key, starting at bit position 21 (*i.e.*, the value of the parameter to the CKM\_EXTRACT\_KEY\_FROM\_KEY mechanism is 21).

- 1. We write the key's value in binary: 0011 0010 1001 1111 1000 0100 1010 1001. We regard this binary string as holding the 32 bits of the key, labelled as  $b_0$ ,  $b_1$ , ...,  $b_{31}$ .
- 2. We then extract 16 consecutive bits (*i.e.*, 2 bytes) from this binary string, starting at bit  $b_{21}$ . We obtain the binary string 1001 0101 0010 0110.
- 3. The value of the new key is thus 0x9526.

Note that when constructing the value of the derived key, it is permissible to wrap around the end of the binary string representing the original key's value.

If the original key used in this process is sensitive, then the derived key must also be sensitive for the derivation to succeed.

- If no length or key type is provided in the template, then an error will be returned.
- If no key type is provided in the template, but a length is, then the key produced by this mechanism will be a generic secret key of the specified length.
- If no length is provided in the template, but a key type is, then that key type must have a well-defined length. If it does, then the key produced by this mechanism will be of the type specified in the template. If it doesn't, an error will be returned.
- If both a key type and a length are provided in the template, the length must be compatible with that key type. The key produced by this mechanism will be of the specified type and length.

If a DES, DES2, DES3, or CDMF key is derived with this mechanism, the parity bits of the key will be set properly.

If the requested type of key requires more bytes than the original key has, an error is generated.

This mechanism has the following rules about key sensitivity and extractability:

CHAPDWD Page 241

• If the base key has its **CKA\_SENSITIVE** attribute set to TRUE, so does the derived key. If not, then the derived key's **CKA\_SENSITIVE** attribute is set either from the supplied template or from a default value.

- Similarly, if the base key has its **CKA\_EXTRACTABLE** attribute set to FALSE, so does the derived key. If not, then the derived key's **CKA\_EXTRACTABLE** attribute is set either from the supplied template or from a default value.
- The derived key's **CKA\_ALWAYS\_SENSITIVE** attribute is set to TRUE if and only if the base key has its **CKA\_ALWAYS\_SENSITIVE** attribute set to TRUE.
- Similarly, the derived key's **CKA\_NEVER\_EXTRACTABLE** attribute is set to TRUE if and only if the base key has its **CKA\_NEVER\_EXTRACTABLE** attribute set to TRUE.

### 12. Cryptoki tips and reminders

In this section, we clarify, review, and/or emphasize a few odds and ends about how Cryptoki works.

### 12.1. Operations, sessions, and threads

In Cryptoki, there are several different types of operations which can be "active" in a session. An active operation is essentially one which takes more than one Cryptoki function call to perform. The types of active operations are object searching; encryption; decryption; message-digesting; signature with appendix; signature with recovery; verification with appendix; and verification with recovery.

A given session can have 0, 1, or 2 operations active at a time. It can only have 2 operations active simultaneously if the token supports this; moreover, those two operations must be one of the four following pairs of operations: digesting and encryption; decryption and digesting; signing and encryption; decryption and verification.

If an application attempts to initialize an operation (make it active) in a session, but this cannot be accomplished because of some other active operation(s), the application receives the error value CKR\_OPERATION\_ACTIVE. This error value can also be received if a session has an active operation and the application attempts to use that session to perform any of various operations which do not become "active", but which require cryptographic processing, such as using the token's random number generator, or generating/wrapping/unwrapping/deriving a key.

Different threads of an application should never share sessions, unless they are extremely careful not to make function calls at the same time. This is true even if the Cryptoki library was initialized with locking enabled for thread-safety.

#### 12.2. Objects, attributes, and templates

In Cryptoki, every object (with the possible exception of RSA private keys) always possesses all possible attributes specified by Cryptoki for an object of its type. This means, for example, that a Diffie-Hellman private key object always possesses a **CKA\_VALUE\_BITS** attribute, even if that attribute wasn t specified when the key was generated (in such a case, the proper value for the attribute is computed during the key generation process).

In general, a Cryptoki function which requires a template for an object needs the template to specify—either explicitly or implicitly—any attributes that are not specified elsewhere. If a template specifies a particular attribute more than once, the function can return CKR\_TEMPLATE\_INVALID or it can choose a particular value of the attribute from among those specified and use that value. In any event, object attributes are always single-valued.

CHAPDWD Page 243

### 12.3. Signing with recovery

Signing with recovery is a general alternative to ordinary digital signatures ("signing with appendix") which is supported by certain mechanisms. Recall that for ordinary digital signatures, a signature of a message is computed as some function of the message and the signer's private key; this signature can then be used (together with the message and the signer's public key) as input to the verification process, which yields a simple "signature valid/signature invalid" decision.

Signing with recovery also creates a signature from a message and the signer's private key. However, to verify this signature, no message is required as input. Only the signature and the signer's public key are input to the verification process, and the verification process outputs either "signature invalid" or —if the signature is valid—the original message.

Consider a simple example with the  $CKM_RSA_X_509$  mechanism. Here, a message is a byte string which we will consider to be a number modulo n (the signer's RSA modulus). When this mechanism is used for ordinary digital signatures (signatures with appendix), a signature is computed by raising the message to the signer's private exponent modulo n. To verify this signature, a verifier raises the signature to the signer's public exponent modulo n, and accepts the signature as valid if and only if the result matches the original message.

If  $CKM_RSA_X_509$  is used to create signatures with recovery, the signatures are produced in exactly the same fashion. For this particular mechanism, *any* number modulo n is a valid signature. To recover the message from a signature, the signature is raised to the signer's public exponent modulo n.

APPENDIX A Page 245

## **Appendix A: Token Profiles**

This appendix describes "profiles," *i.e.*, sets of mechanisms, which a token should support for various common types of application. It is expected that these sets would be standardized as parts of the various applications, for instance within a list of requirements on the module that provides cryptographic services to the application (which may be a Cryptoki token in some cases). Thus, these profiles are intended for reference only at this point, and are not part of this standard.

The following table summarizes the mechanisms relevant to two common types of application:

Table A-1, Mechanisms and profiles

	Application		
Mechanism	Government Authentication-only	Cellular Digital Packet Data	
CKM_DSA_KEY_PAIR_GEN	✓		
CKM_DSA	✓		
CKM_DH_PKCS_KEY_PAIR_GEN		✓	
CKM_DH_PKCS_DERIVE		✓	
CKM_RC4_KEY_GEN		✓	
CKM_RC4		✓	
CKM_SHA_1	✓		

## A.1 Government authentication-only

The U.S. government has standardized on the Digital Signature Algorithm as defined in FIPS PUB 186 for signatures and the Secure Hash Algorithm as defined in FIPS PUB 180-1 for message digesting. The relevant mechanisms include the following:

DSA key generation (512-1024 bits)

DSA (512-1024 bits)

SHA-1

Note that this version of Cryptoki does not have a mechanism for generating DSA parameters.

### A.2 Cellular Digital Packet Data

Cellular Digital Packet Data (CDPD) is a set of protocols for wireless communication. The basic set of mechanisms to support CDPD applications includes the following:

Diffie-Hellman key generation (256-1024 bits)

Diffie-Hellman key derivation (256-1024 bits)

RC4 key generation (40-128 bits)

RC4 (40-128 bits)

(The initial CDPD security specification limits the size of the Diffie-Hellman key to 256 bits, but it has been recommended that the size be increased to at least 512 bits.)

Note that this version of Cryptoki does not have a mechanism for generating Diffie-Hellman parameters.

APPENDIX B Page 247

# Appendix B: Comparison of Cryptoki and Other APIs

This appendix compares Cryptoki with the following cryptographic APIs:

• ANSI N13-94 - Guideline X9.TG-12-199X, Using Tessera in Financial Systems: An Application Programming Interface, April 29, 1994

• X/Open GCS-API - Generic Cryptographic Service API, Draft 2, February 14, 1995

### **B.1 FORTEZZA CIPG, Rev. 1.52**

This document defines an API to the FORTEZZA PCMCIA Crypto Card. It is at a level similar to Cryptoki. The following table lists the FORTEZZA CIPG functions, together with the equivalent Cryptoki functions:

Table B-1, FORTEZZA CIPG vs. Cryptoki

FORTEZZA CIPG	Equivalent Cryptoki
CI_ChangePIN	C_InitPIN, C_SetPIN
CI_CheckPIN	C_Login
CI_Close	C_CloseSession
CI_Decrypt	C_DecryptInit, C_Decrypt, C_DecryptUpdate, C_DecryptFinal
CI_DeleteCertificate	C_DestroyObject
CI_DeleteKey	C_DestroyObject
CI_Encrypt	C_EncryptInit, C_Encrypt, C_EncryptUpdate, C_EncryptFinal
CI_ExtractX	C_WrapKey
CI_GenerateIV	C_GenerateRandom
CI_GenerateMEK	C_GenerateKey
CI_GenerateRa	C_GenerateRandom
CI_GenerateRandom	C_GenerateRandom
CI_GenerateTEK	C_GenerateKey
CI_GenerateX	C_GenerateKeyPair
CI_GetCertificate	C_FindObjects
CI_Configuration	C_GetTokenInfo
CI_GetHash	C_DigestInit, C_Digest, C_DigestUpdate, and C_DigestFinal
CI_GetIV	No equivalent
CI_GetPersonalityList	C_FindObjects
CI_GetState	C_GetSessionInfo
CI_GetStatus	C_GetTokenInfo
CI_GetTime	C_GetTokenInfo
CI_Hash	C_DigestInit, C_Digest, C_DigestUpdate, and C_DigestFinal
CI_Initialize	C_Initialize

FORTEZZA CIPG	Equivalent Cryptoki
CI_InitializeHash	C_DigestInit
CI_InstallX	C_UnwrapKey
CI_LoadCertificate	C_CreateObject
CI_LoadDSAParameters	C_CreateObject
CI_LoadInitValues	C_SeedRandom
CI_LoadIV	C_EncryptInit, C_DecryptInit
CI_LoadK	C_SignInit
CI_LoadPublicKeyParameters	C_CreateObject
CI_LoadPIN	C_SetPIN
CI_LoadX	C_CreateObject
CI_Lock	Implicit in session management
CI_Open	C_OpenSession
CI_RelayX	C_WrapKey
CI_Reset	C_CloseAllSessions
CI_Restore	Implicit in session management
CI_Save	Implicit in session management
CI_Select	C_OpenSession
CI_SetConfiguration	No equivalent
CI_SetKey	C_EncryptInit, C_DecryptInit
CI_SetMode	C_EncryptInit, C_DecryptInit
CI_SetPersonality	C_CreateObject
CI_SetTime	No equivalent
CI_Sign	C_SignInit, C_Sign
CI_Terminate	C_CloseAllSessions
CI_Timestamp	C_SignInit, C_Sign
CI_Unlock	Implicit in session management
CI_UnwrapKey	C_UnwrapKey
CI_VerifySignature	C_VerifyInit, C_Verify
CI_VerifyTimestamp	C_VerifyInit, C_Verify
CI_WrapKey	C_WrapKey
CI_Zeroize	C_InitToken

#### **B.2 GCS-API**

This proposed standard defines an API to high-level security services such as authentication of identities and data-origin, non-repudiation, and separation and protection. It is at a higher level than Cryptoki. The following table lists the GCS-API functions with the Cryptoki functions used to implement the functions. Note that full support of GCS-API is left for future versions of Cryptoki.

APPENDIX B Page 249

# Table B-2, GCS-API vs. Cryptoki

GCS-API	Cryptoki implementation
retrieve_CC	
release_CC	
generate_hash	C_DigestInit, C_Digest
generate_random_number	C_GenerateRandom
generate_checkvalue	C_SignInit, C_Sign, C_SignUpdate, C_SignFinal
verify_checkvalue	C_VerifyInit, C_Verify, C_VerifyUpdate, C_VerifyFinal
data_encipher	C_EncryptInit, C_Encrypt, C_EncryptUpdate, C_EncryptFinal
data_decipher	C_DecryptInit, C_Decrypt, C_DecryptUpdate, C_DecryptFinal
create_CC	
derive_key	C_DeriveKey
generate_key	C_GenerateKey
store_CC	
delete_CC	
replicate_CC	
export_key	C_WrapKey
import_key	C_UnwrapKey
archive_CC	C_WrapKey
restore_CC	C_UnwrapKey
set_key_state	
generate_key_pattern	
verify_key_pattern	
derive_clear_key	C_DeriveKey
generate_clear_key	C_GenerateKey
load_key_parts	
clear_key_encipher	C_WrapKey
clear_key_decipher	C_UnwrapKey
change_key_context	
load_initial_key	
generate_initial_key	
set_current_master_key	
protect_under_new_master_key	
protect_under_current_master_key	
initialise_random_number_generator	C_SeedRandom
install_algorithm	
de_install_algorithm	
disable_algorithm	
enable_algorithm	
set_defaults	

DV/CS #11.	CRYPTOCR A PHIC	TOVEN INTED	EACE STANDA	DD V 2 01 D	DAET